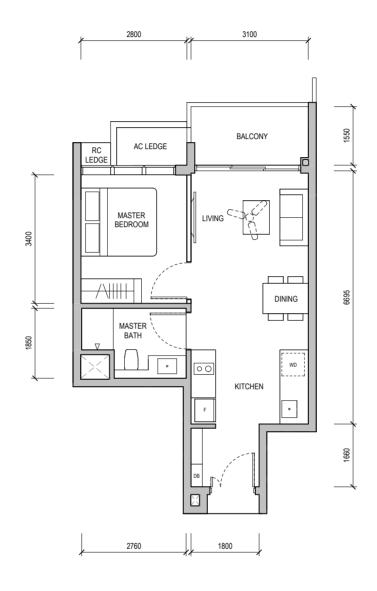
TYPE A1

50 sqm / 538 sqft

Block 32

#02-06, #05-06 & #06-06





WALL NOT ALLOWED TO BE HACKED OR ALTERED (INCLUDING BY WAY OF DRILLING) WALL THICKNESS IS 100MM-200MM (EXCLUDING FINISHES)



SERVICES VOID SPACE (EXCLUDED FROM STRATA AREA)

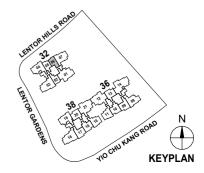
REINFORCED CONCRETE LEDGE (EXCLUDED FROM STRATA AREA)

DB DISTRIBUTION BOARD

WD WASHER CUM DRYER

W&D WASHER AND DRYER F FRIDGE

WC WATER CLOSET

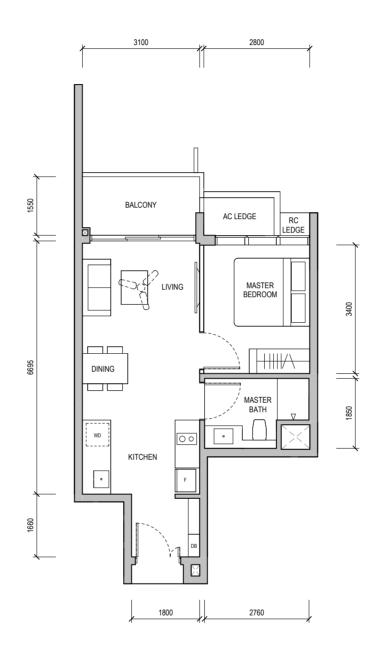


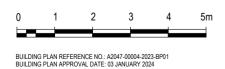
TYPE A1

50 sqm / 538 sqft

Block 32

#02-05, #03-05, #06-05 & #07-05

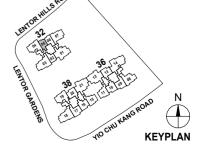




WALL NOT ALLOWED TO BE HACKED OR ALTERED (INCLUDING BY WAY OF DRILLING) WALL THICKNESS IS 100MM-200MM (EXCLUDING FINISHES)

SERVICES VOID SPACE (EXCLUDED FROM STRATA AREA) REINFORCED CONCRETE LEDGE (EXCLUDED FROM STRATA AREA) RC LEDGE

DB DISTRIBUTION BOARD WD WASHER CUM DRYER W&D WASHER AND DRYER F FRIDGE WC WATER CLOSET

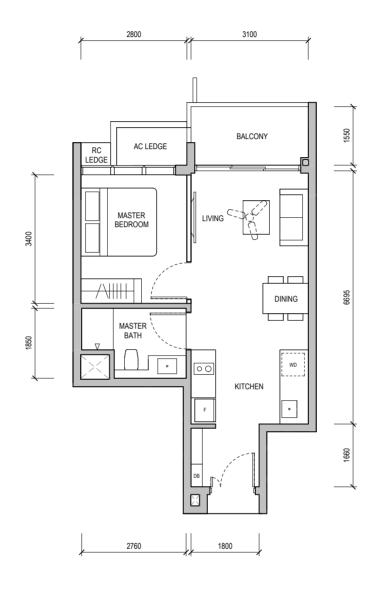


TYPE A1

50 sqm / 538 sqft

Block 32

#03-06, #04-06 & #07-06





WALL NOT ALLOWED TO BE HACKED OR ALTERED (INCLUDING BY WAY OF DRILLING) WALL THICKNESS IS 100MM-200MM (EXCLUDING FINISHES)

RC LEDGE

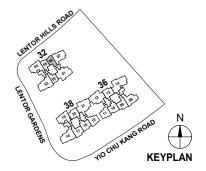
SERVICES VOID SPACE (EXCLUDED FROM STRATA AREA) REINFORCED CONCRETE LEDGE (EXCLUDED FROM STRATA AREA)

DB DISTRIBUTION BOARD

WD WASHER CUM DRYER

W&D WASHER AND DRYER F FRIDGE

WC WATER CLOSET

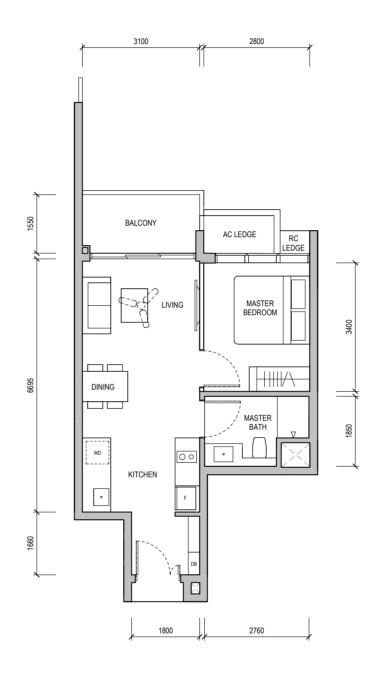


AREA INCLUDES AIR-CON (AC) LEDGE, BALCONY AND PRIVATE ENCLOSED SPACE (PES) WHERE APPLICABLE: PLEASE REFER TO THE KEYPLAN FOR ORIENTATION. ALL PLANS ARE SUBJECT TO CHANGE AS MAY BE REQUIRED OR APPROVED BY THE RELEVANT AUTHORITIES. FLOOR PLAN MEASUREMENTS ARE APPROXIMATE AND ARE SUBJECT TO FINAL SURVEY. CEILING FAN IS PROVIDED BY DEFAULT UNLESS OPTED OUT BY PURCHASER. THE BALCONY AND PES SHALL NOT BE ENCLOSED UNLESS WITH THE APPROVED BALCONY SCREEN.

TYPE A1

50 sqm / 538 sqft

Block 32 #04-05 & #05-05



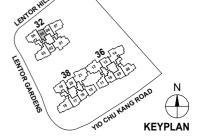


WALL NOT ALLOWED TO BE HACKED OR ALTERED (INCLUDING BY WAY OF DRILLING)
WALL THICKNESS IS 100MM-200MM (EXCLUDING FINISHES)

SERVICES VOID SPACE (EXCLUDED FROM STRATA AREA)

REINFORCED CONCRETE LEDGE (EXCLUDED FROM STRATA AREA)


DB DISTRIBUTION BOARD WD WASHER CUM DRYER W&D WASHER AND DRYER F FRIDGE WC WATER CLOSET



TYPE A1 (PES) 50 sqm / 538 sqft

Block 32 #01-06

> 3100 Line of Building above 220 PES AC LEDGE MASTER BEDROOM LIVING 3400 6695 DINING MASTER 1850 WD KITCHEN ۰ 1660



WALL NOT ALLOWED TO BE HACKED OR ALTERED (INCLUDING BY WAY OF DRILLING)
WALL THICKNESS IS 100MM-200MM (EXCLUDING FINISHES)

REINFORCED CONCRETE LEDGE (EXCLUDED FROM STRATA AREA)

SERVICES VOID SPACE (EXCLUDED FROM STRATA AREA)

2760

1800

DB DISTRIBUTION BOARD WD WASHER CUM DRYER W&D WASHER AND DRYER F FRIDGE WC WATER CLOSET

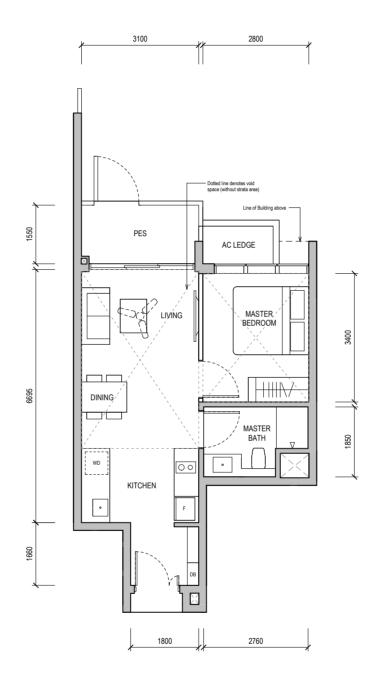
R GARDENS

ROAD N KEYPLAN

TYPE A1 (PES) 50 sqm / 538 sqft

Block 22

Block 32 #01-05



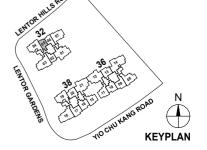


WALL NOT ALLOWED TO BE HACKED OR ALTERED (INCLUDING BY WAY OF DRILLING)
WALL THICKNESS IS 100MM-200MM (EXCLUDING FINISHES)

SERVICES VOID SPACE (EXCLUDED FROM STRATA AREA)

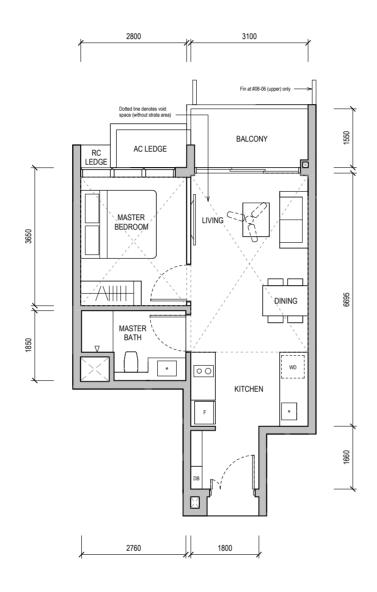
RC LEDGE REINFORCED CONCRETE LEDGE (EXCLUDED FROM STRATA AREA)

DB DISTRIBUTION BOARD WD WASHER CUM DRYER W&D WASHER AND DRYER F FRIDGE WC WATER CLOSET



TYPE A1 50 sqm / 538 sqft

Block 32 #08-06



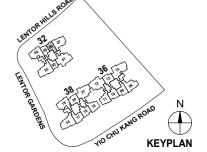


WALL NOT ALLOWED TO BE HACKED OR ALTERED (INCLUDING BY WAY OF DRILLING) WALL THICKNESS IS 100MM-200MM (EXCLUDING FINISHES)

REINFORCED CONCRETE LEDGE (EXCLUDED FROM STRATA AREA)

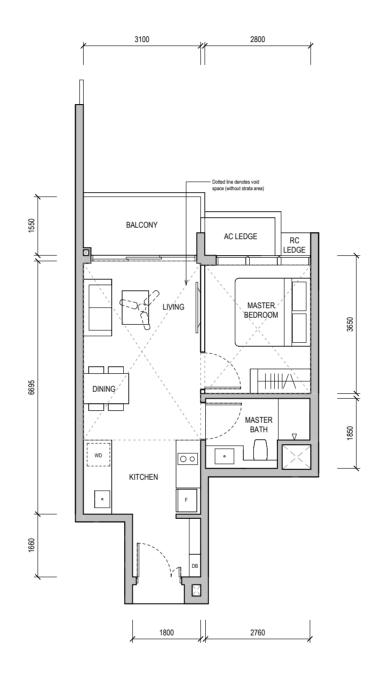
SERVICES VOID SPACE (EXCLUDED FROM STRATA AREA)


DB DISTRIBUTION BOARD WD WASHER CUM DRYER W&D WASHER AND DRYER F FRIDGE WC WATER CLOSET



TYPE A1 50 sqm / 538 sqft

Block 32 #08-05





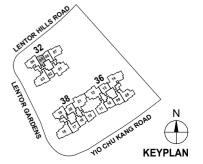
WALL NOT ALLOWED TO BE HACKED OR ALTERED (INCLUDING BY WAY OF DRILLING)
WALL THICKNESS IS 100MM-200MM (EXCLUDING FINISHES)

SERVICES VOID SPACE (EXCLUDED FROM STRATA AREA)

RC LEDGE REINFORCED CONCRETE LEDGE (EXCLUDED FROM STRATA AREA)

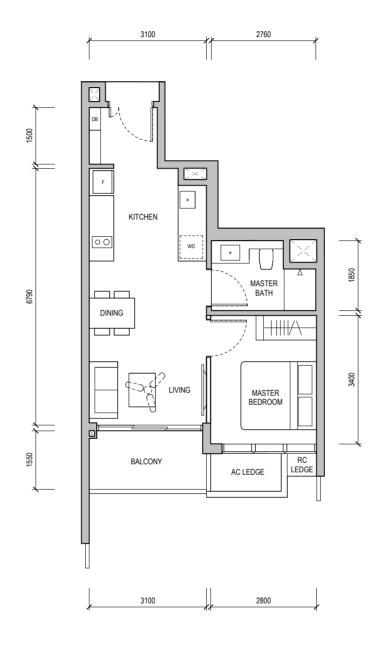
DB DISTRIBUTION BOARD WD WASHER CUM DRYER W&D WASHER AND DRYER F FRIDGE WC WATER CLOSET

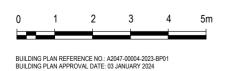
D DRYER F FRIDGE WC WATER CLOSET



TYPE A2 50 sqm / 538 sqft

Block 32 #02-02 & #06-02



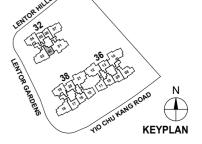


WALL NOT ALLOWED TO BE HACKED OR ALTERED (INCLUDING BY WAY OF DRILLING)
WALL THICKNESS IS 100MM-200MM (EXCLUDING FINISHES)

SERVICES VOID SPACE (EXCLUDED FROM STRATA AREA)

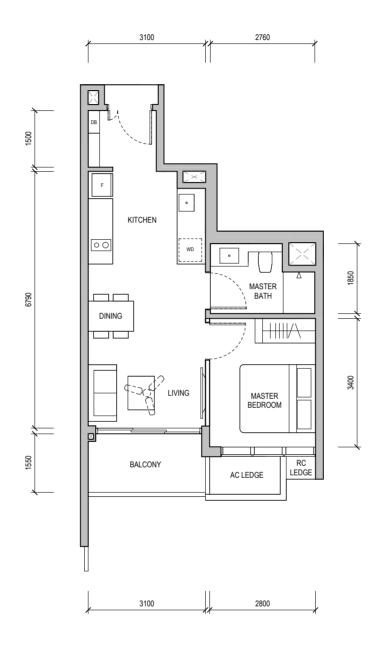
REINFORCED CONCRETE LEDGE (EXCLUDED FROM STRATA AREA)

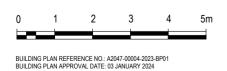
DB DISTRIBUTION BOARD WD WASHER CUM DRYER W&D WASHER AND DRYER F FRIDGE WC WATER CLOSET



TYPE A2 50 sqm / 538 sqft

Block 32 #03-02 & #07-02



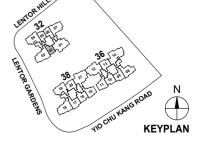


WALL NOT ALLOWED TO BE HACKED OR ALTERED (INCLUDING BY WAY OF DRILLING)
WALL THICKNESS IS 100MM-200MM (EXCLUDING FINISHES)

SERVICES VOID SPACE (EXCLUDED FROM STRATA AREA)

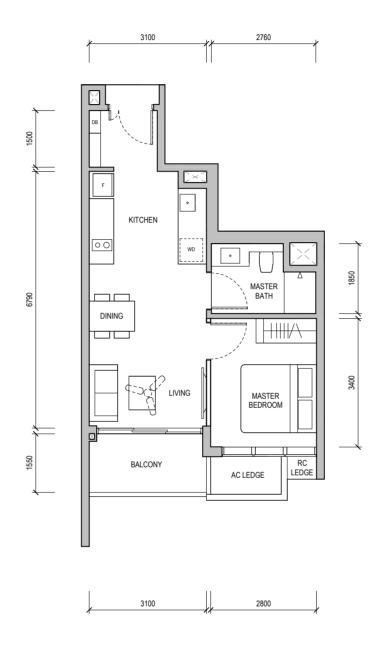
REINFORCED CONCRETE LEDGE (EXCLUDED FROM STRATA AREA)


DB DISTRIBUTION BOARD WD WASHER CUM DRYER W&D WASHER AND DRYER F FRIDGE WC WATER CLOSET



TYPE A2 50 sqm / 538 sqft

Block 32 #04-02



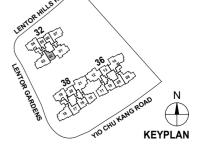


WALL NOT ALLOWED TO BE HACKED OR ALTERED (INCLUDING BY WAY OF DRILLING) WALL THICKNESS IS 100MM-200MM (EXCLUDING FINISHES)

SERVICES VOID SPACE (EXCLUDED FROM STRATA AREA)

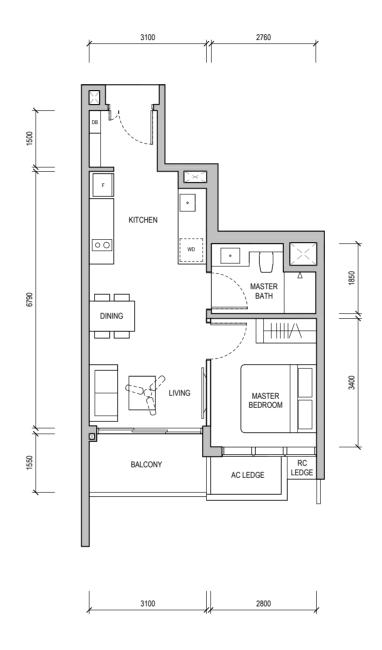
REINFORCED CONCRETE LEDGE (EXCLUDED FROM STRATA AREA)


DB DISTRIBUTION BOARD WD WASHER CUM DRYER W&D WASHER AND DRYER F FRIDGE WC WATER CLOSET



TYPE A2 50 sqm / 538 sqft

Block 32 #05-02





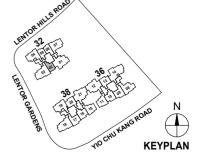
WALL NOT ALLOWED TO BE HACKED OR ALTERED (INCLUDING BY WAY OF DRILLING) WALL THICKNESS IS 100MM-200MM (EXCLUDING FINISHES)

REINFORCED CONCRETE LEDGE (EXCLUDED FROM STRATA AREA)

SERVICES VOID SPACE (EXCLUDED FROM STRATA AREA)

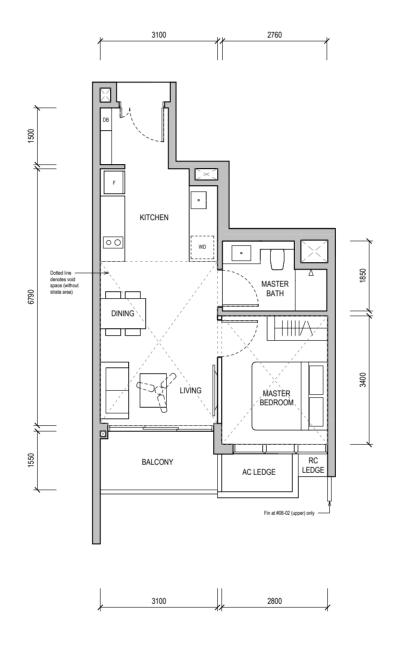
W&D WASHER AND DRYER F FRIDGE WC WATER CLOSET

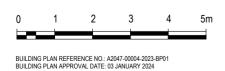
DB DISTRIBUTION BOARD WD WASHER CUM DRYER



TYPE A2 50 sqm / 538 sqft

Block 32 #08-02





WALL NOT ALLOWED TO BE HACKED OR ALTERED (INCLUDING BY WAY OF DRILLING) WALL THICKNESS IS 100MM-200MM (EXCLUDING FINISHES)

RC LEDGE

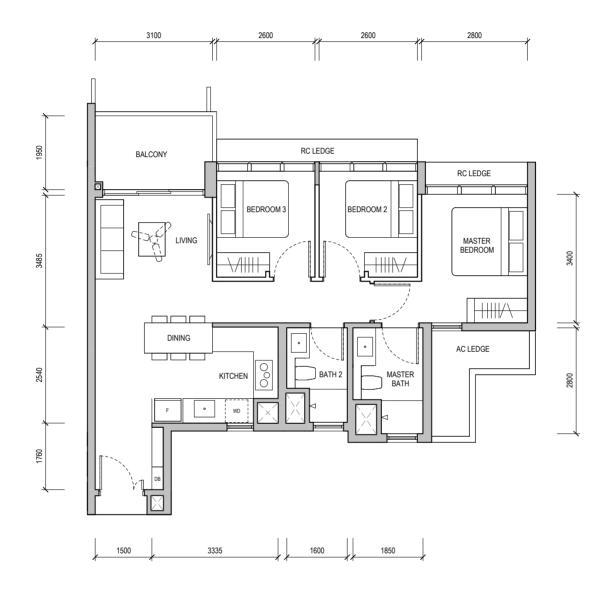
SERVICES VOID SPACE (EXCLUDED FROM STRATA AREA) REINFORCED CONCRETE LEDGE (EXCLUDED FROM STRATA AREA)

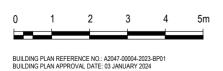
DB DISTRIBUTION BOARD WD WASHER CUM DRYER W&D WASHER AND DRYER F FRIDGE WC WATER CLOSET

KEYPLAN

TYPE C1 85 sqm / 915 sqft

Block 32 #02-07 & #06-07



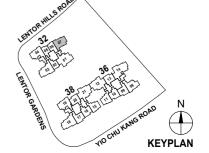


WALL NOT ALLOWED TO BE HACKED OR ALTERED (INCLUDING BY WAY OF DRILLING)
WALL THICKNESS IS 100MM-200MM (EXCLUDING FINISHES)

SERVICES VOID SPACE (EXCLUDED FROM STRATA AREA)

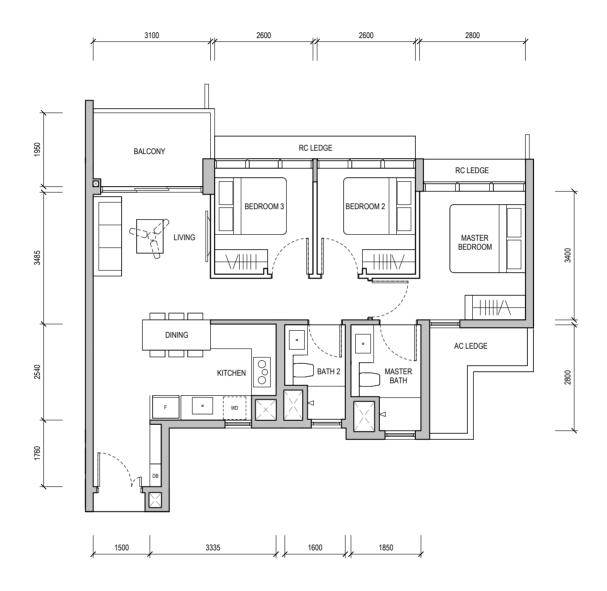
REINFORCED CONCRETE LEDGE (EXCLUDED FROM STRATA AREA)

DB DISTRIBUTION BOARD WD WASHER CUM DRYER W&D WASHER AND DRYER F FRIDGE WC WATER CLOSET



TYPE C1 85 sqm / 915 sqft

Block 32 #03-07 & #07-07





WALL NOT ALLOWED TO BE HACKED OR ALTERED (INCLUDING BY WAY OF DRILLING) WALL THICKNESS IS 100MM-200MM (EXCLUDING FINISHES)



SERVICES VOID SPACE (EXCLUDED FROM STRATA AREA)

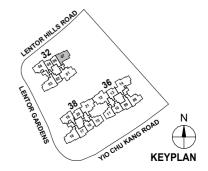
REINFORCED CONCRETE LEDGE (EXCLUDED FROM STRATA AREA)

DB DISTRIBUTION BOARD

WD WASHER CUM DRYER

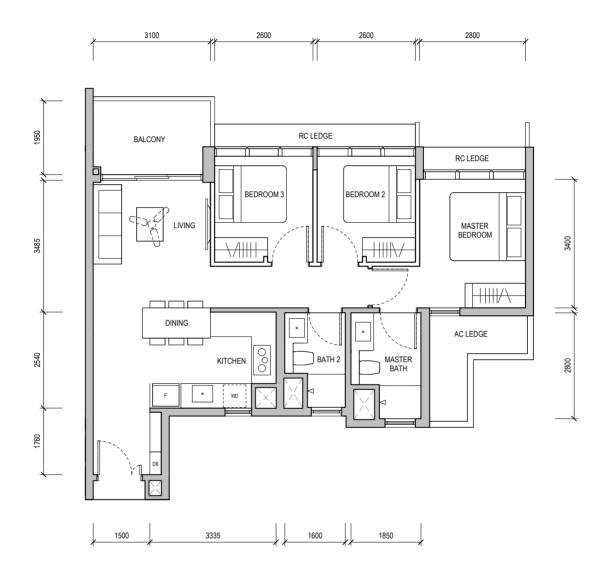
W&D WASHER AND DRYER F FRIDGE

WC WATER CLOSET



TYPE C1 85 sqm / 915 sqft

Block 32 #04-07



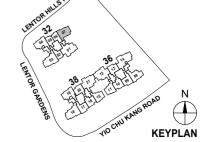


WALL NOT ALLOWED TO BE HACKED OR ALTERED (INCLUDING BY WAY OF DRILLING) WALL THICKNESS IS 100MM-200MM (EXCLUDING FINISHES)

SERVICES VOID SPACE (EXCLUDED FROM STRATA AREA)

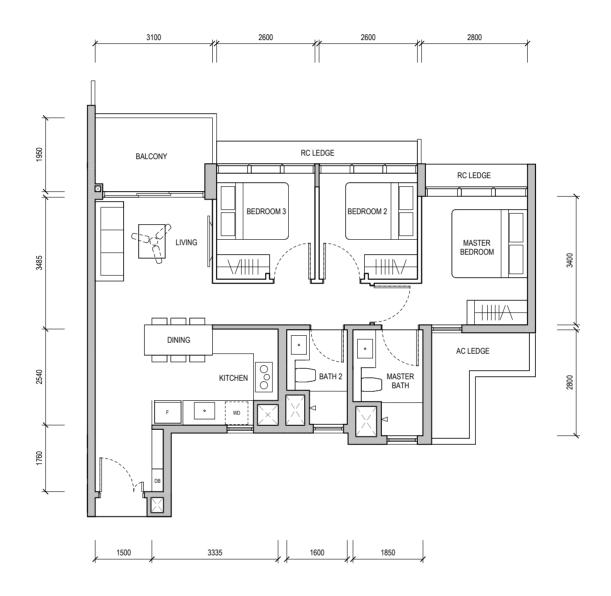
REINFORCED CONCRETE LEDGE (EXCLUDED FROM STRATA AREA)

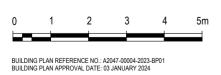
DB DISTRIBUTION BOARD WD WASHER CUM DRYER W&D WASHER AND DRYER F FRIDGE WC WATER CLOSET



TYPE C1 85 sqm / 915 sqft

Block 32 #05-07





WALL NOT ALLOWED TO BE HACKED OR ALTERED (INCLUDING BY WAY OF DRILLING)
WALL THICKNESS IS 100MM-200MM (EXCLUDING FINISHES)

SERVICES VOID SPACE (EXCLUDED FROM STRATA AREA)

WC WATER CLOSET

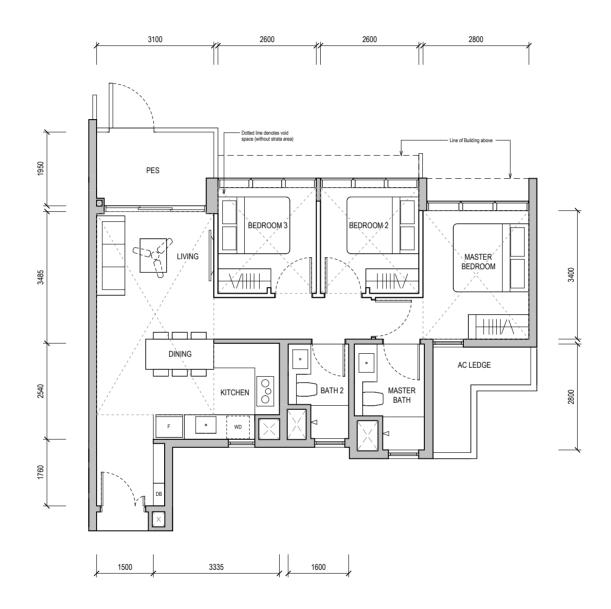
REINFORCED CONCRETE LEDGE (EXCLUDED FROM STRATA AREA)

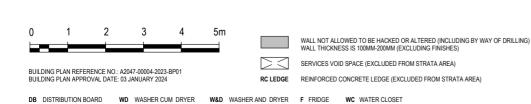
DB DISTRIBUTION BOARD WD WASHER CUM DRYER W&D WASHER AND DRYER F FRIDGE



TYPE C1 (PES) 85 sqm / 915 sqft

Block 32 #01-07



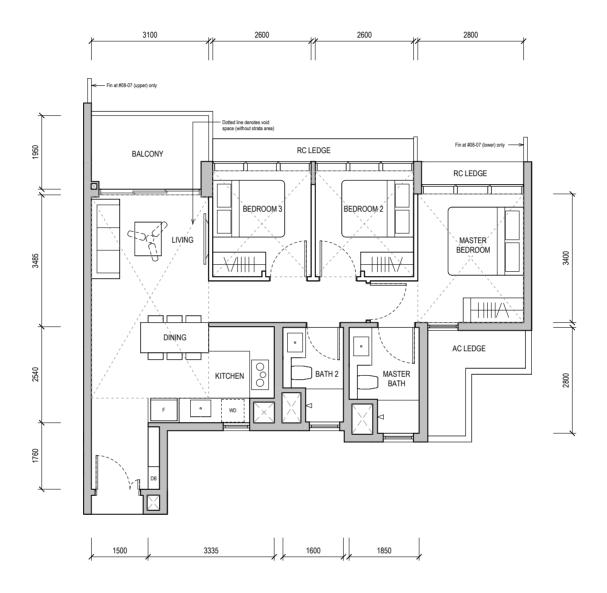


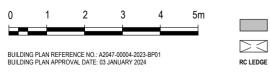
KEYPLAN

AREA INCLUDES AIR-CON (AC) LEDGE, BALCONY AND PRIVATE ENCLOSED SPACE (PES) WHERE APPLICABLE: PLEASE REFER TO THE KEYPLAN FOR ORIENTATION. ALL PLANS ARE SUBJECT TO CHANGE AS MAY BE REQUIRED OR APPROVED BY THE RELEVANT AUTHORITIES. FLOOR PLAN MEASUREMENTS ARE APPROXIMATE AND ARE SUBJECT TO FINAL SURVEY. CEILING FAN IS PROVIDED BY DEFAULT UNLESS OPTED OUT BY PURCHASER. THE BALCONY AND PES SHALL NOT BE ENCLOSED UNLESS WITH THE APPROVED BALCONY SCREEN.

TYPE C1 85 sqm / 915 sqft

Block 32 #08-07



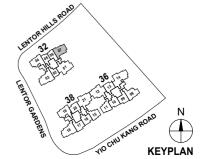


WALL NOT ALLOWED TO BE HACKED OR ALTERED (INCLUDING BY WAY OF DRILLING)
WALL THICKNESS IS 100MM-200MM (EXCLUDING FINISHES)

SERVICES VOID SPACE (EXCLUDED FROM STRATA AREA)

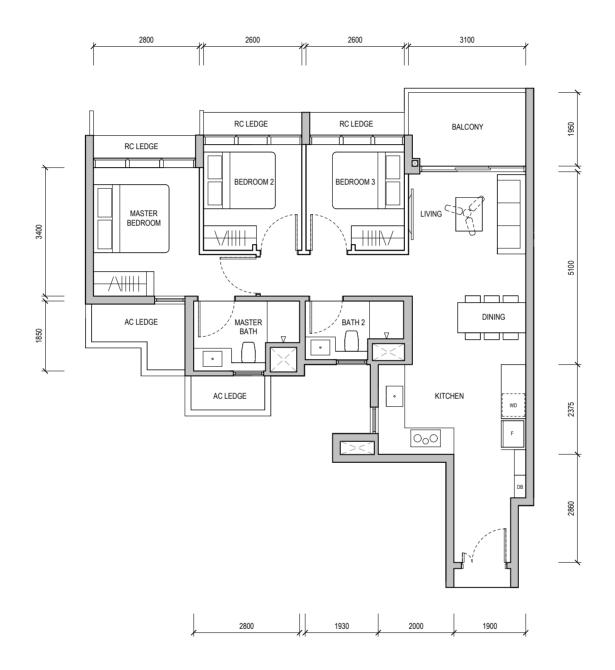
REINFORCED CONCRETE LEDGE (EXCLUDED FROM STRATA AREA)

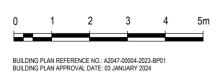
DB DISTRIBUTION BOARD WD WASHER CUM DRYER W&D WASHER AND DRYER F FRIDGE WC WATER CLOSET



TYPE C4 89 sqm / 958 sqft

Block 32 #02-04 & #06-04



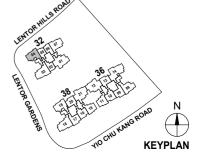


WALL NOT ALLOWED TO BE HACKED OR ALTERED (INCLUDING BY WAY OF DRILLING)
WALL THICKNESS IS 100MM-200MM (EXCLUDING FINISHES)

SERVICES VOID SPACE (EXCLUDED FROM STRATA AREA)

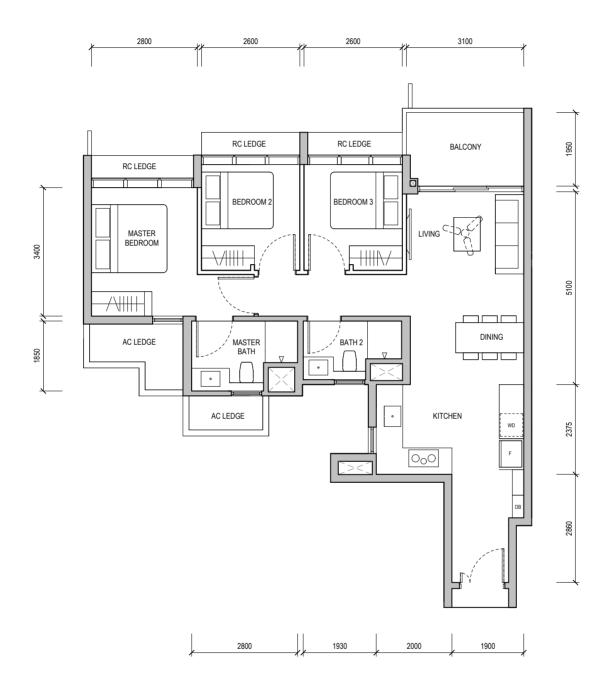
REINFORCED CONCRETE LEDGE (EXCLUDED FROM STRATA AREA)

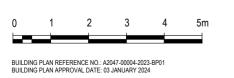
DB DISTRIBUTION BOARD WD WASHER CUM DRYER W&D WASHER AND DRYER F FRIDGE WC WATER CLOSET



TYPE C4 89 sqm / 958 sqft

Block 32 #03-04 & #07-04



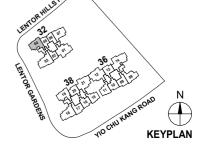


WALL NOT ALLOWED TO BE HACKED OR ALTERED (INCLUDING BY WAY OF DRILLING) WALL THICKNESS IS 100MM-200MM (EXCLUDING FINISHES)

REINFORCED CONCRETE LEDGE (EXCLUDED FROM STRATA AREA)

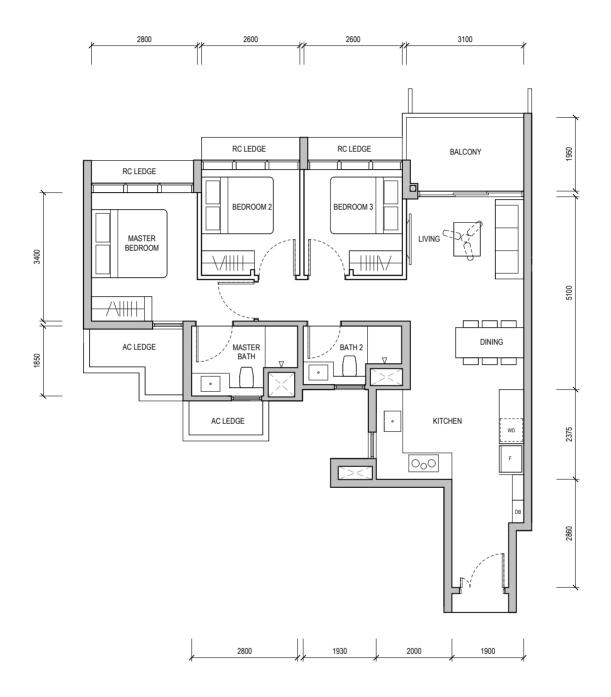
SERVICES VOID SPACE (EXCLUDED FROM STRATA AREA)

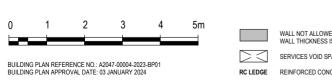
DB DISTRIBUTION BOARD WD WASHER CUM DRYER W&D WASHER AND DRYER F FRIDGE WC WATER CLOSET



TYPE C4 89 sqm / 958 sqft

Block 32 #04-04



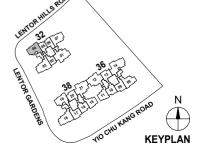


WALL NOT ALLOWED TO BE HACKED OR ALTERED (INCLUDING BY WAY OF DRILLING) WALL THICKNESS IS 100MM-200MM (EXCLUDING FINISHES)

SERVICES VOID SPACE (EXCLUDED FROM STRATA AREA)

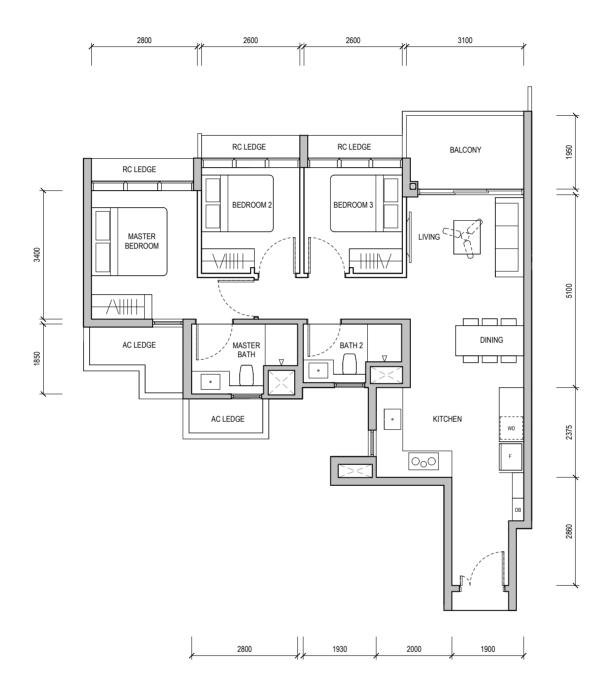
REINFORCED CONCRETE LEDGE (EXCLUDED FROM STRATA AREA)

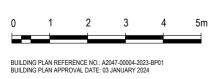
DB DISTRIBUTION BOARD WD WASHER CUM DRYER W&D WASHER AND DRYER F FRIDGE WC WATER CLOSET



TYPE C4 89 sqm / 958 sqft

Block 32 #05-04



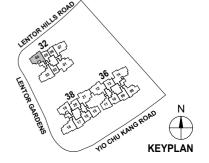


WALL NOT ALLOWED TO BE HACKED OR ALTERED (INCLUDING BY WAY OF DRILLING) WALL THICKNESS IS 100MM-200MM (EXCLUDING FINISHES)

SERVICES VOID SPACE (EXCLUDED FROM STRATA AREA)

RC LEDGE REINFORCED CONCRETE LEDGE (EXCLUDED FROM STRATA AREA)

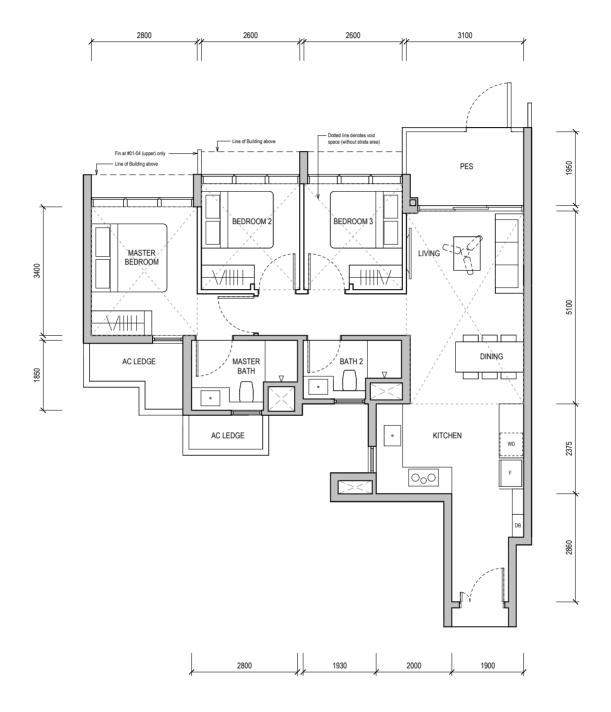
DB DISTRIBUTION BOARD WD WASHER CUM DRYER W&D WASHER AND DRYER F FRIDGE WC WATER CLOSET



TYPE C4 (PES)

89 sqm / 958 sqft

Block 32 #01-04





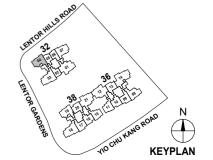
WALL NOT ALLOWED TO BE HACKED OR ALTERED (INCLUDING BY WAY OF DRILLING)
WALL THICKNESS IS 100MM-200MM (EXCLUDING FINISHES)

REINFORCED CONCRETE LEDGE (EXCLUDED FROM STRATA AREA)

SERVICES VOID SPACE (EXCLUDED FROM STRATA AREA)

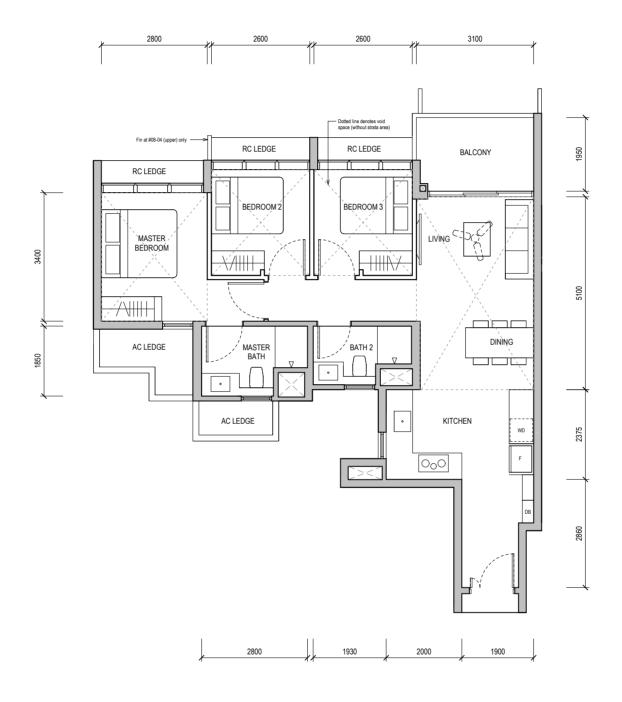
......

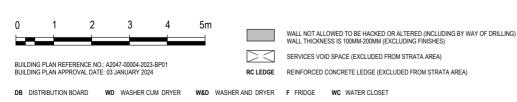
DB DISTRIBUTION BOARD WD WASHER CUM DRYER W&D WASHER AND DRYER F FRIDGE WC WATER CLOSET

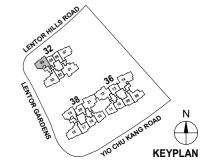


TYPE C4 89 sqm / 958 sqft

Block 32 #08-04

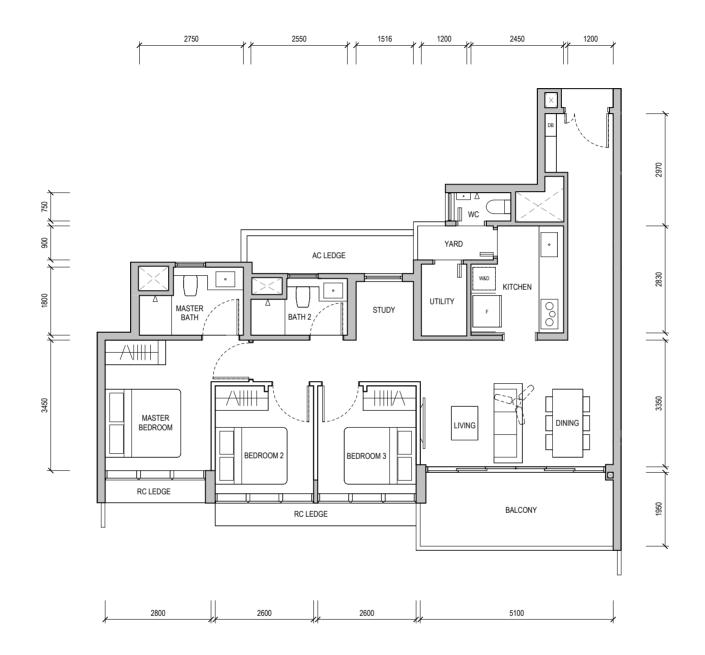


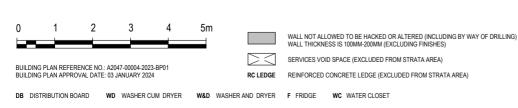


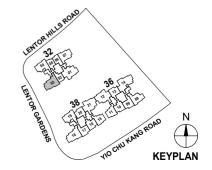


TYPE C6P 104 sqm / 1,119 sqft

Block 32 #02-03 & #06-03

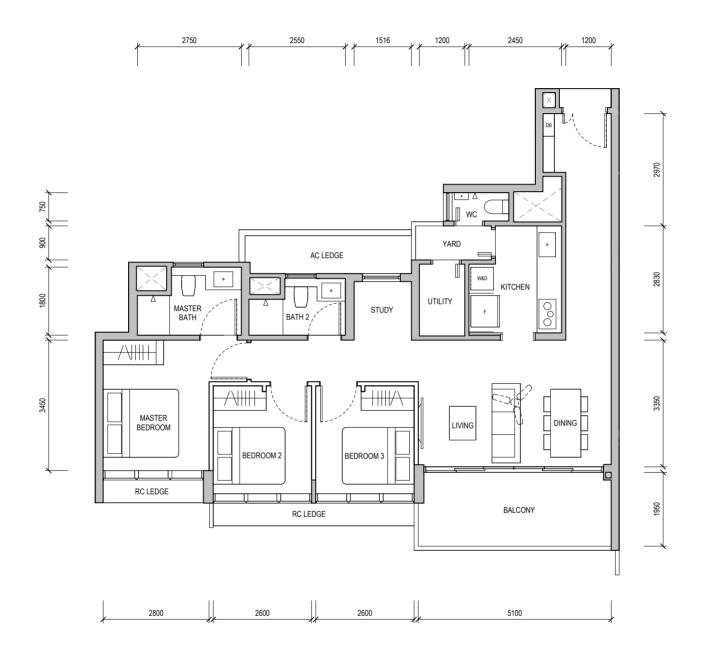


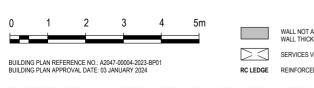




TYPE C6P 104 sqm / 1,119 sqft

Block 32 #03-03 & #07-03



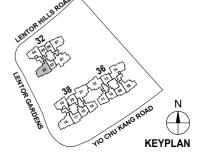


WALL NOT ALLOWED TO BE HACKED OR ALTERED (INCLUDING BY WAY OF DRILLING) WALL THICKNESS IS 100MM-200MM (EXCLUDING FINISHES)

SERVICES VOID SPACE (EXCLUDED FROM STRATA AREA)

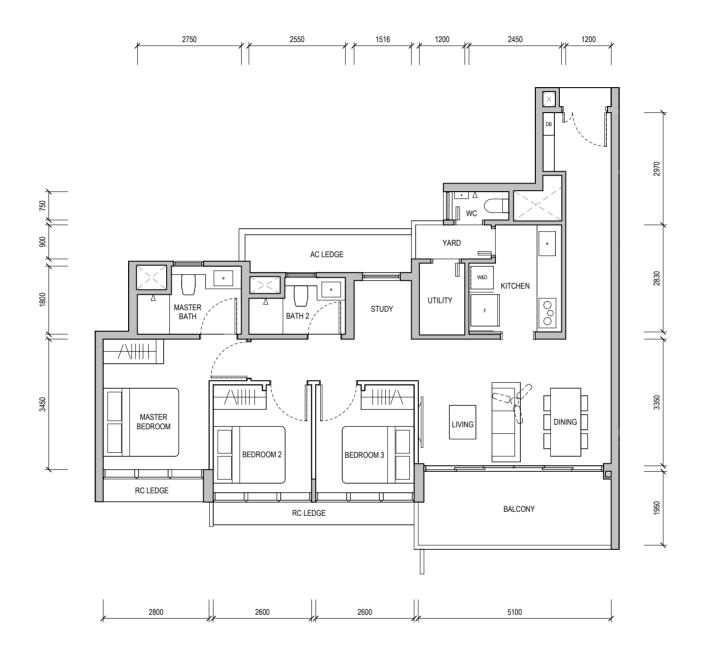
REINFORCED CONCRETE LEDGE (EXCLUDED FROM STRATA AREA)

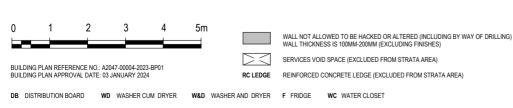
DB DISTRIBUTION BOARD WD WASHER CUM DRYER W&D WASHER AND DRYER F FRIDGE WC WATER CLOSET

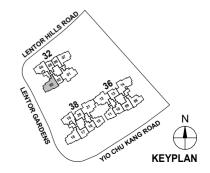


TYPE C6P 104 sqm / 1,119 sqft

Block 32 #04-03

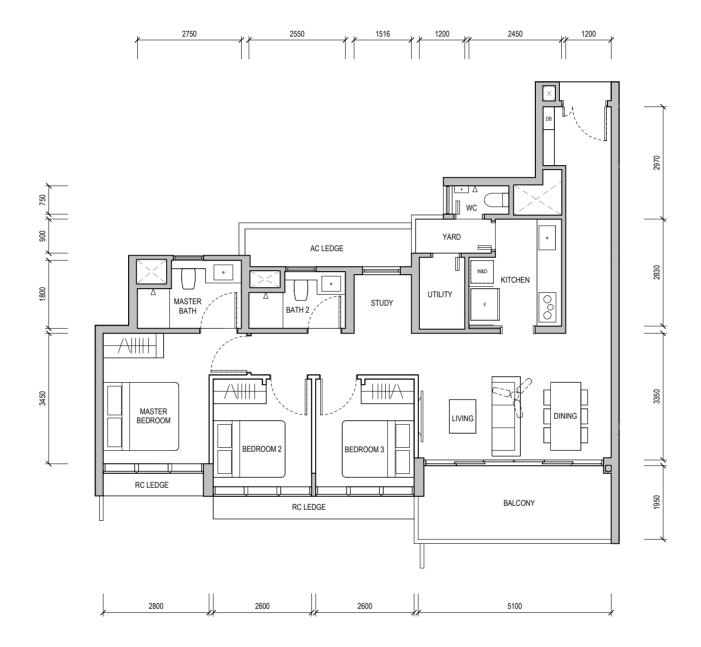


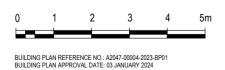




TYPE C6P 104 sqm / 1,119 sqft

Block 32 #05-03



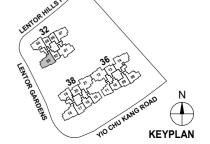


WALL NOT ALLOWED TO BE HACKED OR ALTERED (INCLUDING BY WAY OF DRILLING) WALL THICKNESS IS 100MM-200MM (EXCLUDING FINISHES)

SERVICES VOID SPACE (EXCLUDED FROM STRATA AREA)

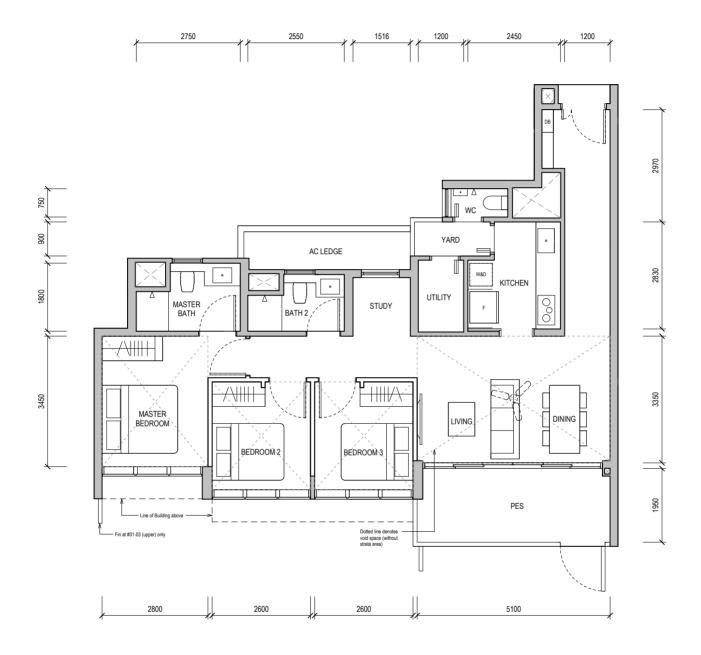
REINFORCED CONCRETE LEDGE (EXCLUDED FROM STRATA AREA)

DB DISTRIBUTION BOARD WD WASHER CUM DRYER W&D WASHER AND DRYER F FRIDGE WC WATER CLOSET



TYPE C6P (PES) 104 sqm / 1,119 sqft

Block 32 #01-03



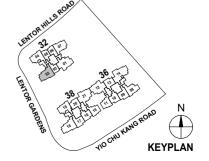


WALL NOT ALLOWED TO BE HACKED OR ALTERED (INCLUDING BY WAY OF DRILLING)
WALL THICKNESS IS 100MM-200MM (EXCLUDING FINISHES)

SERVICES VOID SPACE (EXCLUDED FROM STRATA AREA)

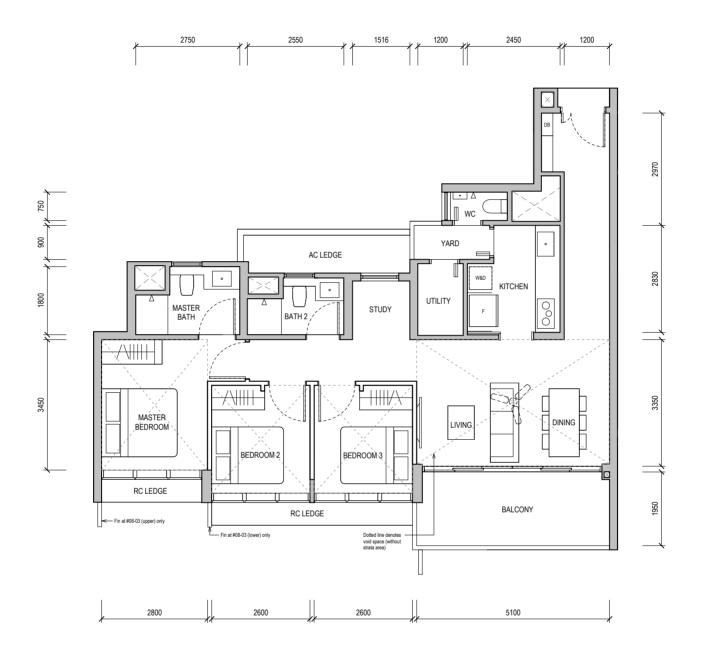
REINFORCED CONCRETE LEDGE (EXCLUDED FROM STRATA AREA)

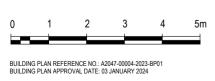
DB DISTRIBUTION BOARD WD WASHER CUM DRYER W&D WASHER AND DRYER F FRIDGE WC WATER CLOSET



TYPE C6P 104 sqm / 1,119 sqft

Block 32 #08-03



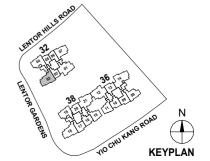


WALL NOT ALLOWED TO BE HACKED OR ALTERED (INCLUDING BY WAY OF DRILLING)
WALL THICKNESS IS 100MM-200MM (EXCLUDING FINISHES)

SERVICES VOID SPACE (EXCLUDED FROM STRATA AREA)

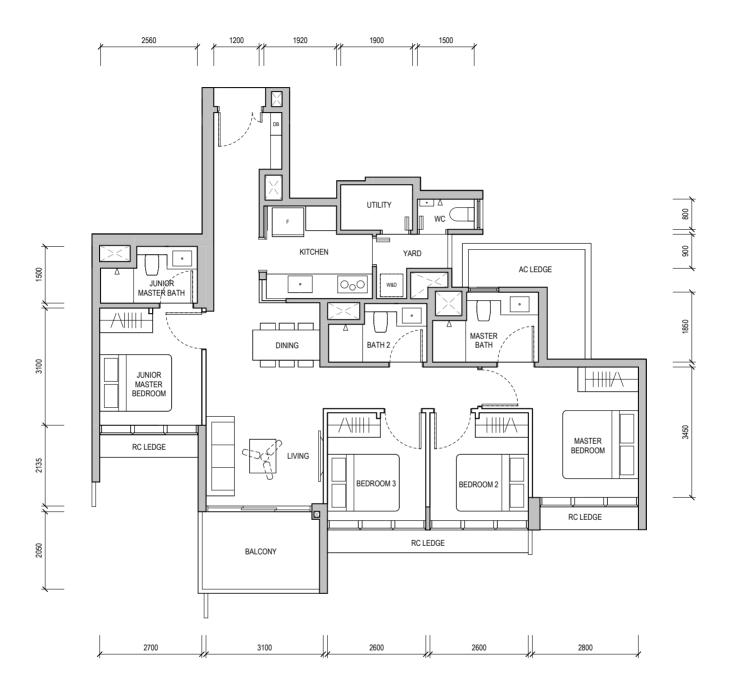
REINFORCED CONCRETE LEDGE (EXCLUDED FROM STRATA AREA)

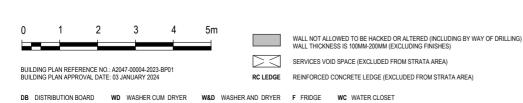
DB DISTRIBUTION BOARD WD WASHER CUM DRYER W&D WASHER AND DRYER F FRIDGE WC WATER CLOSET

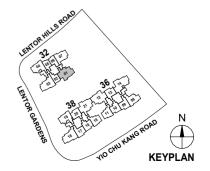


TYPE D2 112 sqm / 1,206 sqft

Block 32 #02-01 & #06-01



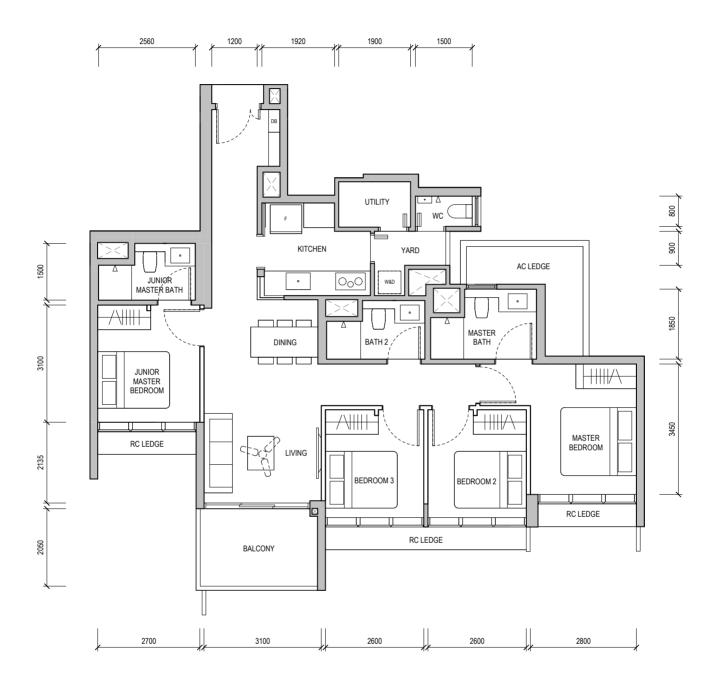


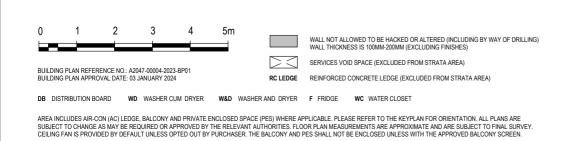


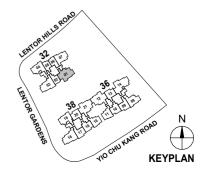
AREA INCLUDES AIR-CON (AC) LEDGE, BALCONY AND PRIVATE ENCLOSED SPACE (PES) WHERE APPLICABLE: PLEASE REFER TO THE KEYPLAN FOR ORIENTATION. ALL PLANS ARE SUBJECT TO CHANGE AS MAY BE REQUIRED OR APPROVED BY THE RELEVANT AUTHORITIES. FLOOR PLAN MEASUREMENTS ARE APPROXIMATE AND ARE SUBJECT TO FINAL SURVEY. CEILING FAN IS PROVIDED BY DEFAULT UNLESS OPTED OUT BY PURCHASER. THE BALCONY AND PES SHALL NOT BE ENCLOSED UNLESS WITH THE APPROVED BALCONY SCREEN.

TYPE D2 112 sqm / 1,206 sqft

Block 32 #03-01 & #07-01

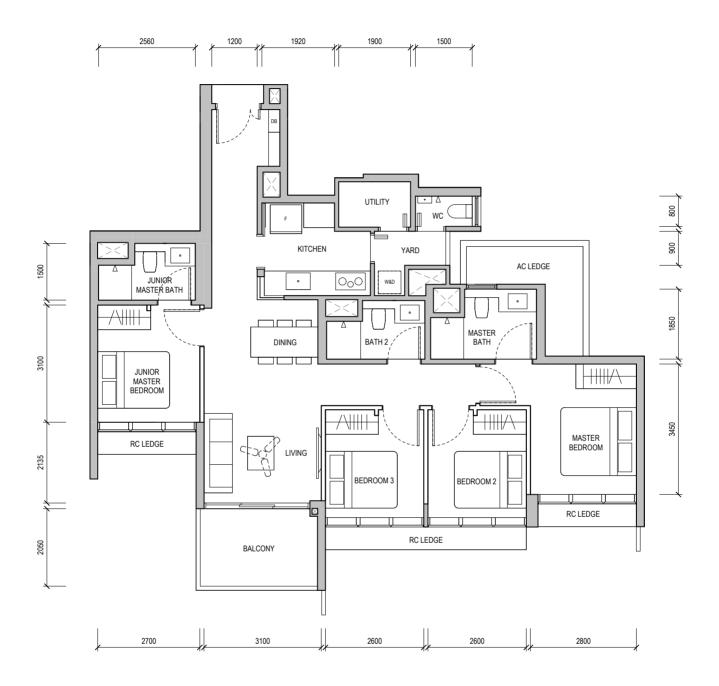


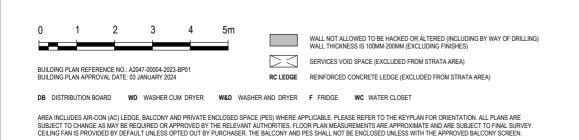





TYPE D2 112 sqm / 1,206 sqft

Block 32 #04-01

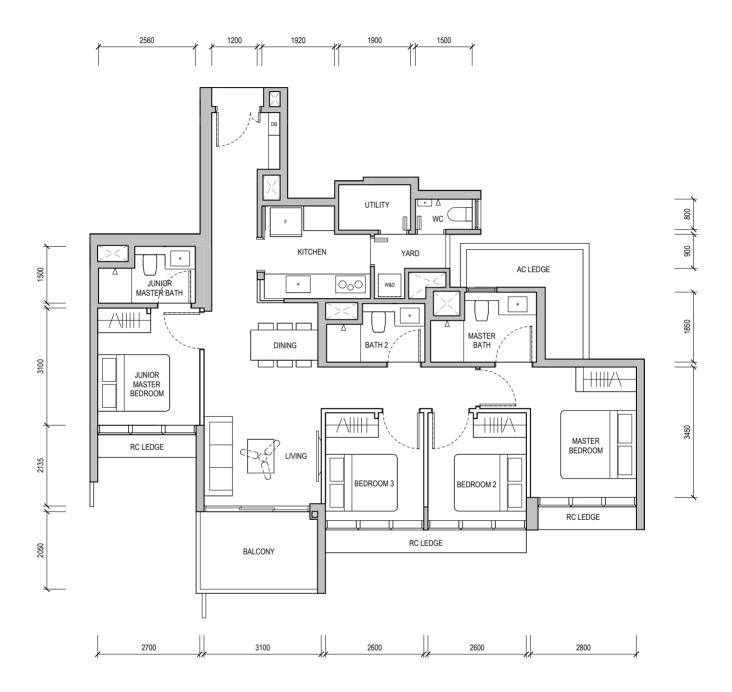


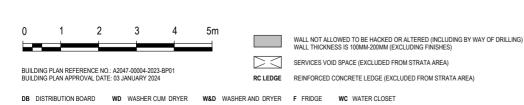


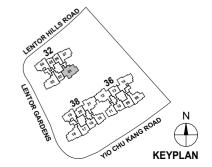


TYPE D2 112 sqm / 1,206 sqft

Block 32 #05-01

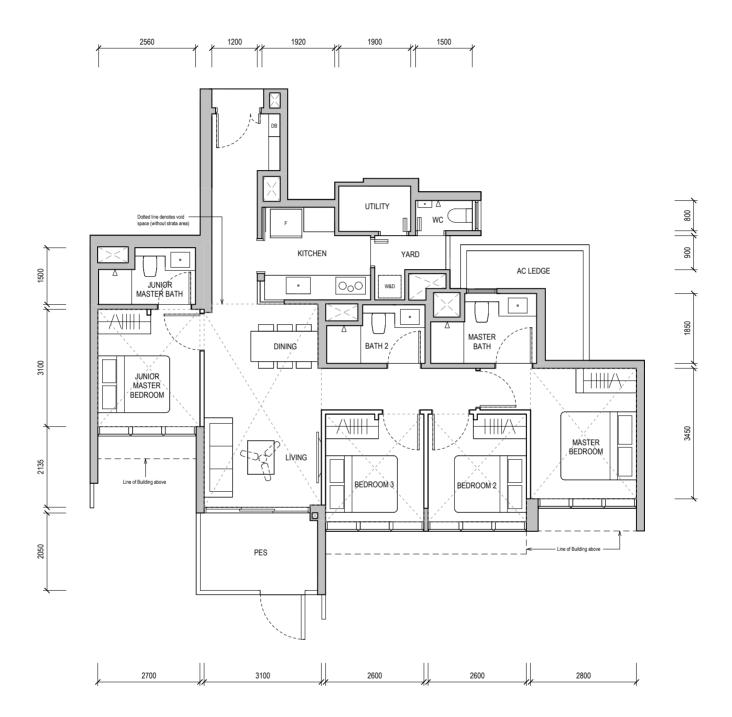


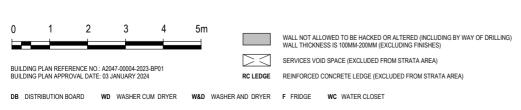


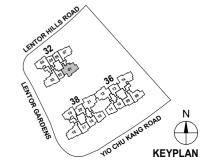


TYPE D2 (PES) 112 sqm / 1,206 sqft

Block 32 #01-01

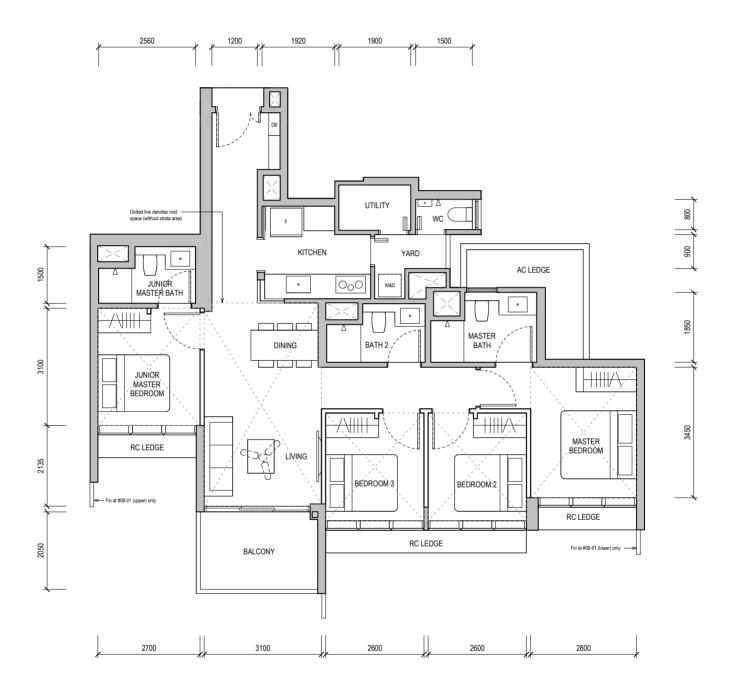


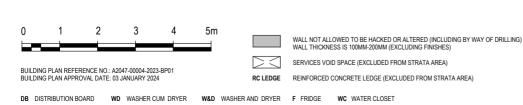


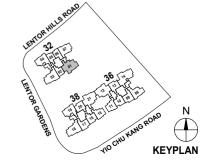


TYPE D2 112 sqm / 1,206 sqft

Block 32 #08-01

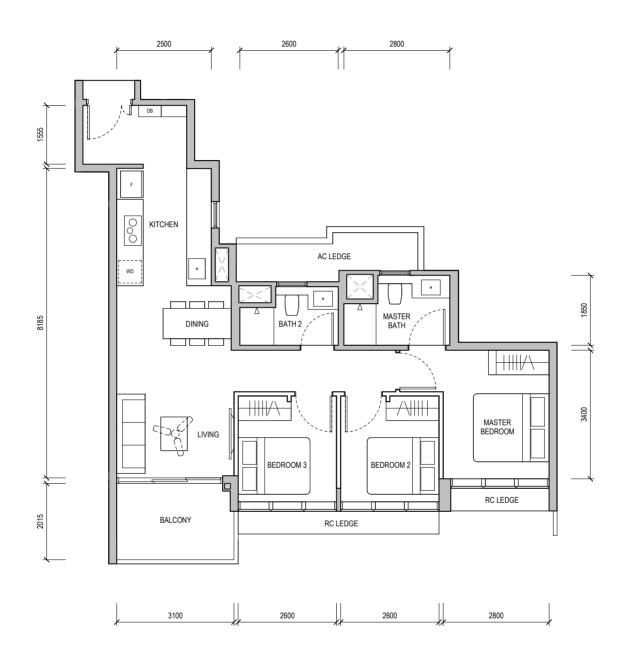


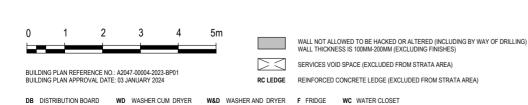


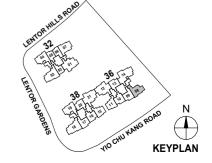


TYPE C2 87 sqm / 936 sqft

Block 36 #02-08





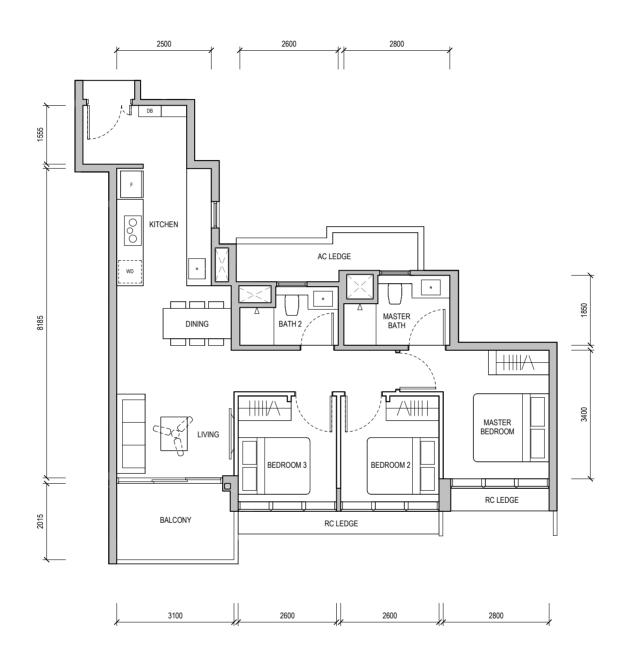


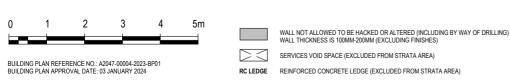
TYPE C2

87 sqm / 936 sqft

Block 36

#03-08, #04-08 & #12-08

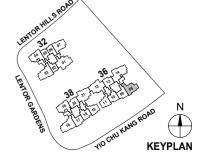




SERVICES VOID SPACE (EXCLUDED FROM STRATA AREA)

REINFORCED CONCRETE LEDGE (EXCLUDED FROM STRATA AREA)

DB DISTRIBUTION BOARD WD WASHER CUM DRYER W&D WASHER AND DRYER F FRIDGE WC WATER CLOSET

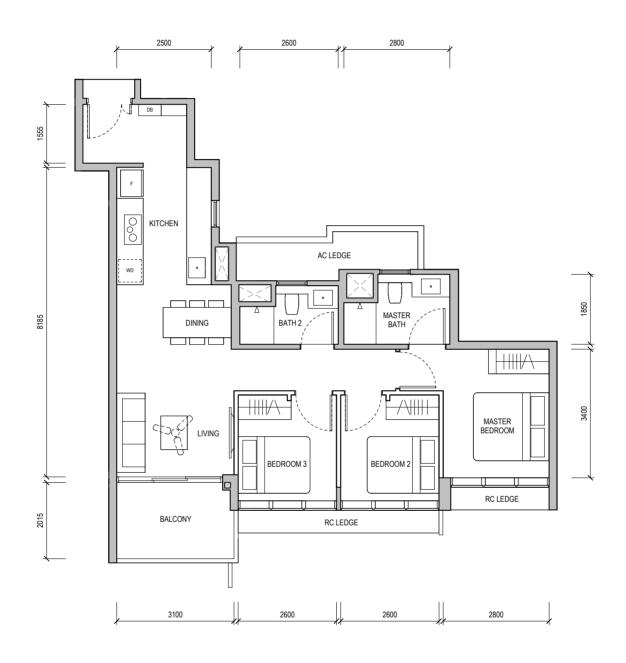


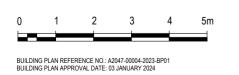
TYPE C2

87 sqm / 936 sqft

Block 36

#05-08, #06-08 & #13-08





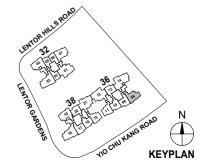
WALL NOT ALLOWED TO BE HACKED OR ALTERED (INCLUDING BY WAY OF DRILLING) WALL THICKNESS IS 100MM-200MM (EXCLUDING FINISHES)

REINFORCED CONCRETE LEDGE (EXCLUDED FROM STRATA AREA)

SERVICES VOID SPACE (EXCLUDED FROM STRATA AREA)

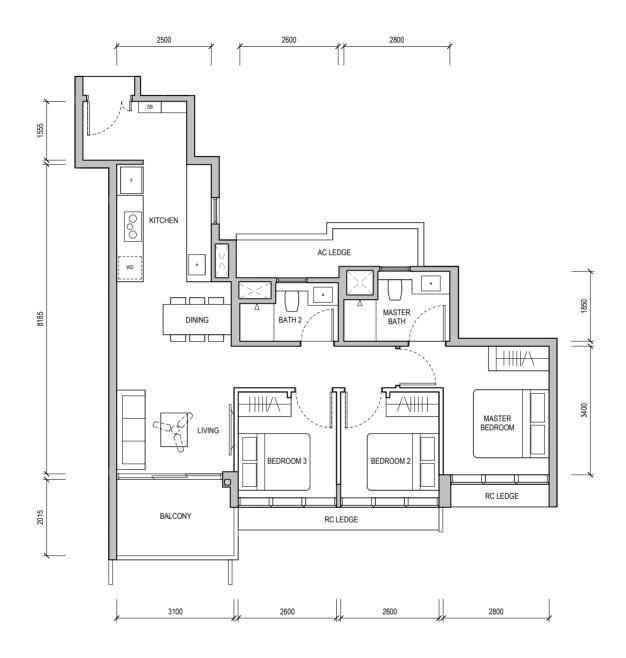
WC WATER CLOSET

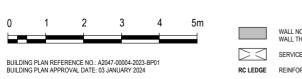
DB DISTRIBUTION BOARD WD WASHER CUM DRYER W&D WASHER AND DRYER F FRIDGE



TYPE C2 87 sqm / 936 sqft

Block 36 #07-08



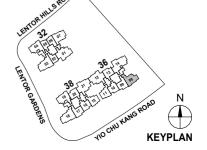


WALL NOT ALLOWED TO BE HACKED OR ALTERED (INCLUDING BY WAY OF DRILLING)
WALL THICKNESS IS 100MM-200MM (EXCLUDING FINISHES)

SERVICES VOID SPACE (EXCLUDED FROM STRATA AREA)

REINFORCED CONCRETE LEDGE (EXCLUDED FROM STRATA AREA)

DB DISTRIBUTION BOARD WD WASHER CUM DRYER W&D WASHER AND DRYER F FRIDGE WC WATER CLOSET

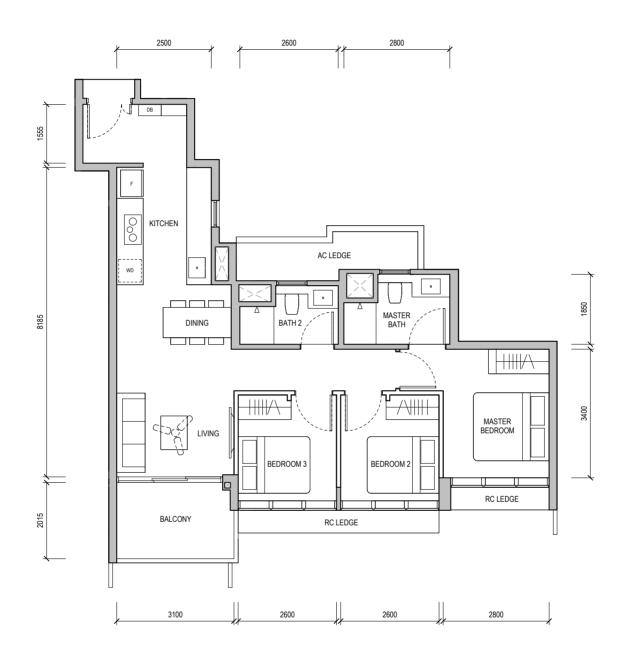


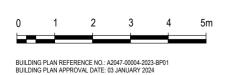
TYPE C2

87 sqm / 936 sqft

Block 36

#08-08 & #09-08



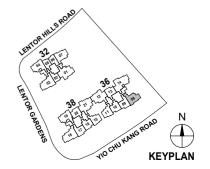


WALL NOT ALLOWED TO BE HACKED OR ALTERED (INCLUDING BY WAY OF DRILLING)
WALL THICKNESS IS 100MM-200MM (EXCLUDING FINISHES)

SERVICES VOID SPACE (EXCLUDED FROM STRATA AREA)

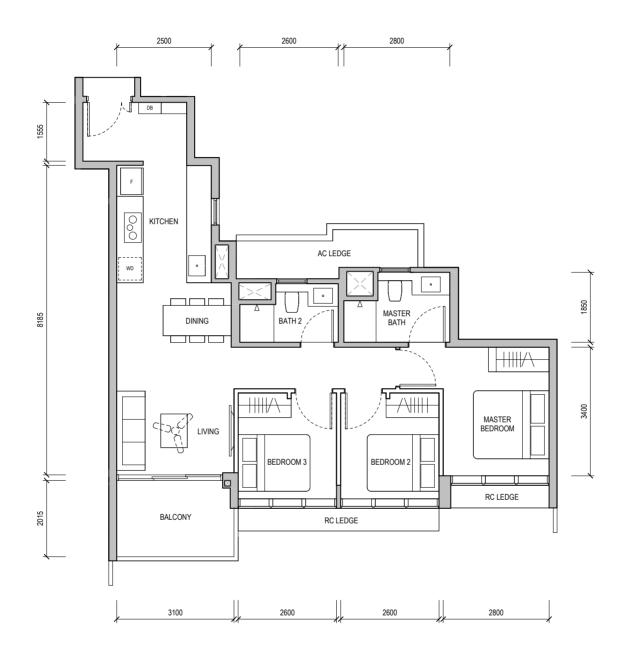
REINFORCED CONCRETE LEDGE (EXCLUDED FROM STRATA AREA)

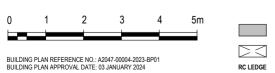
DB DISTRIBUTION BOARD WD WASHER CUM DRYER W&D WASHER AND DRYER F FRIDGE WC WATER CLOSET



TYPE C2 87 sqm / 936 sqft

Block 36 #10-08 & #15-08



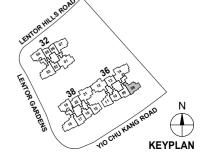


WALL NOT ALLOWED TO BE HACKED OR ALTERED (INCLUDING BY WAY OF DRILLING) WALL THICKNESS IS 100MM-200MM (EXCLUDING FINISHES)

SERVICES VOID SPACE (EXCLUDED FROM STRATA AREA)

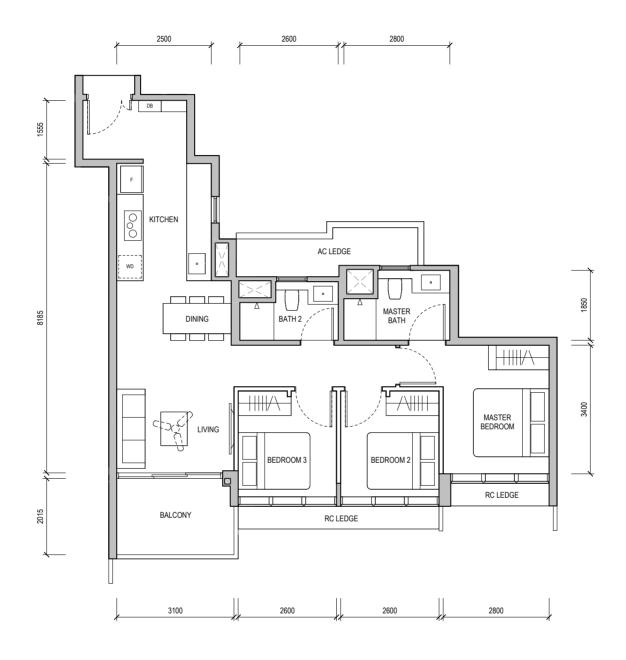
GE REINFORCED CONCRETE LEDGE (EXCLUDED FROM STRATA AREA)

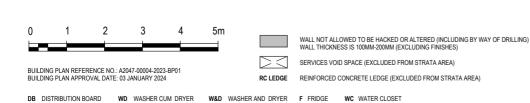
DB DISTRIBUTION BOARD WD WASHER CUM DRYER W&D WASHER AND DRYER F FRIDGE WC WATER CLOSET

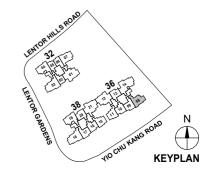


TYPE C2 87 sqm / 936 sqft

Block 36 #11-08 & #16-08



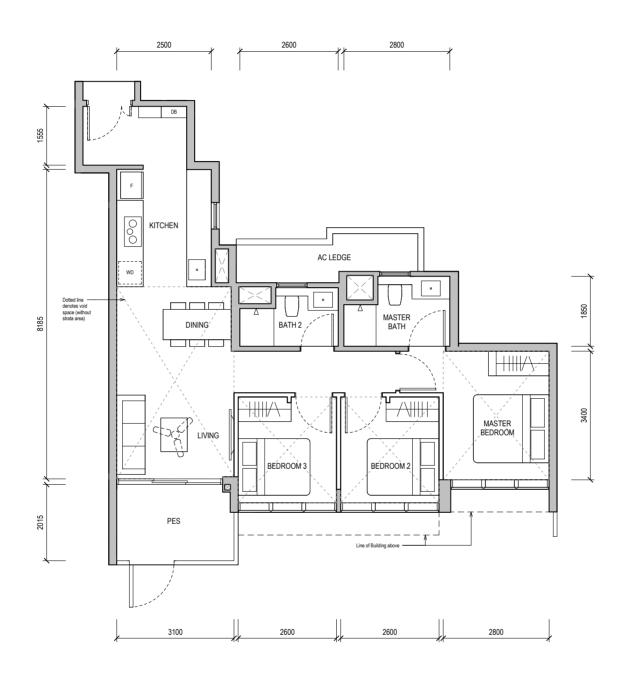


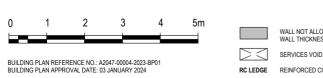


TYPE C2 (PES)

87 sqm / 936 sqft

Block 36 #01-08



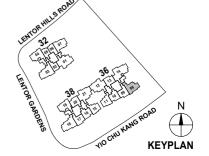


WALL NOT ALLOWED TO BE HACKED OR ALTERED (INCLUDING BY WAY OF DRILLING)
WALL THICKNESS IS 100MM-200MM (EXCLUDING FINISHES)

SERVICES VOID SPACE (EXCLUDED FROM STRATA AREA)

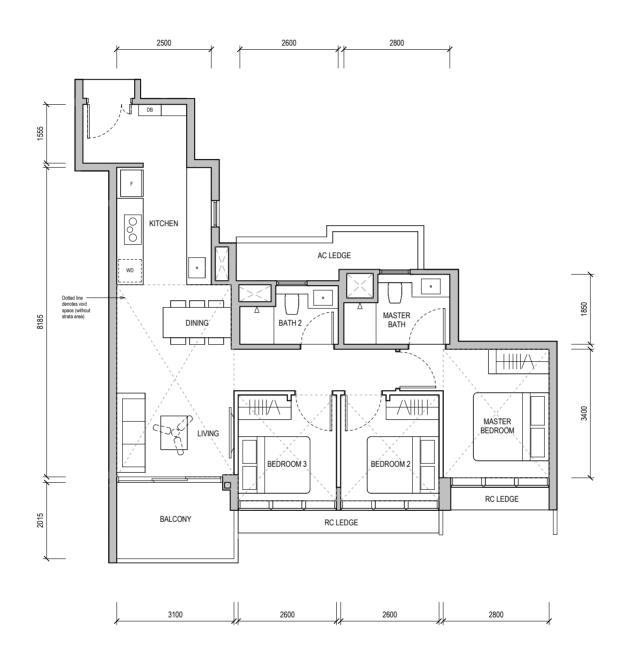
REINFORCED CONCRETE LEDGE (EXCLUDED FROM STRATA AREA)

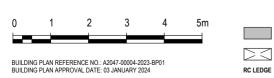
DB DISTRIBUTION BOARD WD WASHER CUM DRYER W&D WASHER AND DRYER F FRIDGE WC WATER CLOSET



TYPE C2 87 sqm / 936 sqft

Block 36 #17-08





WALL NOT ALLOWED TO BE HACKED OR ALTERED (INCLUDING BY WAY OF DRILLING) WALL THICKNESS IS 100MM-200MM (EXCLUDING FINISHES)

REINFORCED CONCRETE LEDGE (EXCLUDED FROM STRATA AREA)

SERVICES VOID SPACE (EXCLUDED FROM STRATA AREA)

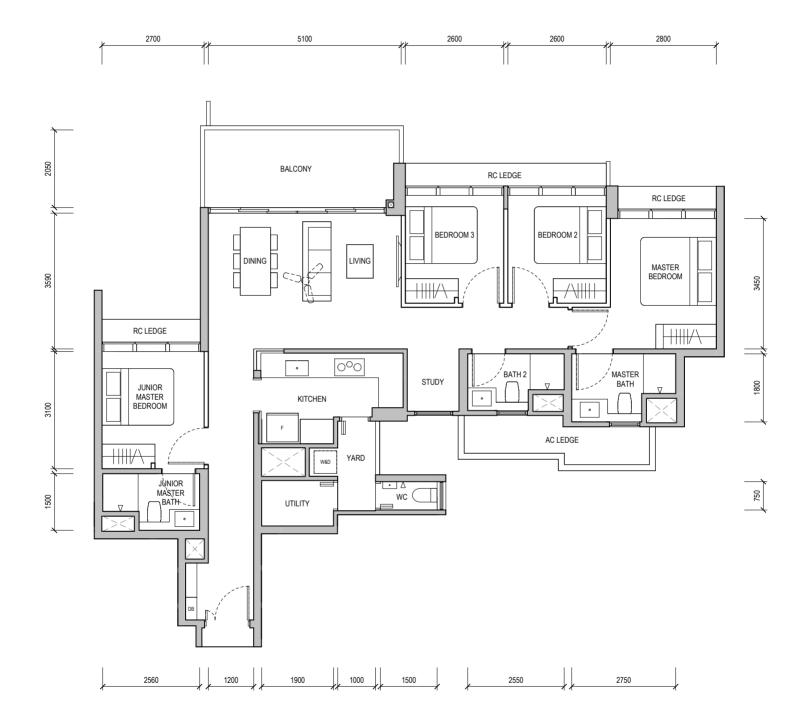
DB DISTRIBUTION BOARD WD WASHER CUM DRYER W&D WASHER AND DRYER F FRIDGE WC WATER CLOSET

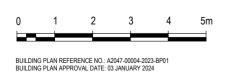
TYPE D3P

125 sqm / 1,345 sqft

Block 36

#02-14 & #16-14





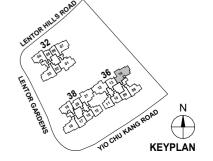
WALL NOT ALLOWED TO BE HACKED OR ALTERED (INCLUDING BY WAY OF DRILLING) WALL THICKNESS IS 100MM-200MM (EXCLUDING FINISHES)

REINFORCED CONCRETE LEDGE (EXCLUDED FROM STRATA AREA)

SERVICES VOID SPACE (EXCLUDED FROM STRATA AREA)

WC WATER CLOSET

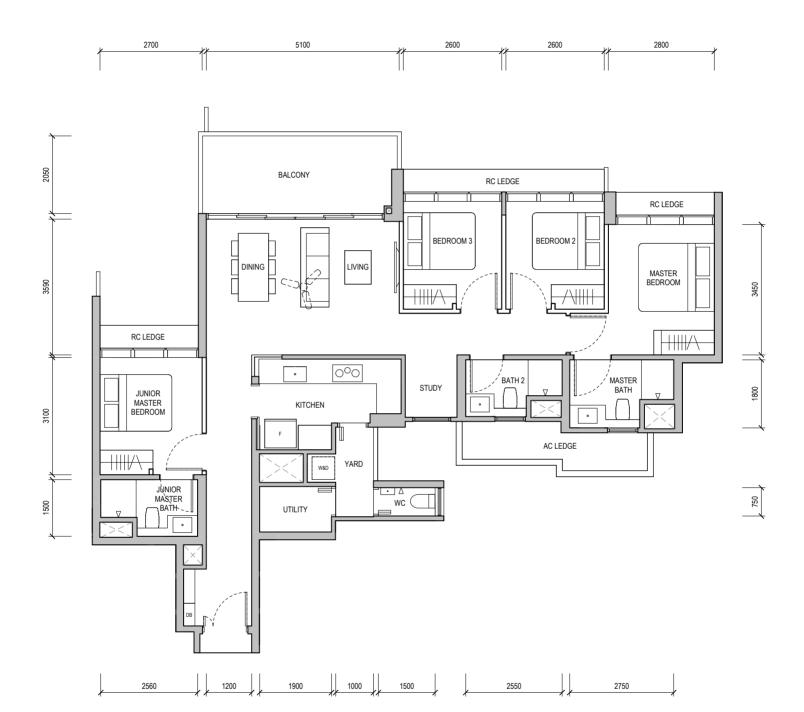
DB DISTRIBUTION BOARD W&D WASHER AND DRYER WD WASHER CUM DRYER



TYPE D3P

125 sqm / 1,345 sqft

Block 36 #03-14 & #11-14





WALL NOT ALLOWED TO BE HACKED OR ALTERED (INCLUDING BY WAY OF DRILLING) WALL THICKNESS IS 100MM-200MM (EXCLUDING FINISHES)



SERVICES VOID SPACE (EXCLUDED FROM STRATA AREA)

REINFORCED CONCRETE LEDGE (EXCLUDED FROM STRATA AREA)

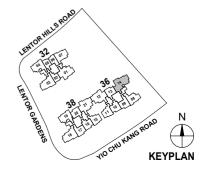
DB DISTRIBUTION BOARD

WD WASHER CUM DRYER

W&D WASHER AND DRYER

F FRIDGE

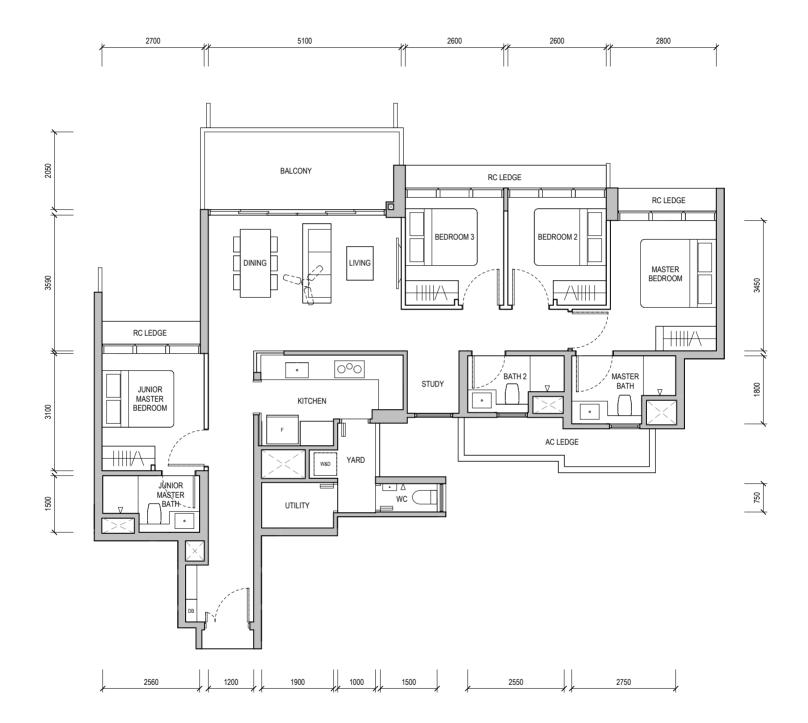
WC WATER CLOSET

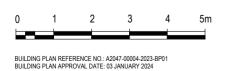


TYPE D3P

125 sqm / 1,345 sqft

Block 36 #04-14 & #12-14



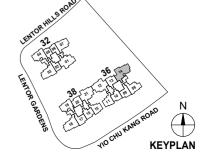


WALL NOT ALLOWED TO BE HACKED OR ALTERED (INCLUDING BY WAY OF DRILLING)
WALL THICKNESS IS 100MM-200MM (EXCLUDING FINISHES)

SERVICES VOID SPACE (EXCLUDED FROM STRATA AREA)

RC LEDGE REINFORCED CONCRETE LEDGE (EXCLUDED FROM STRATA AREA)

DB DISTRIBUTION BOARD WD WASHER CUM DRYER W&D WASHER AND DRYER F FRIDGE WC WATER CLOSET

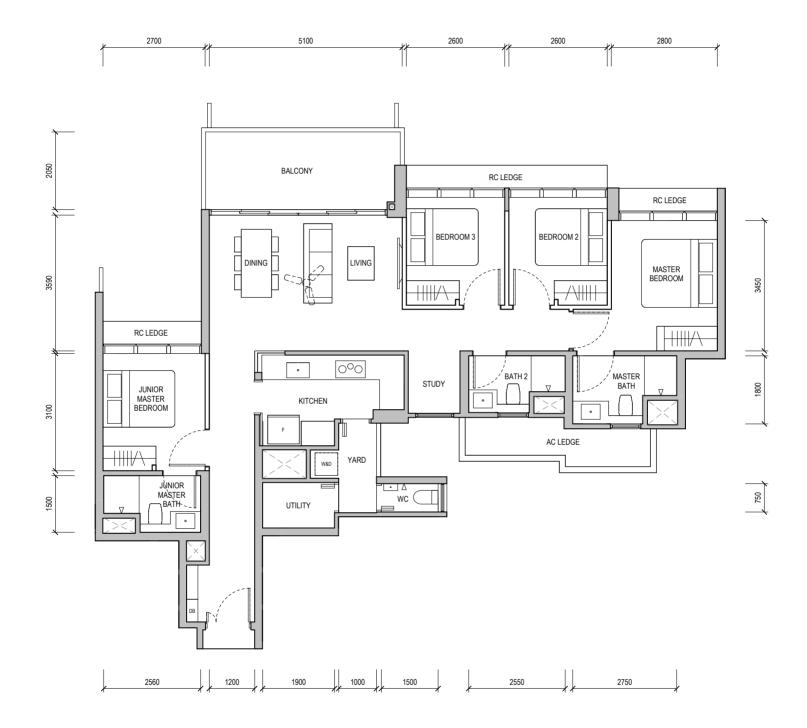


TYPE D3P

125 sqm / 1,345 sqft

Block 36

#05-14 & #13-14



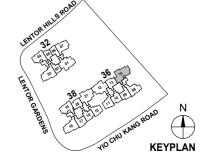


WALL NOT ALLOWED TO BE HACKED OR ALTERED (INCLUDING BY WAY OF DRILLING) WALL THICKNESS IS 100MM-200MM (EXCLUDING FINISHES)

REINFORCED CONCRETE LEDGE (EXCLUDED FROM STRATA AREA)

SERVICES VOID SPACE (EXCLUDED FROM STRATA AREA)

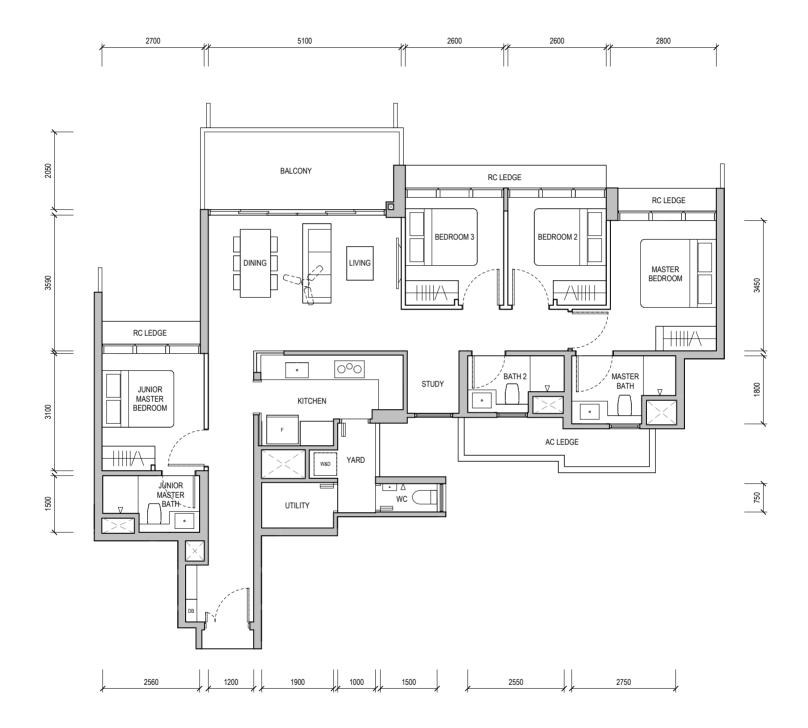
DB DISTRIBUTION BOARD W&D WASHER AND DRYER WC WATER CLOSET WD WASHER CUM DRYER



TYPE D3P

125 sqm / 1,345 sqft

Block 36 #06-14





WALL NOT ALLOWED TO BE HACKED OR ALTERED (INCLUDING BY WAY OF DRILLING)
WALL THICKNESS IS 100MM-200MM (EXCLUDING FINISHES)

REINFORCED CONCRETE LEDGE (EXCLUDED FROM STRATA AREA)

SERVICES VOID SPACE (EXCLUDED FROM STRATA AREA)

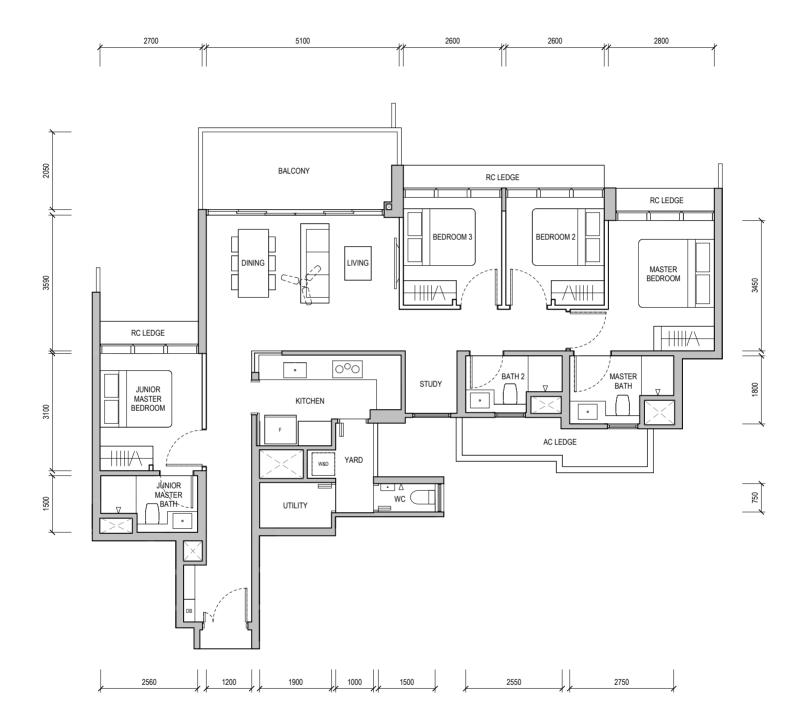
DB DISTRIBUTION BOARD WD WASHER CUM DRYER W&D WASHER AND DRYER F FRIDGE WC WATER CLOSET

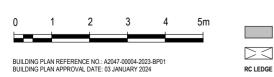
ERTOR MILL THE TOTAL STATE OF THE PROPERTY OF

TYPE D3P

125 sqm / 1,345 sqft

Block 36 #07-14





WALL NOT ALLOWED TO BE HACKED OR ALTERED (INCLUDING BY WAY OF DRILLING) WALL THICKNESS IS 100MM-200MM (EXCLUDING FINISHES)

SERVICES VOID SPACE (EXCLUDED FROM STRATA AREA)

E REINFORCED CONCRETE LEDGE (EXCLUDED FROM STRATA AREA)

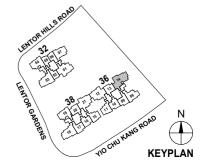
DB DISTRIBUTION BOARD

WD WASHER CUM DRYER

W&D WASHER AND DRYER

F FRIDGE

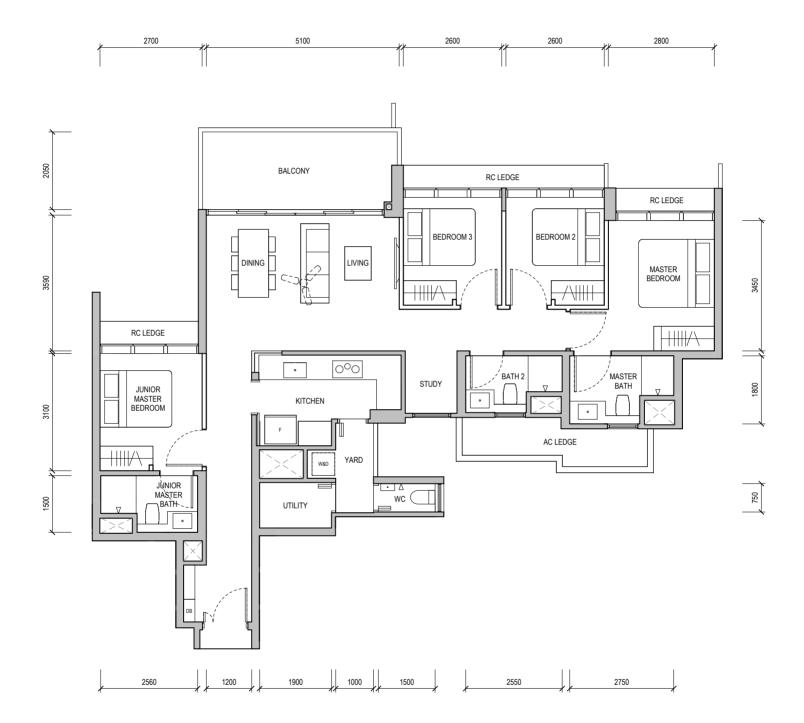
WC WATER CLOSET

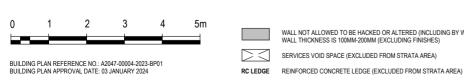


TYPE D3P

125 sqm / 1,345 sqft

Block 36 #08-14





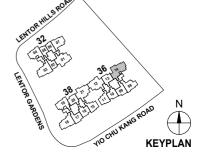
WD WASHER CUM DRYER

DB DISTRIBUTION BOARD

WALL NOT ALLOWED TO BE HACKED OR ALTERED (INCLUDING BY WAY OF DRILLING) WALL THICKNESS IS 100MM-200MM (EXCLUDING FINISHES)

SERVICES VOID SPACE (EXCLUDED FROM STRATA AREA)

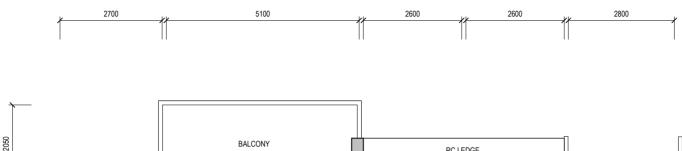
W&D WASHER AND DRYER WC WATER CLOSET

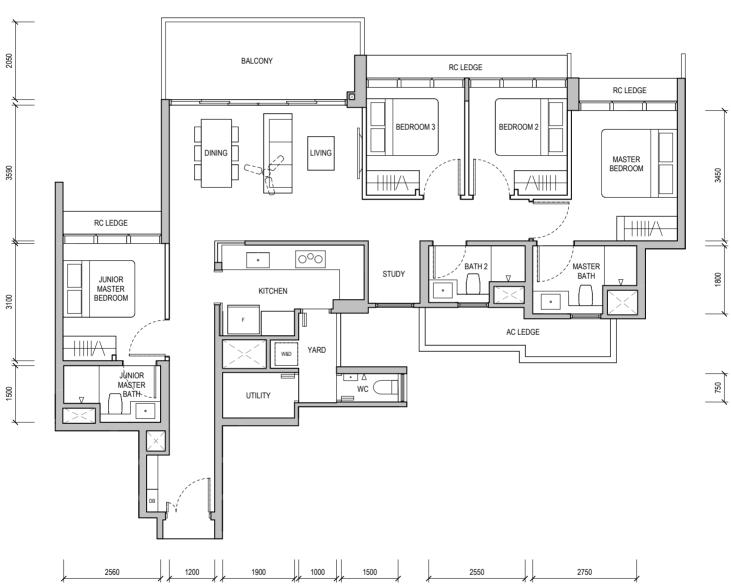


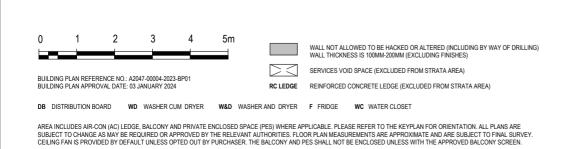
TYPE D3P

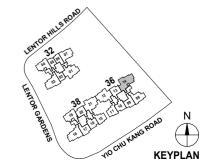
125 sqm / 1,345 sqft

Block 36 #09-14 & #15-14





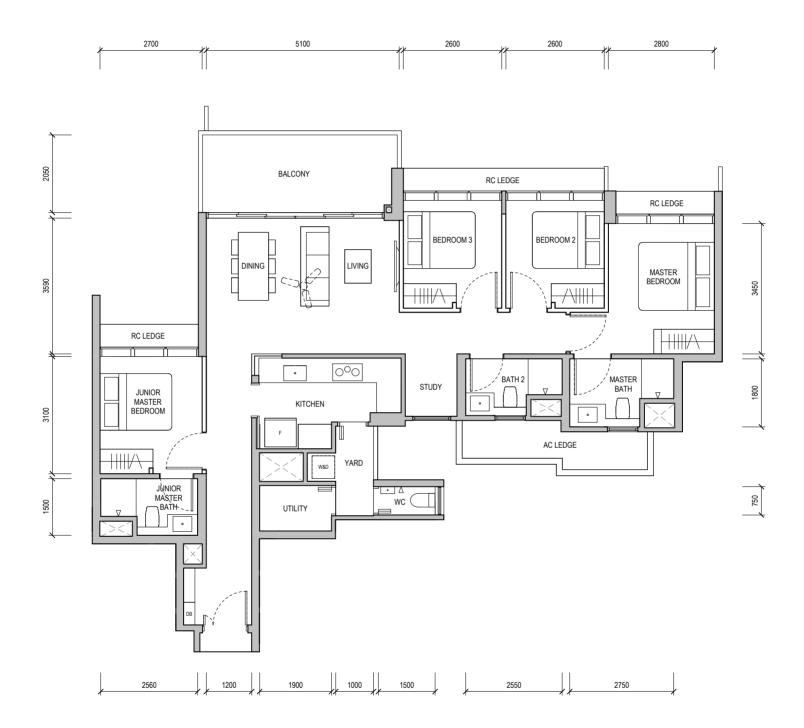


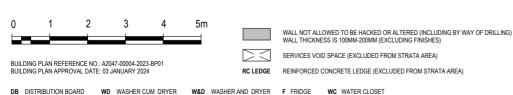


TYPE D3P

125 sqm / 1,345 sqft

Block 36 #10-14





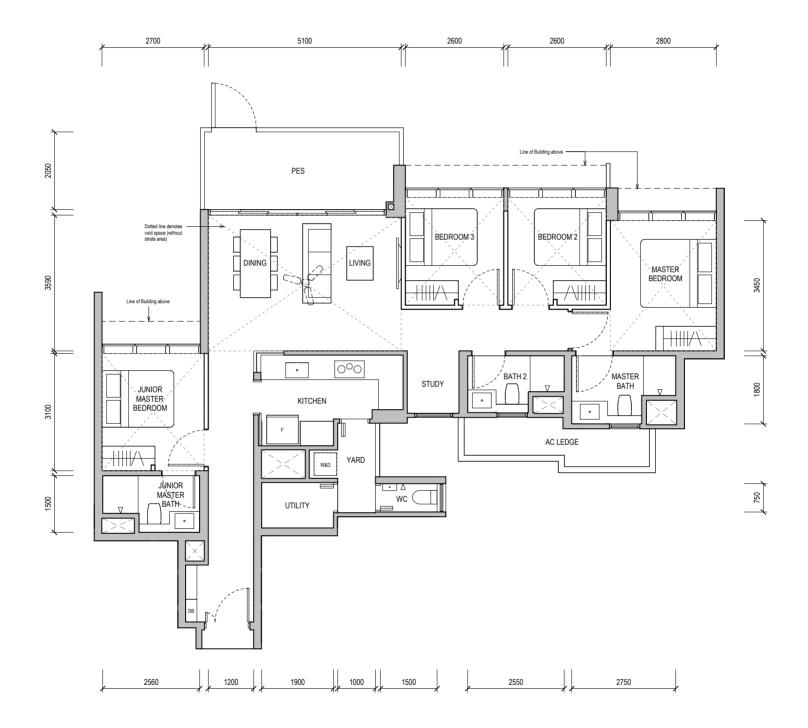
WC WATER CLOSET

KEYPLAN

TYPE D3P (PES)

125 sqm / 1,345 sqft

Block 36 #01-14



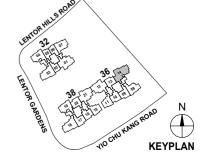


WALL NOT ALLOWED TO BE HACKED OR ALTERED (INCLUDING BY WAY OF DRILLING) WALL THICKNESS IS 100MM-200MM (EXCLUDING FINISHES)

REINFORCED CONCRETE LEDGE (EXCLUDED FROM STRATA AREA)

SERVICES VOID SPACE (EXCLUDED FROM STRATA AREA)

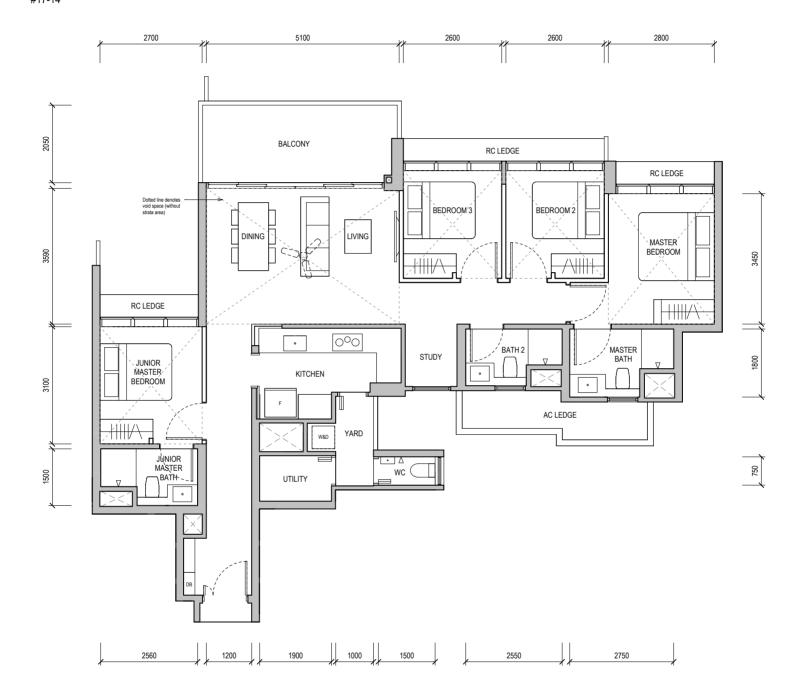
DB DISTRIBUTION BOARD WD WASHER CUM DRYER W&D WASHER AND DRYER F FRIDGE WC WATER CLOSET



TYPE D3P

125 sqm / 1,345 sqft

Block 36 #17-14





WALL NOT ALLOWEI WALL THICKNESS IS

WALL NOT ALLOWED TO BE HACKED OR ALTERED (INCLUDING BY WAY OF DRILLING) WALL THICKNESS IS 100MM-200MM (EXCLUDING FINISHES)

RC LEDGE

SERVICES VOID SPACE (EXCLUDED FROM STRATA AREA)

REINFORCED CONCRETE LEDGE (EXCLUDED FROM STRATA AREA)

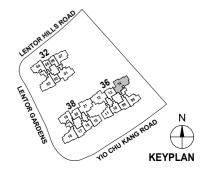
DB DISTRIBUTION BOARD

WD WASHER CUM DRYER

W&D WASHER AND DRYER

F FRIDGE

WC WATER CLOSET

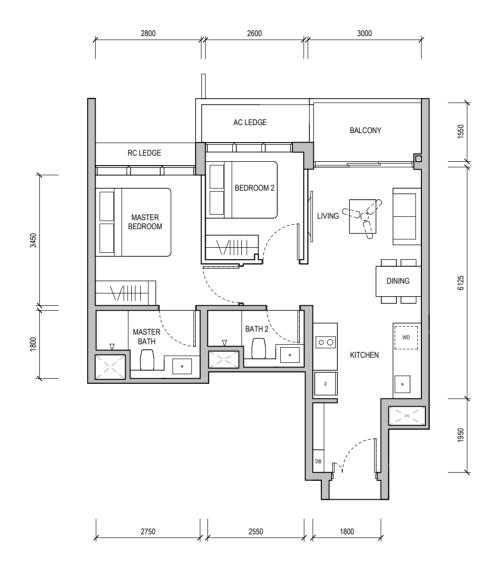


TYPE B1

65 sqm / 700 sqft

Block 38

#02-20 to #04-20, #11-20 & #12-20



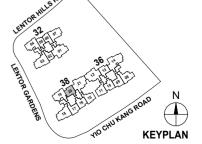


WALL NOT ALLOWED TO BE HACKED OR ALTERED (INCLUDING BY WAY OF DRILLING) WALL THICKNESS IS 100MM-200MM (EXCLUDING FINISHES)

SERVICES VOID SPACE (EXCLUDED FROM STRATA AREA)

RC LEDGE REINFORCED CONCRETE LEDGE (EXCLUDED FROM STRATA AREA)

DB DISTRIBUTION BOARD WD WASHER CUM DRYER W&D WASHER AND DRYER F FRIDGE WC WATER CLOSET

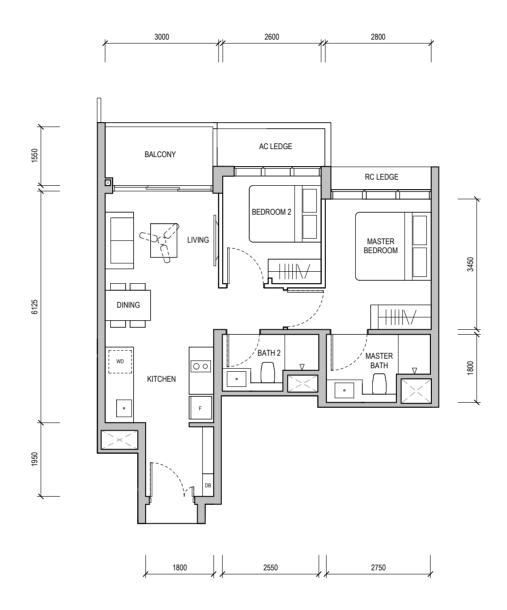


TYPE B1

65 sqm / 700 sqft

Block 36

#02-13, #10-13 & #16-13



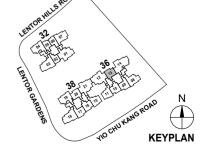


WALL NOT ALLOWED TO BE HACKED OR ALTERED (INCLUDING BY WAY OF DRILLING)
WALL THICKNESS IS 100MM-200MM (EXCLUDING FINISHES)

SERVICES VOID SPACE (EXCLUDED FROM STRATA AREA)

REINFORCED CONCRETE LEDGE (EXCLUDED FROM STRATA AREA)

DB DISTRIBUTION BOARD WD WASHER CUM DRYER W&D WASHER AND DRYER F FRIDGE WC WATER CLOSET

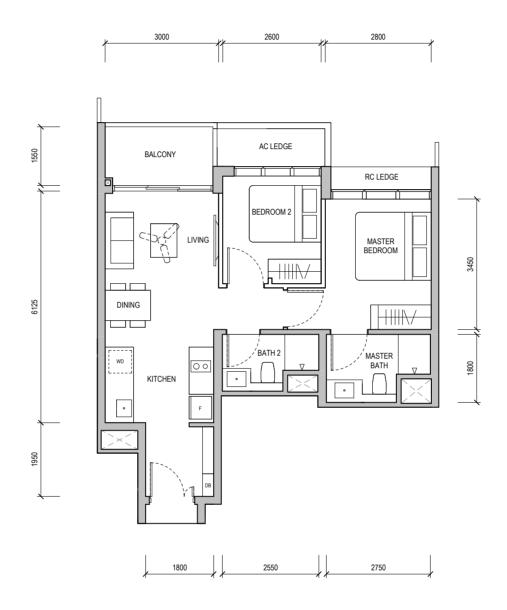


TYPE B1

65 sqm / 700 sqft

Block 36

#03-13, #04-13, #11-13 & #12-13



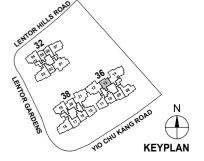


WALL NOT ALLOWED TO BE HACKED OR ALTERED (INCLUDING BY WAY OF DRILLING) WALL THICKNESS IS 100MM-200MM (EXCLUDING FINISHES)

SERVICES VOID SPACE (EXCLUDED FROM STRATA AREA)

REINFORCED CONCRETE LEDGE (EXCLUDED FROM STRATA AREA)

DB DISTRIBUTION BOARD WD WASHER CUM DRYER W&D WASHER AND DRYER F FRIDGE WC WATER CLOSET

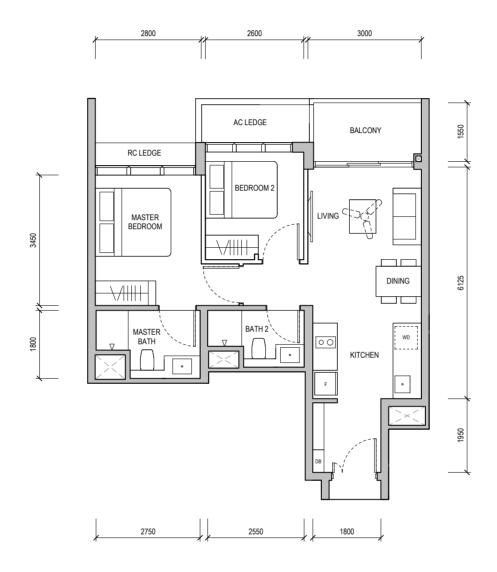


TYPE B1

65 sqm / 700 sqft

Block 38

#05-20 & #13-20



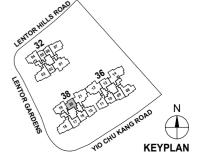


WALL NOT ALLOWED TO BE HACKED OR ALTERED (INCLUDING BY WAY OF DRILLING) WALL THICKNESS IS 100MM-200MM (EXCLUDING FINISHES)

REINFORCED CONCRETE LEDGE (EXCLUDED FROM STRATA AREA)

SERVICES VOID SPACE (EXCLUDED FROM STRATA AREA)

DB DISTRIBUTION BOARD WD WASHER CUM DRYER W&D WASHER AND DRYER F FRIDGE WC WATER CLOSET

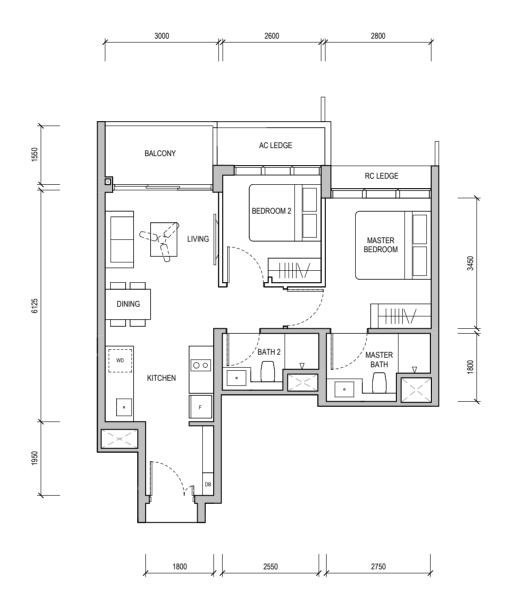


TYPE B1

65 sqm / 700 sqft

Block 36

#05-13 to #07-13 & #13-13



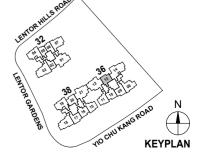


WALL NOT ALLOWED TO BE HACKED OR ALTERED (INCLUDING BY WAY OF DRILLING) WALL THICKNESS IS 100MM-200MM (EXCLUDING FINISHES)

SERVICES VOID SPACE (EXCLUDED FROM STRATA AREA)

REINFORCED CONCRETE LEDGE (EXCLUDED FROM STRATA AREA)

DB DISTRIBUTION BOARD WD WASHER CUM DRYER W&D WASHER AND DRYER F FRIDGE WC WATER CLOSET

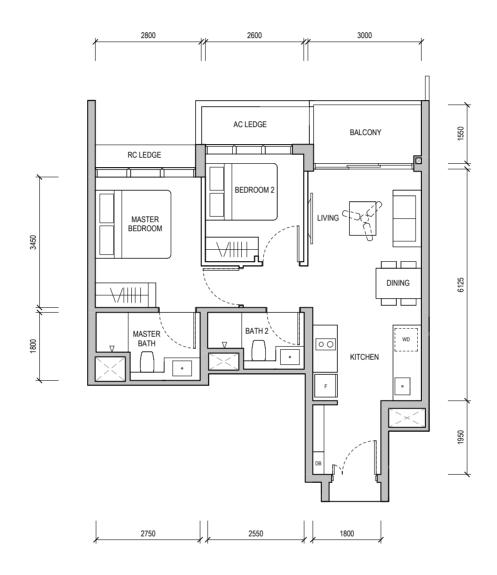


TYPE B1

65 sqm / 700 sqft

Block 38

#06-20 & #07-20



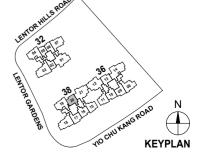


WALL NOT ALLOWED TO BE HACKED OR ALTERED (INCLUDING BY WAY OF DRILLING)
WALL THICKNESS IS 100MM-200MM (EXCLUDING FINISHES)

REINFORCED CONCRETE LEDGE (EXCLUDED FROM STRATA AREA)

SERVICES VOID SPACE (EXCLUDED FROM STRATA AREA)

DB DISTRIBUTION BOARD WD WASHER CUM DRYER W&D WASHER AND DRYER F FRIDGE WC WATER CLOSET

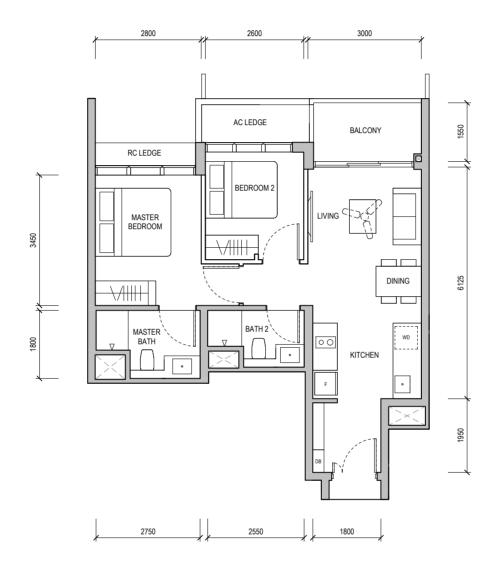


TYPE B1

65 sqm / 700 sqft

Block 38

#08-20 to #10-20, #15-20 & #16-20



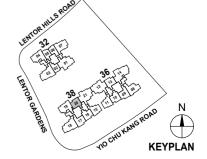


WALL NOT ALLOWED TO BE HACKED OR ALTERED (INCLUDING BY WAY OF DRILLING)
WALL THICKNESS IS 100MM-200MM (EXCLUDING FINISHES)

SERVICES VOID SPACE (EXCLUDED FROM STRATA AREA)

REINFORCED CONCRETE LEDGE (EXCLUDED FROM STRATA AREA)

DB DISTRIBUTION BOARD WD WASHER CUM DRYER W&D WASHER AND DRYER F FRIDGE WC WATER CLOSET

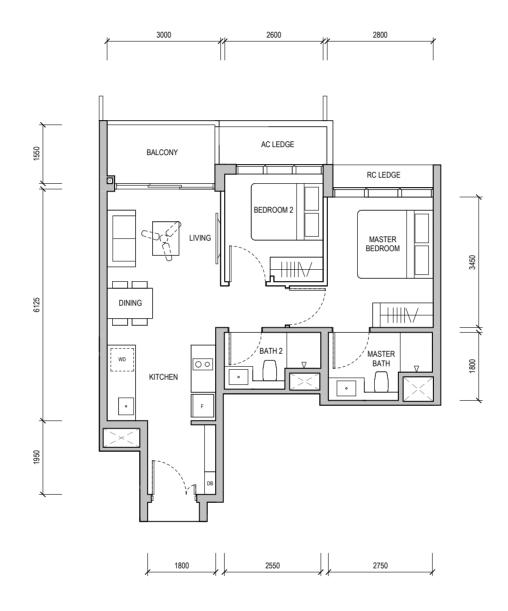


TYPE B1

65 sqm / 700 sqft

Block 36

#08-13, #09-13 & #15-13





WALL NOT ALLOWED TO BE HACKED OR ALTERED (INCLUDING BY WAY OF DRILLING) WALL THICKNESS IS 100MM-200MM (EXCLUDING FINISHES)

RC LEDGE

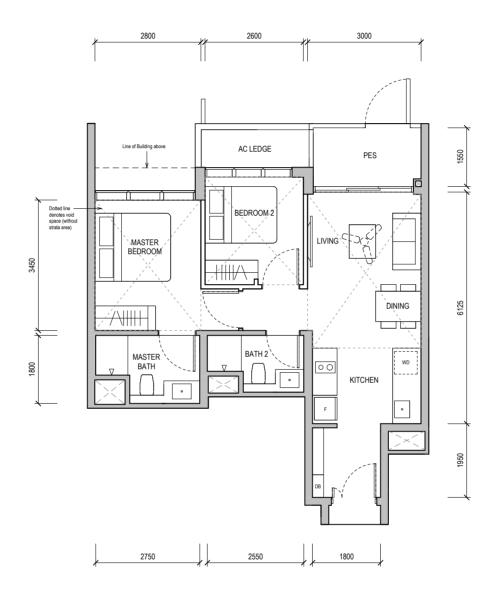
SERVICES VOID SPACE (EXCLUDED FROM STRATA AREA) REINFORCED CONCRETE LEDGE (EXCLUDED FROM STRATA AREA)

DB DISTRIBUTION BOARD WD WASHER CUM DRYER W&D WASHER AND DRYER F FRIDGE WC WATER CLOSET **KEYPLAN**

TYPE B1 (PES)

65 sqm / 700 sqft

Block 38 #01-20



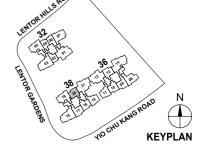


WALL NOT ALLOWED TO BE HACKED OR ALTERED (INCLUDING BY WAY OF DRILLING) WALL THICKNESS IS 100MM-200MM (EXCLUDING FINISHES)

SERVICES VOID SPACE (EXCLUDED FROM STRATA AREA)

REINFORCED CONCRETE LEDGE (EXCLUDED FROM STRATA AREA)

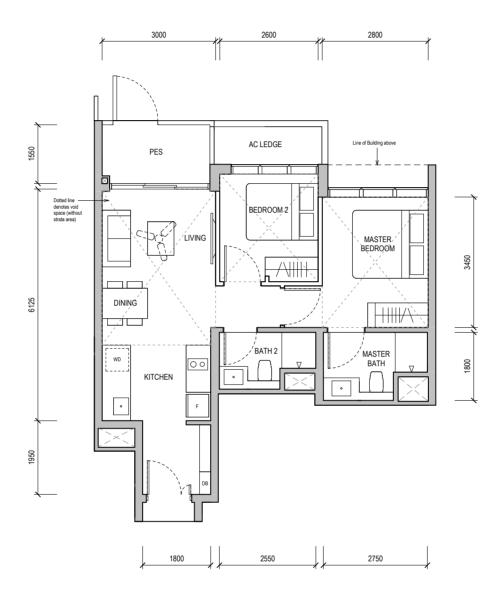
DB DISTRIBUTION BOARD WD WASHER CUM DRYER W&D WASHER AND DRYER F FRIDGE WC WATER CLOSET

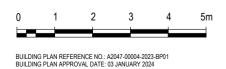


TYPE B1 (PES)

65 sqm / 700 sqft

Block 36 #01-13



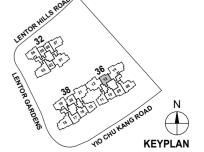


WALL NOT ALLOWED TO BE HACKED OR ALTERED (INCLUDING BY WAY OF DRILLING) WALL THICKNESS IS 100MM-200MM (EXCLUDING FINISHES)

SERVICES VOID SPACE (EXCLUDED FROM STRATA AREA)

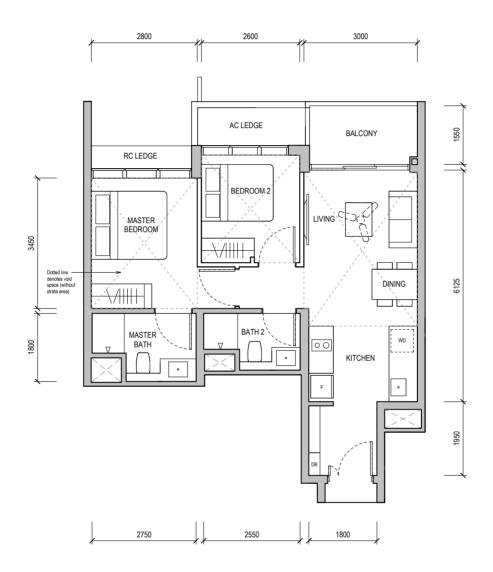
REINFORCED CONCRETE LEDGE (EXCLUDED FROM STRATA AREA)

DB DISTRIBUTION BOARD WD WASHER CUM DRYER W&D WASHER AND DRYER F FRIDGE WC WATER CLOSET



TYPE B1 65 sqm / 700 sqft

Block 38 #17-20





WALL NOT ALLOWED TO BE HACKED OR ALTERED (INCLUDING BY WAY OF DRILLING) WALL THICKNESS IS 100MM-200MM (EXCLUDING FINISHES)

SERVICES VOID SPACE (EXCLUDED FROM STRATA AREA)

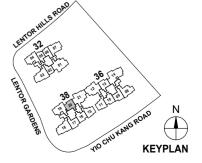
REINFORCED CONCRETE LEDGE (EXCLUDED FROM STRATA AREA)

DB DISTRIBUTION BOARD

WD WASHER CUM DRYER

W&D WASHER AND DRYER F FRIDGE

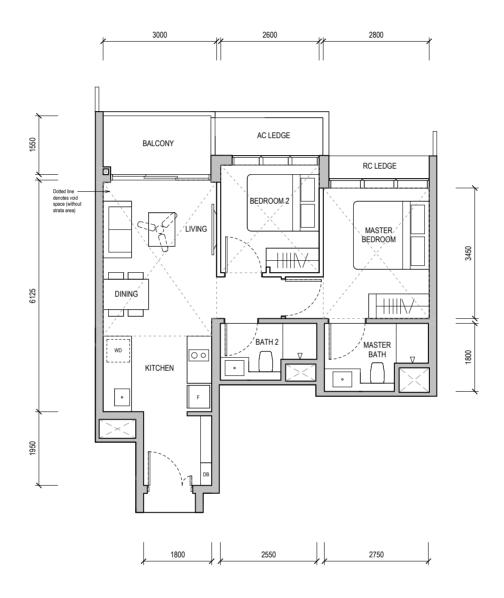
WC WATER CLOSET



TYPE B1

65 sqm / 700 sqft

Block 36 #17-13



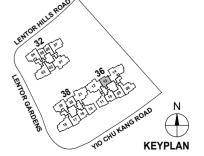


WALL NOT ALLOWED TO BE HACKED OR ALTERED (INCLUDING BY WAY OF DRILLING) WALL THICKNESS IS 100MM-200MM (EXCLUDING FINISHES)

SERVICES VOID SPACE (EXCLUDED FROM STRATA AREA)

REINFORCED CONCRETE LEDGE (EXCLUDED FROM STRATA AREA)

DB DISTRIBUTION BOARD WD WASHER CUM DRYER W&D WASHER AND DRYER F FRIDGE WC WATER CLOSET

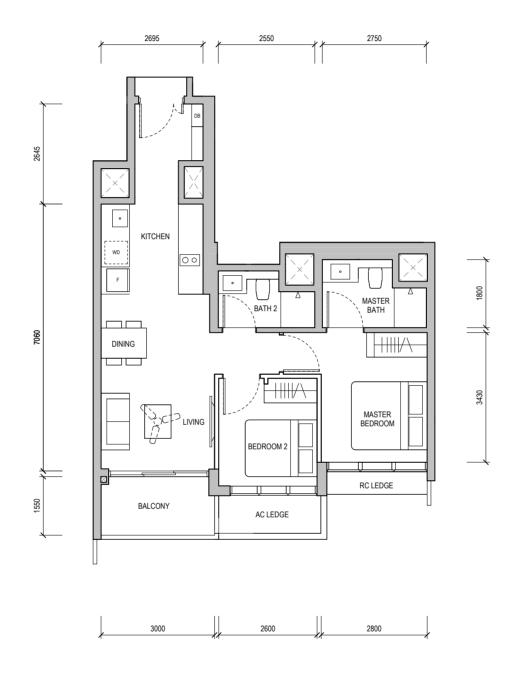



TYPE B2

68 sqm / 732 sqft

Block 38

#02-17 to #04-17, #10-17 to #12-17 & #16-17



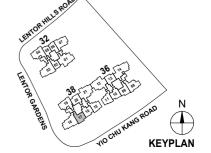


WALL NOT ALLOWED TO BE HACKED OR ALTERED (INCLUDING BY WAY OF DRILLING) WALL THICKNESS IS 100MM-200MM (EXCLUDING FINISHES)

SERVICES VOID SPACE (EXCLUDED FROM STRATA AREA)

RC LEDGE REINFORCED CONCRETE LEDGE (EXCLUDED FROM STRATA AREA)

DB DISTRIBUTION BOARD WD WASHER CUM DRYER W&D WASHER AND DRYER F FRIDGE WC WATER CLOSET

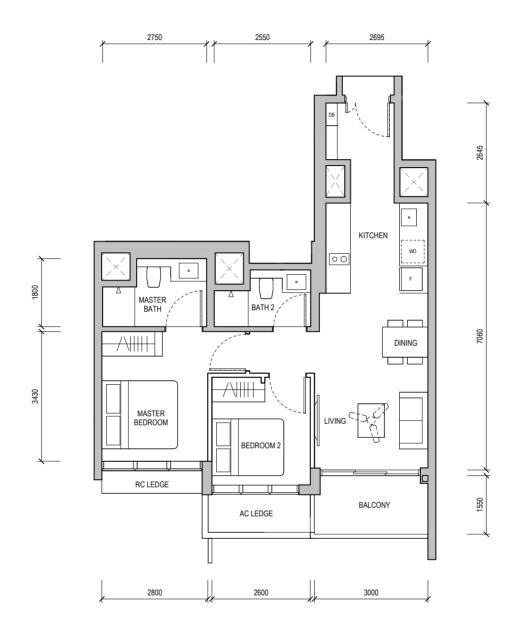


TYPE B2

68 sqm / 732 sqft

Block 36

#02-09 to #04-09 & #12-09





WALL NOT ALLOWED TO BE HACKED OR ALTERED (INCLUDING BY WAY OF DRILLING)
WALL THICKNESS IS 100MM-200MM (EXCLUDING FINISHES)

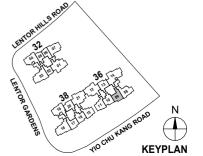
REINFORCED CONCRETE LEDGE (EXCLUDED FROM STRATA AREA)

SERVICES VOID SPACE (EXCLUDED FROM STRATA AREA)

DB DISTRIBUTION BOARD WD WASHER CUM DRYER W&D WASHER AND DRYER F FRIDGE WC WATER CLOSET

RC LEDGE

AREA INCLUDES AIR-CON (AC) LEDGE, BALCONY AND PRIVATE ENCLOSED SPACE (PES) WHERE APPLICABLE. PLEASE REFER TO THE KEYPLAN FOR ORIENTATION, ALL PLANS ARE SUBJECT TO CHANGE AS MAY BE REQUIRED OR APPROVED BY THE RELEVANT AUTHORITIES. FLOOR PLAN MEASUREMENTS ARE APPROXIMATE AND ARE SUBJECT TO FINAL SURVEY. CEILING FAN IS PROVIDED BY DEFAULT UNLESS OPTED OUT BY PURCHASER. THE BALCONY AND PES SHALL NOT BE ENCLOSED UNLESS WITH THE APPROVED BALCONY SCREEN.

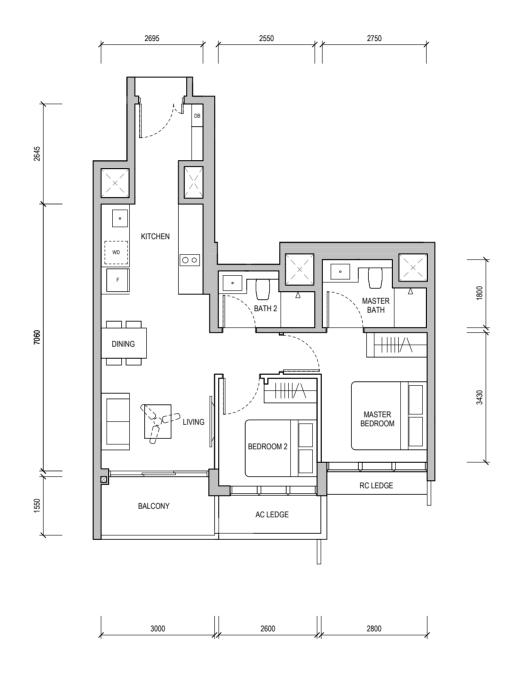



TYPE B2

68 sqm / 732 sqft

Block 38

#05-17 & #06-17





WALL NOT ALLOWED TO BE HACKED OR ALTERED (INCLUDING BY WAY OF DRILLING) WALL THICKNESS IS 100MM-200MM (EXCLUDING FINISHES)

SERVICES VOID SPACE (EXCLUDED FROM STRATA AREA)

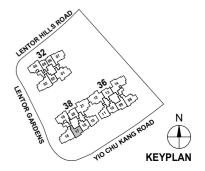
REINFORCED CONCRETE LEDGE (EXCLUDED FROM STRATA AREA)

DB DISTRIBUTION BOARD

WD WASHER CUM DRYER

W&D WASHER AND DRYER F FRIDGE

WC WATER CLOSET

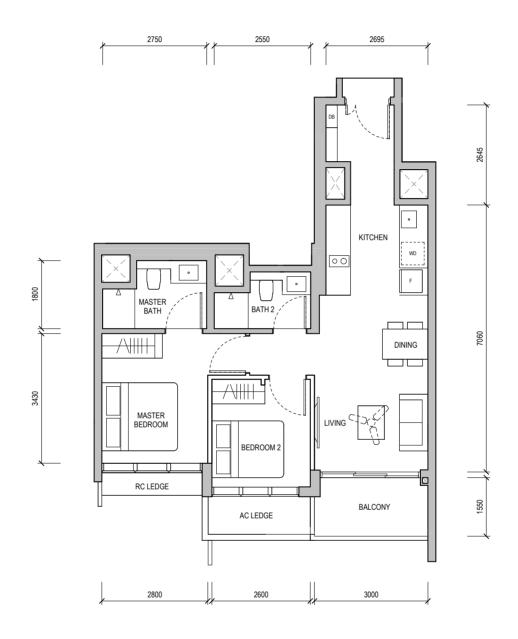



TYPE B2

68 sqm / 732 sqft

Block 36

#05-09, #06-09 & #13-09





WALL NOT ALLOWED TO BE HACKED OR ALTERED (INCLUDING BY WAY OF DRILLING) WALL THICKNESS IS 100MM-200MM (EXCLUDING FINISHES)

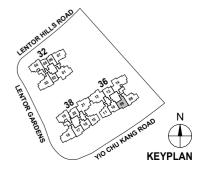
SERVICES VOID SPACE (EXCLUDED FROM STRATA AREA) RC LEDGE

REINFORCED CONCRETE LEDGE (EXCLUDED FROM STRATA AREA)

DB DISTRIBUTION BOARD

WD WASHER CUM DRYER

W&D WASHER AND DRYER F FRIDGE

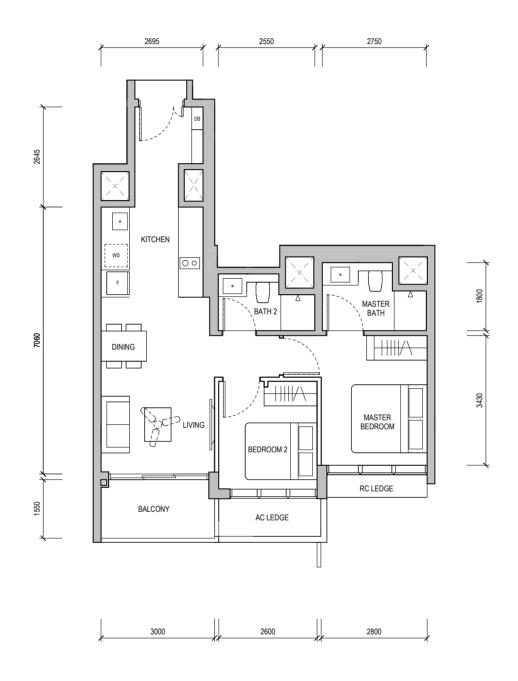


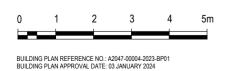
TYPE B2

68 sqm / 732 sqft

Block 38

#07-17 & #08-17





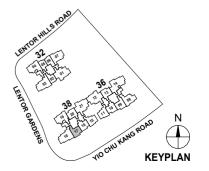
WALL NOT ALLOWED TO BE HACKED OR ALTERED (INCLUDING BY WAY OF DRILLING) WALL THICKNESS IS 100MM-200MM (EXCLUDING FINISHES)

SERVICES VOID SPACE (EXCLUDED FROM STRATA AREA)

REINFORCED CONCRETE LEDGE (EXCLUDED FROM STRATA AREA)

DB DISTRIBUTION BOARD WD WASHER CUM DRYER W&D WASHER AND DRYER F FRIDGE

WC WATER CLOSET

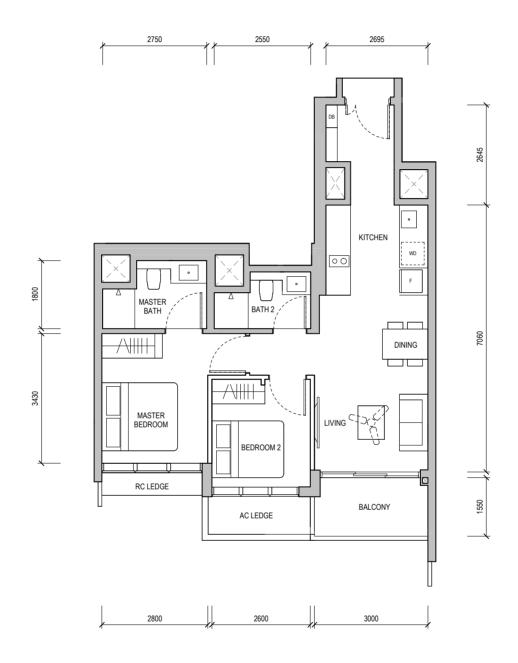


TYPE B2

68 sqm / 732 sqft

Block 36

#07-09 to #09-09





WALL NOT ALLOWED TO BE HACKED OR ALTERED (INCLUDING BY WAY OF DRILLING)
WALL THICKNESS IS 100MM-200MM (EXCLUDING FINISHES)

RC LEDGE REINFORG

SERVICES VOID SPACE (EXCLUDED FROM STRATA AREA)
REINFORCED CONCRETE LEDGE (EXCLUDED FROM STRATA AREA)

DB DISTRIBUTION BOARD WD WASHER CUM DRYER W&D WASHER AND DRYER F FRIDGE WC WATER CLOSET

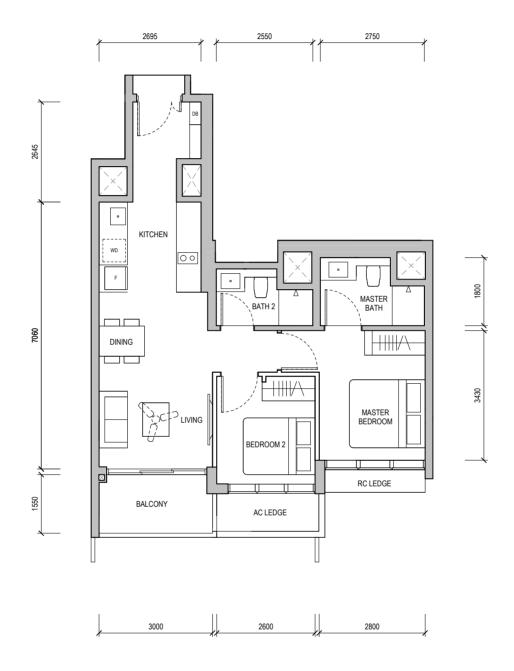
ENTOCHUKANE ROAD N

NOCHUKANE ROAD N

KEYPLAN

TYPE B2 68 sqm / 732 sqft

Block 38 #09-17



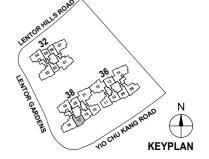


WALL NOT ALLOWED TO BE HACKED OR ALTERED (INCLUDING BY WAY OF DRILLING)
WALL THICKNESS IS 100MM-200MM (EXCLUDING FINISHES)

SERVICES VOID SPACE (EXCLUDED FROM STRATA AREA)

REINFORCED CONCRETE LEDGE (EXCLUDED FROM STRATA AREA)

DB DISTRIBUTION BOARD WD WASHER CUM DRYER W&D WASHER AND DRYER F FRIDGE WC WATER CLOSET

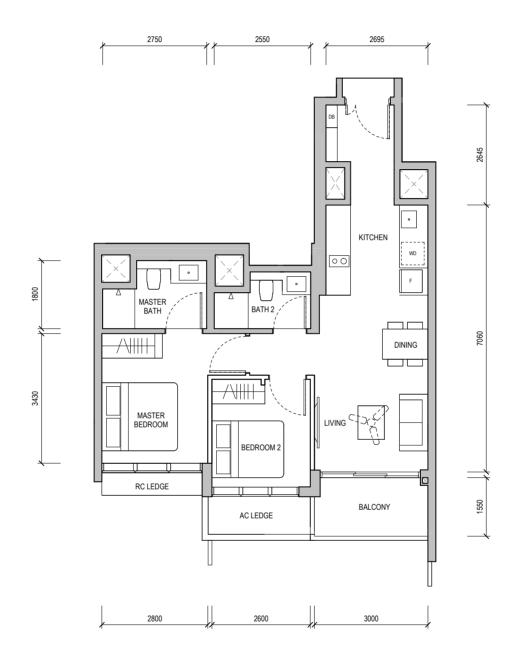


TYPE B2

68 sqm / 732 sqft

Block 36

#10-09, #11-09 & #16-09





WALL NOT ALLOWED TO BE HACKED OR ALTERED (INCLUDING BY WAY OF DRILLING) WALL THICKNESS IS 100MM-200MM (EXCLUDING FINISHES)

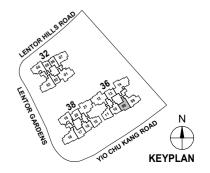
REINFORCED CONCRETE LEDGE (EXCLUDED FROM STRATA AREA)

SERVICES VOID SPACE (EXCLUDED FROM STRATA AREA)

DB DISTRIBUTION BOARD WD WASHER CUM DRYER W&D WASHER AND DRYER F FRIDGE WC WATER CLOSET

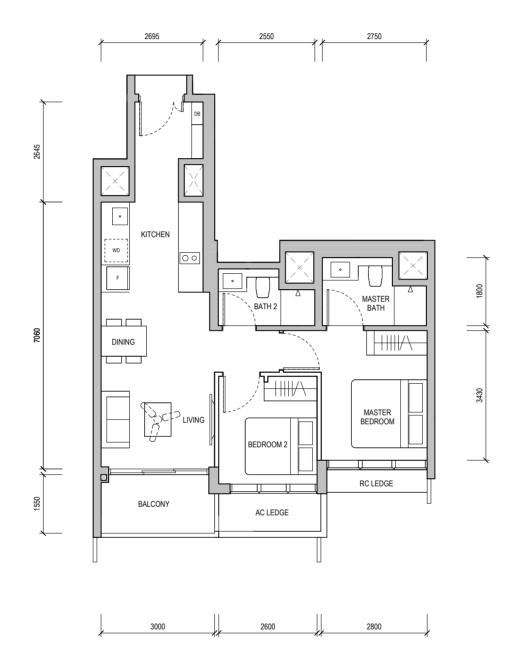
RC LEDGE

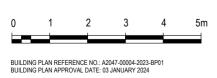
AREA INCLUDES AIR-CON (AC) LEDGE, BALCONY AND PRIVATE ENCLOSED SPACE (PES) WHERE APPLICABLE, PLEASE REFER TO THE KEYPLAN FOR ORIENTATION, ALL PLANS ARE SUBJECT TO CHANGE AS MAY BE REQUIRED OR APPROVED BY THE RELEVANT AUTHORITIES, FLOOR PLAN MEASUREMENTS ARE APPROXIMATE AND ARE SUBJECT TO FINAL SURVEY. CEILING FAN IS PROVIDED BY DEFAULT UNLESS OPTED OUT BY PURCHASER. THE BALCONY AND PES SHALL NOT BE ENCLOSED UNLESS WITH THE APPROVED BALCONY SCREEN.



TYPE B2 68 sqm / 732 sqft

Block 38 #13-17



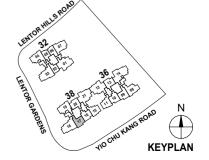


WALL NOT ALLOWED TO BE HACKED OR ALTERED (INCLUDING BY WAY OF DRILLING)
WALL THICKNESS IS 100MM-200MM (EXCLUDING FINISHES)

SERVICES VOID SPACE (EXCLUDED FROM STRATA AREA)

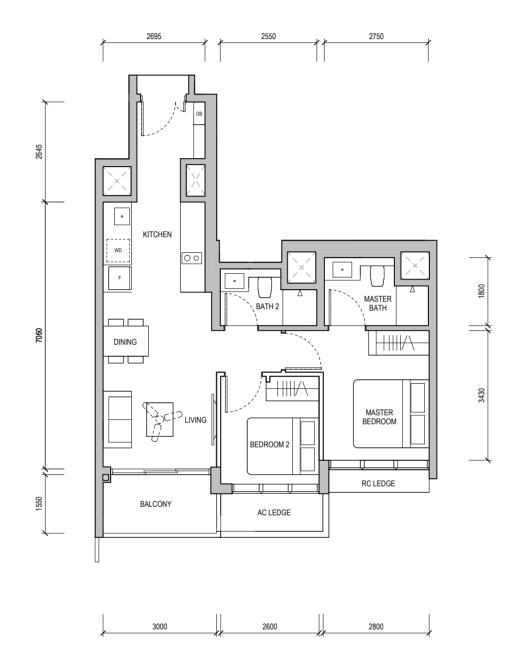
REINFORCED CONCRETE LEDGE (EXCLUDED FROM STRATA AREA)

DB DISTRIBUTION BOARD WD WASHER CUM DRYER W&D WASHER AND DRYER F FRIDGE WC WATER CLOSET



TYPE B2 68 sqm / 732 sqft

Block 38 #15-17



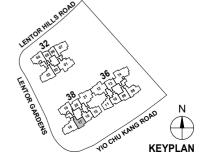


WALL NOT ALLOWED TO BE HACKED OR ALTERED (INCLUDING BY WAY OF DRILLING) WALL THICKNESS IS 100MM-200MM (EXCLUDING FINISHES)

SERVICES VOID SPACE (EXCLUDED FROM STRATA AREA)

RC LEDGE REINFORCED CONCRETE LEDGE (EXCLUDED FROM STRATA AREA)

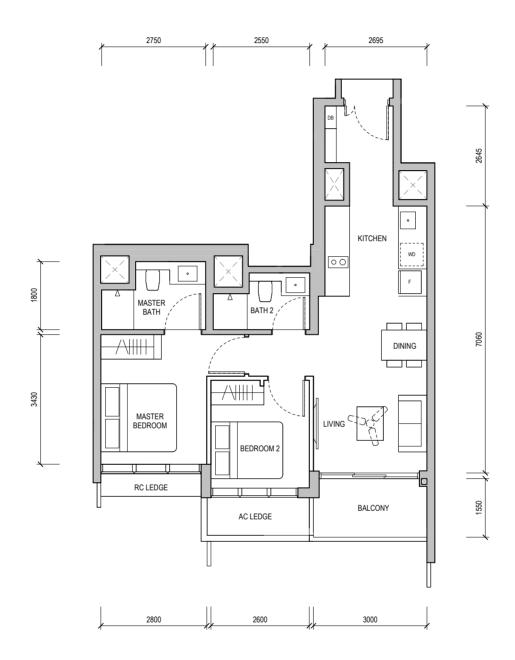
DB DISTRIBUTION BOARD WD WASHER CUM DRYER W&D WASHER AND DRYER F FRIDGE WC WATER CLOSET

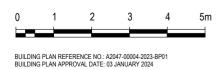


TYPE B2

68 sqm / 732 sqft

Block 36 #15-09





WALL NOT ALLOWED TO BE HACKED OR ALTERED (INCLUDING BY WAY OF DRILLING) WALL THICKNESS IS 100MM-200MM (EXCLUDING FINISHES)

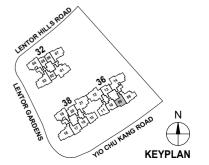
SERVICES VOID SPACE (EXCLUDED FROM STRATA AREA) REINFORCED CONCRETE LEDGE (EXCLUDED FROM STRATA AREA)

DB DISTRIBUTION BOARD

WD WASHER CUM DRYER

W&D WASHER AND DRYER F FRIDGE

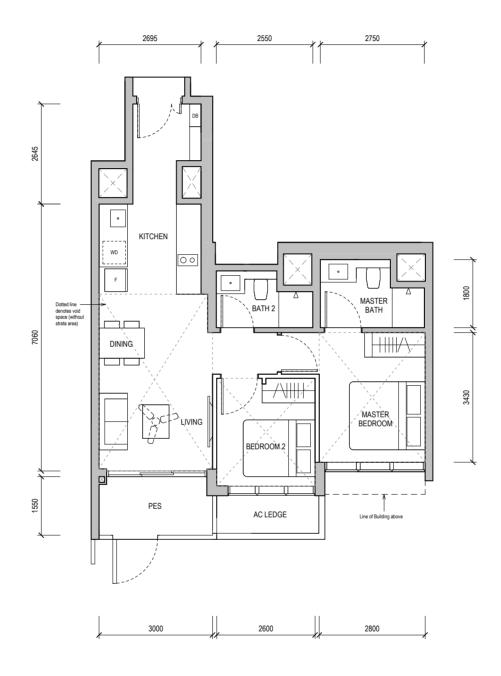
WC WATER CLOSET

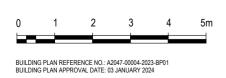


TYPE B2 (PES)

68 sqm / 732 sqft

Block 38 #01-17



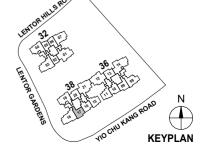


WALL NOT ALLOWED TO BE HACKED OR ALTERED (INCLUDING BY WAY OF DRILLING)
WALL THICKNESS IS 100MM-200MM (EXCLUDING FINISHES)

SERVICES VOID SPACE (EXCLUDED FROM STRATA AREA)

RC LEDGE REINFORCED CONCRETE LEDGE (EXCLUDED FROM STRATA AREA)

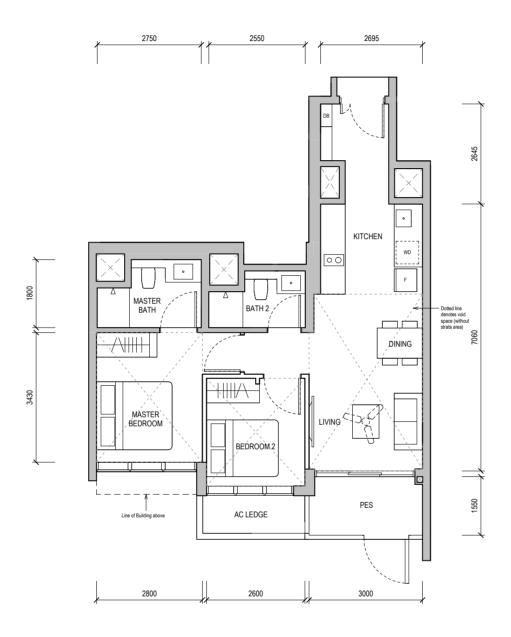
DB DISTRIBUTION BOARD WD WASHER CUM DRYER W&D WASHER AND DRYER F FRIDGE WC WATER CLOSET




TYPE B2 (PES)

68 sqm / 732 sqft

Block 36 #01-09





WALL NOT ALLOWED TO BE HACKED OR ALTERED (INCLUDING BY WAY OF DRILLING)
WALL THICKNESS IS 100MM-200MM (EXCLUDING FINISHES)

SERVICES VOID SPACE (EXCLUDED FROM STRATA AREA)

REINFORCED CONCRETE LEDGE (EXCLUDED FROM STRATA AREA)

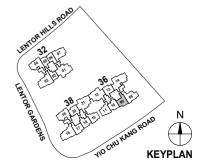
DB DISTRIBUTION BOARD

WD WASHER CUM DRYER

W&D WASHER AND DRYER F FRIDGE

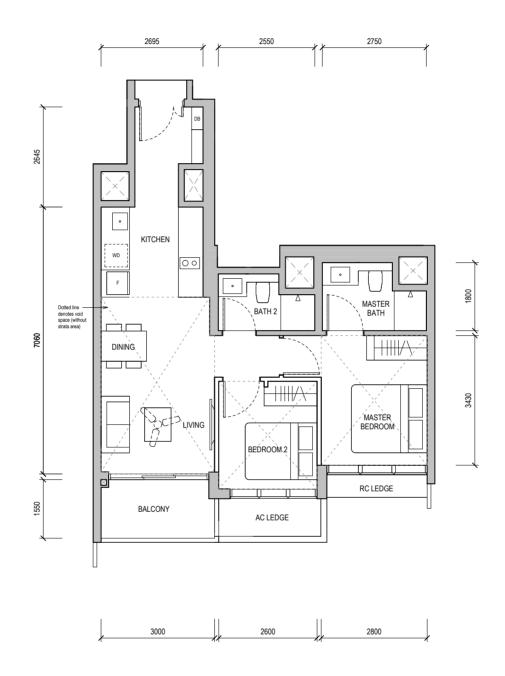
FRIDGE WC

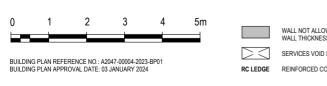
WC WATER CLOSET



TYPE B2 68 sqm / 732 sqft

Block 38 #17-17



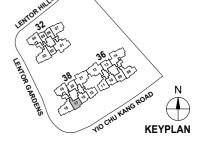


WALL NOT ALLOWED TO BE HACKED OR ALTERED (INCLUDING BY WAY OF DRILLING) WALL THICKNESS IS 100MM-200MM (EXCLUDING FINISHES)

SERVICES VOID SPACE (EXCLUDED FROM STRATA AREA)

REINFORCED CONCRETE LEDGE (EXCLUDED FROM STRATA AREA)

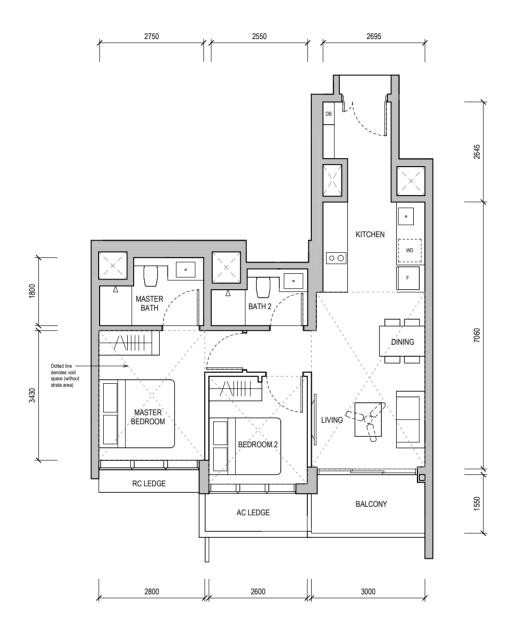
DB DISTRIBUTION BOARD WD WASHER CUM DRYER W&D WASHER AND DRYER F FRIDGE WC WATER CLOSET



TYPE B2

68 sqm / 732 sqft

Block 36 #17-09





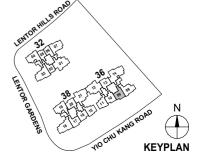
WALL NOT ALLOWED TO BE HACKED OR ALTERED (INCLUDING BY WAY OF DRILLING) WALL THICKNESS IS 100MM-200MM (EXCLUDING FINISHES)

REINFORCED CONCRETE LEDGE (EXCLUDED FROM STRATA AREA)

SERVICES VOID SPACE (EXCLUDED FROM STRATA AREA)

DB DISTRIBUTION BOARD WD WASHER CUM DRYER W&D WASHER AND DRYER F FRIDGE WC WATER CLOSE

E WC WATER CLOSET

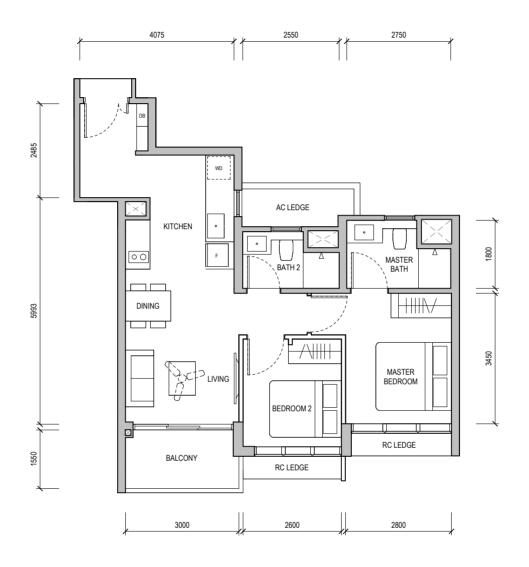


TYPE B3

68 sqm / 732 sqft

Block 38

#03-15 to #05-15 & #11-15 to #13-15





WALL NOT ALLOWED TO BE HACKED OR ALTERED (INCLUDING BY WAY OF DRILLING) WALL THICKNESS IS 100MM-200MM (EXCLUDING FINISHES)

SERVICES VOID SPACE (EXCLUDED FROM STRATA AREA)

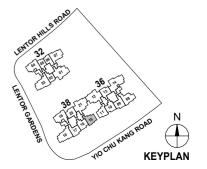
REINFORCED CONCRETE LEDGE (EXCLUDED FROM STRATA AREA)

DB DISTRIBUTION BOARD

WD WASHER CUM DRYER

W&D WASHER AND DRYER F FRIDGE

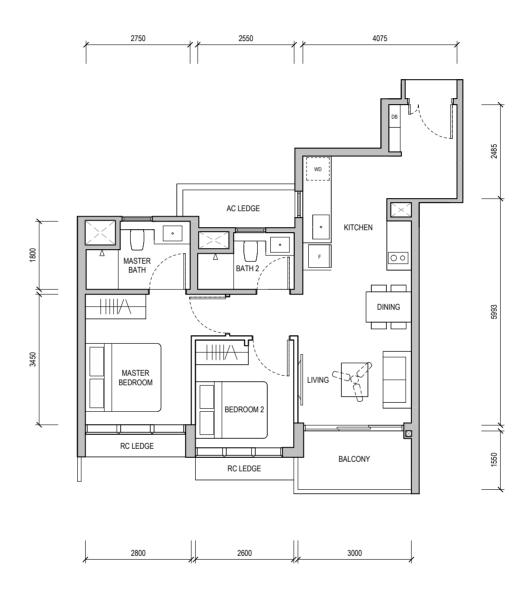
WC WATER CLOSET

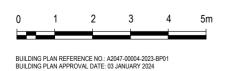


TYPE B3

68 sqm / 732 sqft

Block 36 #03-11





WALL NOT ALLOWED TO BE HACKED OR ALTERED (INCLUDING BY WAY OF DRILLING) WALL THICKNESS IS 100MM-200MM (EXCLUDING FINISHES)

RC LEDGE

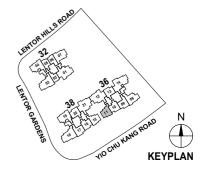
SERVICES VOID SPACE (EXCLUDED FROM STRATA AREA)

REINFORCED CONCRETE LEDGE (EXCLUDED FROM STRATA AREA)

DB DISTRIBUTION BOARD

WD WASHER CUM DRYER

W&D WASHER AND DRYER F FRIDGE

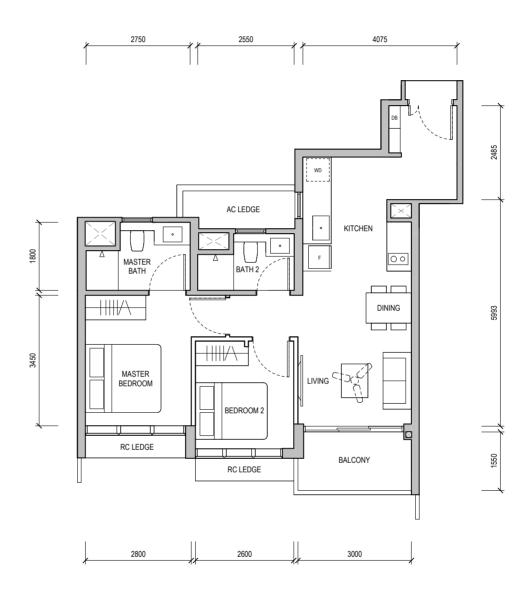



TYPE B3

68 sqm / 732 sqft

Block 36

#04-11 to #07-11 & #13-11





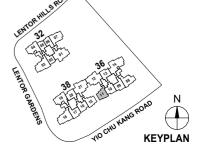
WALL NOT ALLOWED TO BE HACKED OR ALTERED (INCLUDING BY WAY OF DRILLING)
WALL THICKNESS IS 100MM-200MM (EXCLUDING FINISHES)

SERVICES VOID SPACE (EXCLUDED FROM STRATA AREA)

REINFORCED CONCRETE LEDGE (EXCLUDED FROM STRATA AREA)

DB DISTRIBUTION BOARD WD WASHER CUM DRYER W

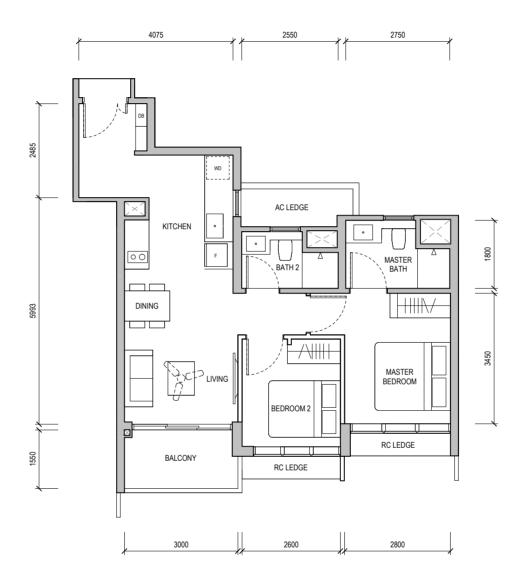
W&D WASHER AND DRYER F FRIDGE WC WATER CLOSET



TYPE B3

68 sqm / 732 sqft

Block 38 #06-15 & #10-15





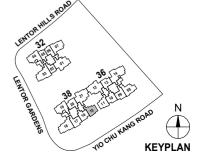
WALL NOT ALLOWED TO BE HACKED OR ALTERED (INCLUDING BY WAY OF DRILLING) WALL THICKNESS IS 100MM-200MM (EXCLUDING FINISHES)

REINFORCED CONCRETE LEDGE (EXCLUDED FROM STRATA AREA)

SERVICES VOID SPACE (EXCLUDED FROM STRATA AREA)

WC WATER CLOSET

DB DISTRIBUTION BOARD WD WASHER CUM DRYER W&D WASHER AND DRYER F FRIDGE

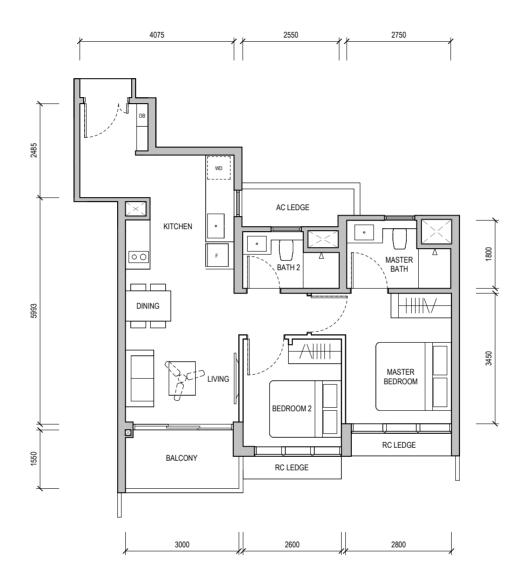


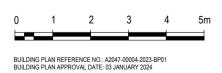
TYPE B3

68 sqm / 732 sqft

Block 38

#07-15 to #09-15 & #15-15





WALL NOT ALLOWED TO BE HACKED OR ALTERED (INCLUDING BY WAY OF DRILLING) WALL THICKNESS IS 100MM-200MM (EXCLUDING FINISHES)

SERVICES VOID SPACE (EXCLUDED FROM STRATA AREA)

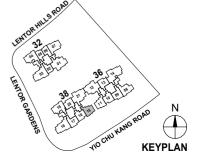
REINFORCED CONCRETE LEDGE (EXCLUDED FROM STRATA AREA)

DB DISTRIBUTION BOARD

WD WASHER CUM DRYER

W&D WASHER AND DRYER F FRIDGE

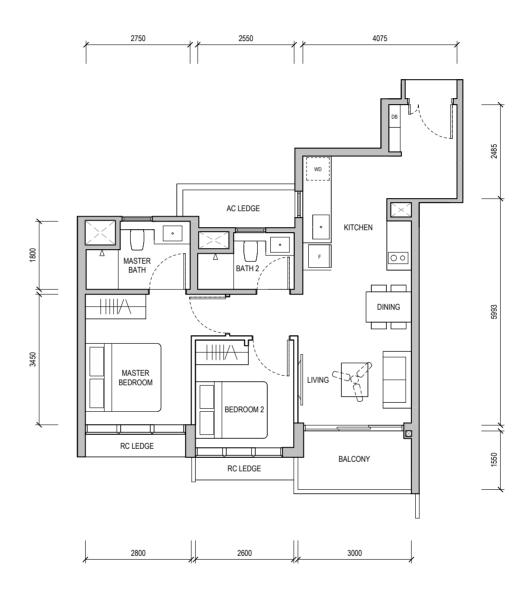
WC WATER CLOSET



TYPE B3

68 sqm / 732 sqft

Block 36 #08-11





WALL NOT ALLOWED TO BE HACKED OR ALTERED (INCLUDING BY WAY OF DRILLING) WALL THICKNESS IS 100MM-200MM (EXCLUDING FINISHES)

SERVICES VOID SPACE (EXCLUDED FROM STRATA AREA)

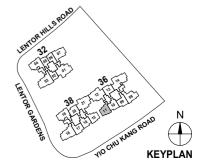
REINFORCED CONCRETE LEDGE (EXCLUDED FROM STRATA AREA)

DB DISTRIBUTION BOARD

WD WASHER CUM DRYER

W&D WASHER AND DRYER F FRIDGE

WC WATER CLOSET

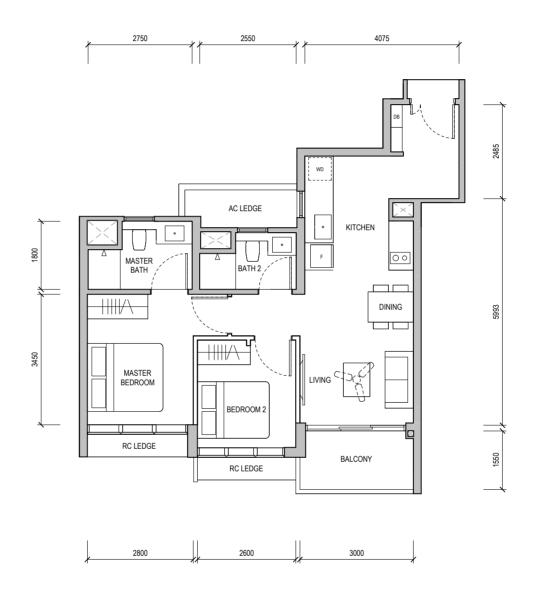


TYPE B3

68 sqm / 732 sqft

Block 36

#09-11, #10-11, #15-11 & #16-11





WALL NOT ALLOWED TO BE HACKED OR ALTERED (INCLUDING BY WAY OF DRILLING) WALL THICKNESS IS 100MM-200MM (EXCLUDING FINISHES)

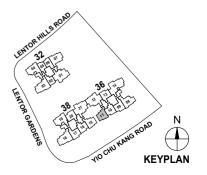
RC LEDGE

SERVICES VOID SPACE (EXCLUDED FROM STRATA AREA)

REINFORCED CONCRETE LEDGE (EXCLUDED FROM STRATA AREA)

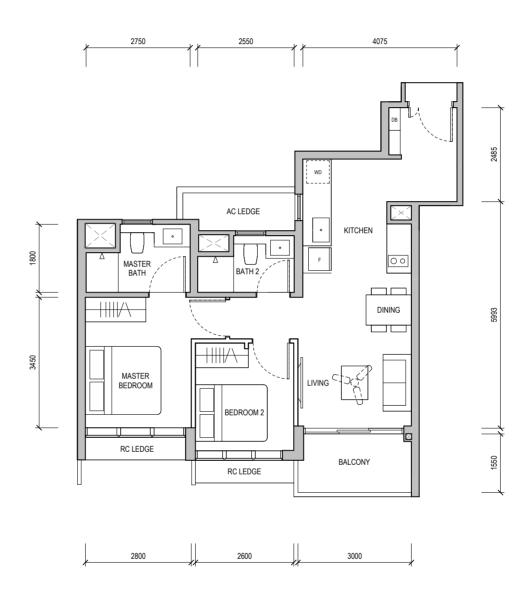
DB DISTRIBUTION BOARD WD WASHER CUM DRYER W&D WASHER AND DRYER F FRIDGE WC WATER CLOSET

AREA INCLUDES AIR-CON (AC) LEDGE, BALCONY AND PRIVATE ENCLOSED SPACE (PES) WHERE APPLICABLE: PLEASE REFER TO THE KEYPLAN FOR ORIENTATION. ALL PLANS ARE SUBJECT TO CHANGE AS MAY BE REQUIRED OR APPROVED BY THE RELEVANT AUTHORITIES. FLOOR PLAN MEASUREMENTS ARE APPROXIMATE AND ARE SUBJECT TO FINAL SURVEY. CEILING FAN IS PROVIDED BY DEFAULT UNLESS OPTED OUT BY PURCHASER. THE BALCONY AND PES SHALL NOT BE ENCLOSED UNLESS WITH THE APPROVED BALCONY SCREEN.



TYPE B3 68 sqm / 732 sqft

Block 36 #11-11



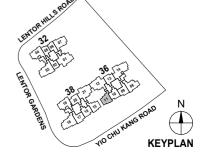


WALL NOT ALLOWED TO BE HACKED OR ALTERED (INCLUDING BY WAY OF DRILLING) WALL THICKNESS IS 100MM-200MM (EXCLUDING FINISHES)

SERVICES VOID SPACE (EXCLUDED FROM STRATA AREA)

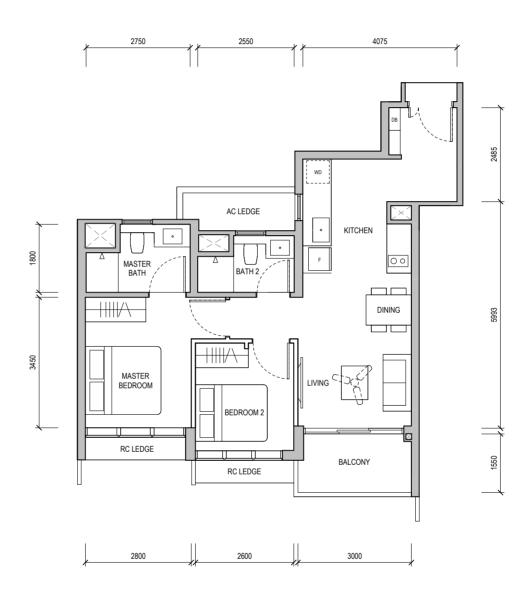
REINFORCED CONCRETE LEDGE (EXCLUDED FROM STRATA AREA)


DB DISTRIBUTION BOARD WD WASHER CUM DRYER W&D WASHER AND DRYER F FRIDGE WC WATER CLOSET



TYPE B3 68 sqm / 732 sqft

Block 36 #12-11





WALL NOT ALLOWED TO BE HACKED OR ALTERED (INCLUDING BY WAY OF DRILLING) WALL THICKNESS IS 100MM-200MM (EXCLUDING FINISHES)

SERVICES VOID SPACE (EXCLUDED FROM STRATA AREA)

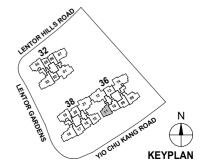
REINFORCED CONCRETE LEDGE (EXCLUDED FROM STRATA AREA)

DB DISTRIBUTION BOARD

WD WASHER CUM DRYER

W&D WASHER AND DRYER F FRIDGE

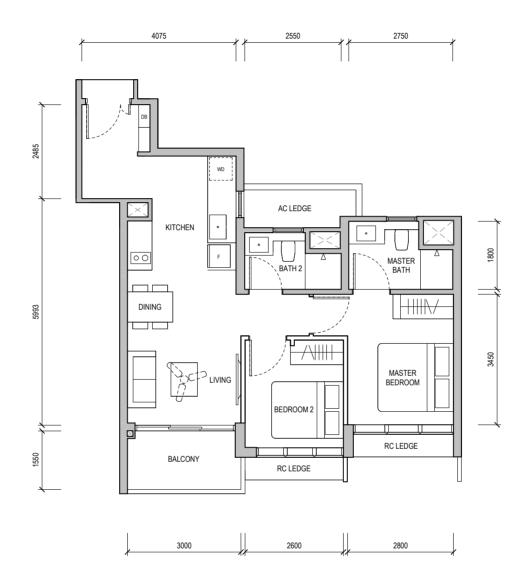
WC WATER CLOSET

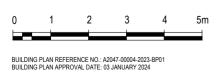


TYPE B3

68 sqm / 732 sqft

Block 38 #16-15





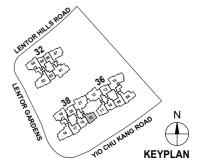
WALL NOT ALLOWED TO BE HACKED OR ALTERED (INCLUDING BY WAY OF DRILLING) WALL THICKNESS IS 100MM-200MM (EXCLUDING FINISHES)

REINFORCED CONCRETE LEDGE (EXCLUDED FROM STRATA AREA)

SERVICES VOID SPACE (EXCLUDED FROM STRATA AREA)

DB DISTRIBUTION BOARD WD WASHER CUM DRYER W&D WASHER AND DRYER F FRIDGE WC WATER CLOSET

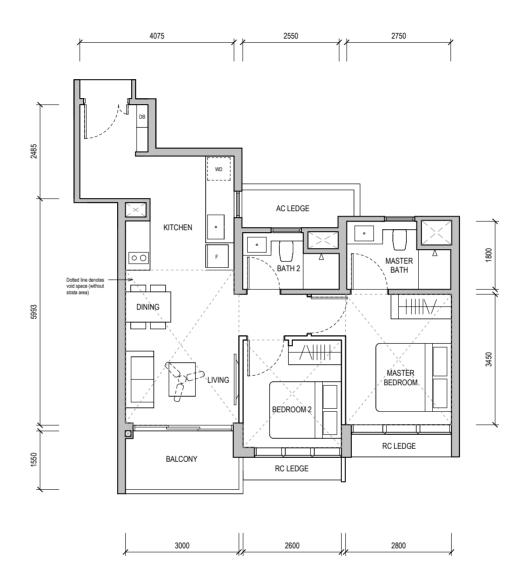
DISTRIBUTION BOARD WID WASHER COM DRYER W&D WASHER AND DRYER F FRIDGE WC WATER CLOSET



TYPE B3 68 sqm / 732 sqft

Diselent

Block 38 #17-15



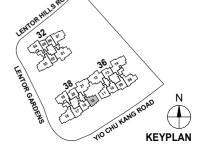


WALL NOT ALLOWED TO BE HACKED OR ALTERED (INCLUDING BY WAY OF DRILLING)
WALL THICKNESS IS 100MM-200MM (EXCLUDING FINISHES)

SERVICES VOID SPACE (EXCLUDED FROM STRATA AREA)

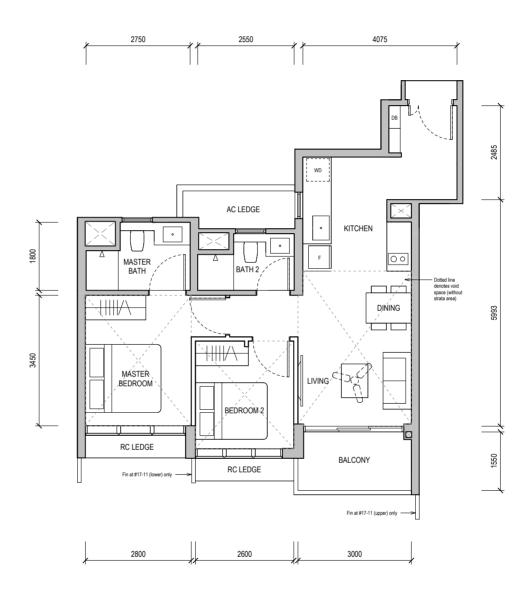
REINFORCED CONCRETE LEDGE (EXCLUDED FROM STRATA AREA)

DB DISTRIBUTION BOARD WD WASHER CUM DRYER W&D WASHER AND DRYER F FRIDGE WC WATER CLOSET



TYPE B3 68 sqm / 732 sqft

Block 36 #17-11





WALL NOT ALLOWED TO BE HACKED OR ALTERED (INCLUDING BY WAY OF DRILLING) WALL THICKNESS IS 100MM-200MM (EXCLUDING FINISHES)



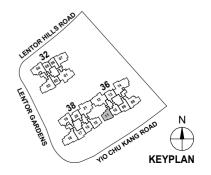
SERVICES VOID SPACE (EXCLUDED FROM STRATA AREA)

REINFORCED CONCRETE LEDGE (EXCLUDED FROM STRATA AREA)

DB DISTRIBUTION BOARD

WD WASHER CUM DRYER

W&D WASHER AND DRYER F FRIDGE

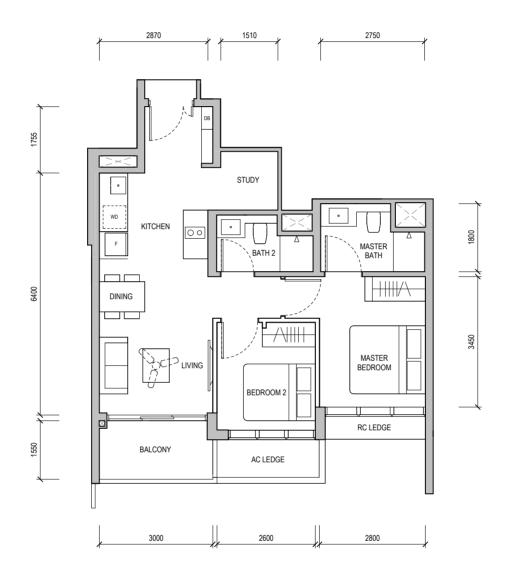


TYPE B4S

68 sqm / 732 sqft

Block 38

#03-16, #11-16 & #16-16





WALL NOT ALLOWED TO BE HACKED OR ALTERED (INCLUDING BY WAY OF DRILLING)
WALL THICKNESS IS 100MM-200MM (EXCLUDING FINISHES)

SERVICES VOID SPACE (EXCLUDED FROM STRATA AREA)

REINFORCED CONCRETE LEDGE (EXCLUDED FROM STRATA AREA)

DB DISTRIBUTION BOARD

WD WASHER CUM DRYER

W&D WASHER AND DRYER F FRIDGE

IDGE WC WATER CLOSET

ENTORMUS ROOM

SA CHARLES ROOM

AND CHARLES ROOM

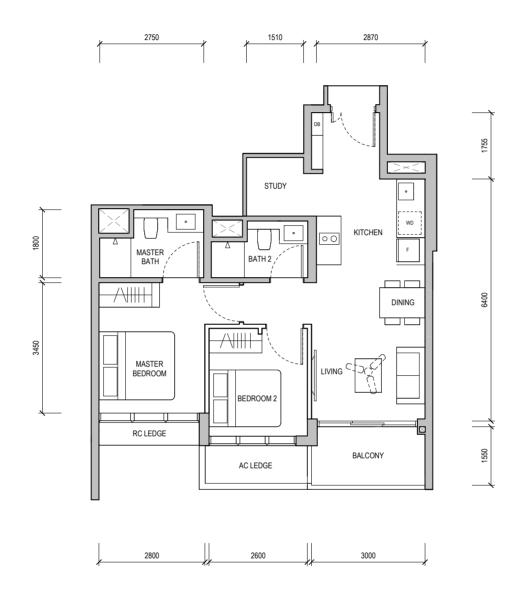
NO CHAR

TYPE B4S

68 sqm / 732 sqft

Block 36

#03-10 & #11-10





WALL NOT ALLOWED TO BE HACKED OR ALTERED (INCLUDING BY WAY OF DRILLING) WALL THICKNESS IS 100MM-200MM (EXCLUDING FINISHES)

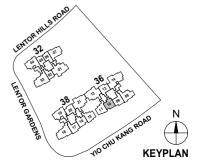
SERVICES VOID SPACE (EXCLUDED FROM STRATA AREA) RC LEDGE

REINFORCED CONCRETE LEDGE (EXCLUDED FROM STRATA AREA)

DB DISTRIBUTION BOARD

WD WASHER CUM DRYER

W&D WASHER AND DRYER F FRIDGE

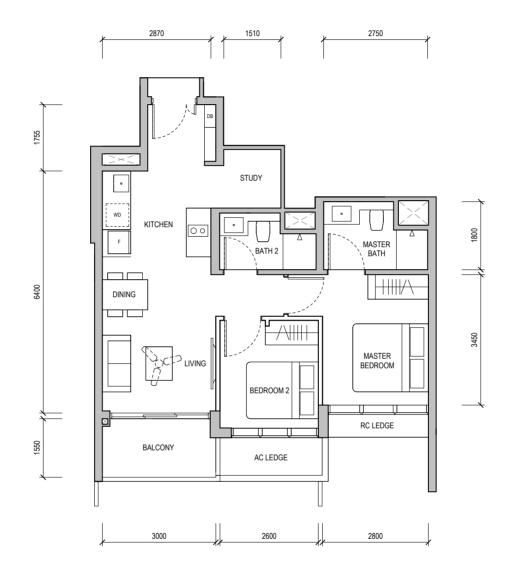


TYPE B4S

68 sqm / 732 sqft

Block 38

#04-16, #05-16, #12-16 & #13-16





WALL NOT ALLOWED TO BE HACKED OR ALTERED (INCLUDING BY WAY OF DRILLING) WALL THICKNESS IS 100MM-200MM (EXCLUDING FINISHES)

RC LEDGE

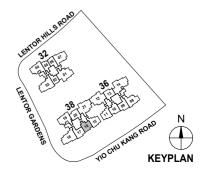
SERVICES VOID SPACE (EXCLUDED FROM STRATA AREA)

REINFORCED CONCRETE LEDGE (EXCLUDED FROM STRATA AREA)

DB DISTRIBUTION BOARD

WD WASHER CUM DRYER

W&D WASHER AND DRYER F FRIDGE

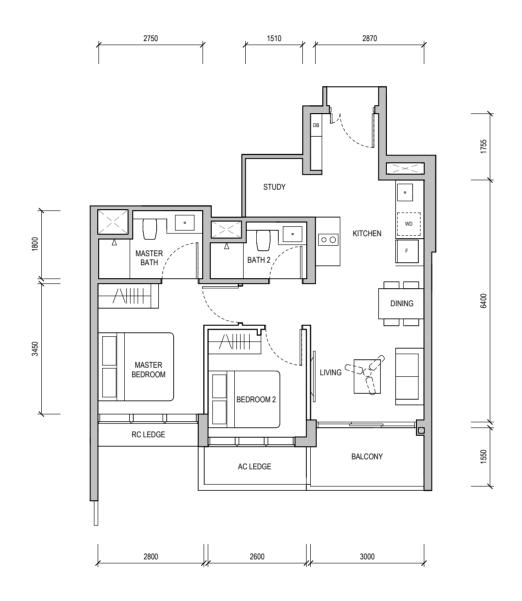



TYPE B4S

68 sqm / 732 sqft

Block 36

#04-10 & #12-10





WALL NOT ALLOWED TO BE HACKED OR ALTERED (INCLUDING BY WAY OF DRILLING) WALL THICKNESS IS 100MM-200MM (EXCLUDING FINISHES)

SERVICES VOID SPACE (EXCLUDED FROM STRATA AREA)

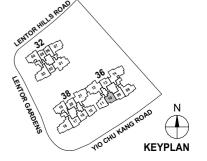
REINFORCED CONCRETE LEDGE (EXCLUDED FROM STRATA AREA)

DB DISTRIBUTION BOARD

WD WASHER CUM DRYER

W&D WASHER AND DRYER F FRIDGE

WC WATER CLOSET

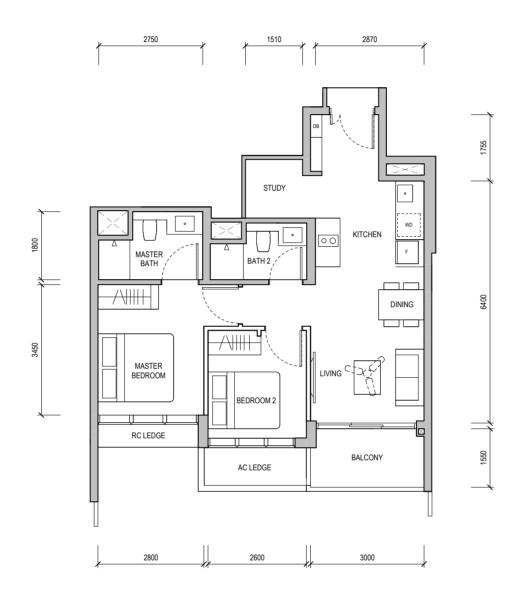


TYPE B4S

68 sqm / 732 sqft

Block 36

#05-10 & #13-10





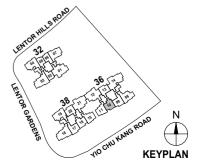
WALL NOT ALLOWED TO BE HACKED OR ALTERED (INCLUDING BY WAY OF DRILLING) WALL THICKNESS IS 100MM-200MM (EXCLUDING FINISHES)

SERVICES VOID SPACE (EXCLUDED FROM STRATA AREA)

DB DISTRIBUTION BOARD WD WASHER CUM DRYER W&D WASHER AND DRYER F FRIDGE WC WATER CLOS

GE WC WATER CLOSET

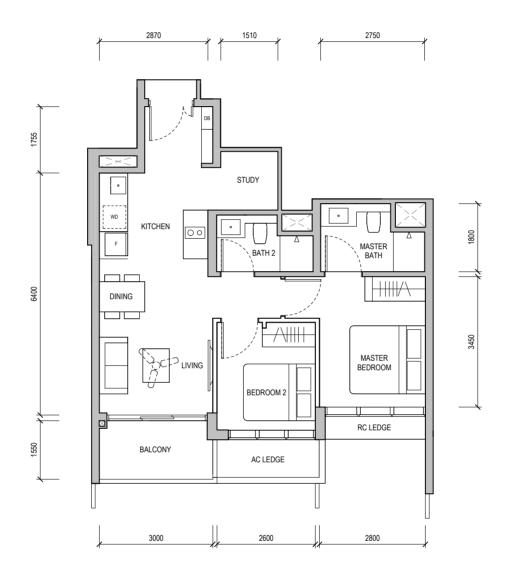
REINFORCED CONCRETE LEDGE (EXCLUDED FROM STRATA AREA)



TYPE B4S

68 sqm / 732 sqft

Block 38 #06-16



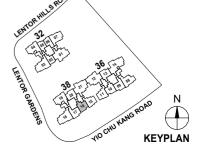


WALL NOT ALLOWED TO BE HACKED OR ALTERED (INCLUDING BY WAY OF DRILLING) WALL THICKNESS IS 100MM-200MM (EXCLUDING FINISHES)

SERVICES VOID SPACE (EXCLUDED FROM STRATA AREA)

REINFORCED CONCRETE LEDGE (EXCLUDED FROM STRATA AREA)

DB DISTRIBUTION BOARD WD WASHER CUM DRYER W&D WASHER AND DRYER F FRIDGE WC WATER CLOSET

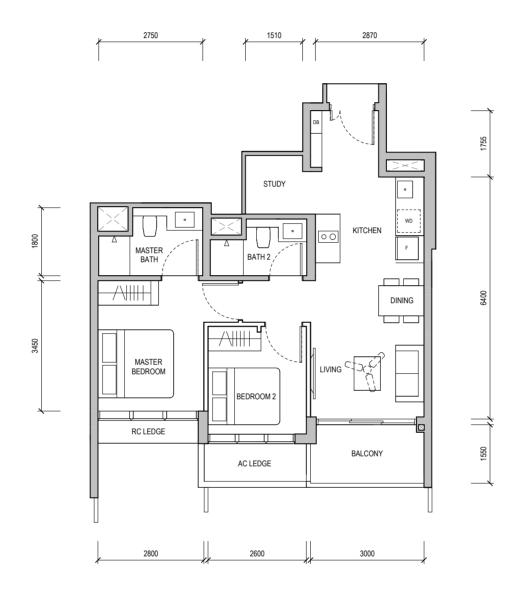



TYPE B4S

68 sqm / 732 sqft

Block 36

#06-10 to #08-10





WALL NOT ALLOWED TO BE HACKED OR ALTERED (INCLUDING BY WAY OF DRILLING) WALL THICKNESS IS 100MM-200MM (EXCLUDING FINISHES)



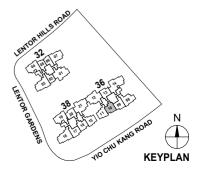
SERVICES VOID SPACE (EXCLUDED FROM STRATA AREA)

REINFORCED CONCRETE LEDGE (EXCLUDED FROM STRATA AREA)

DB DISTRIBUTION BOARD

WD WASHER CUM DRYER

W&D WASHER AND DRYER F FRIDGE

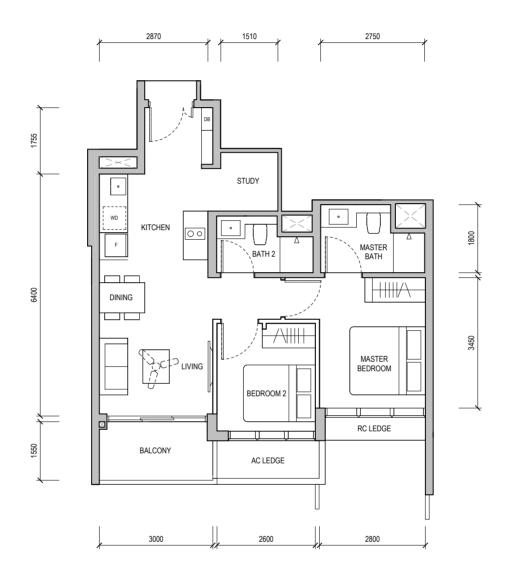



TYPE B4S

68 sqm / 732 sqft

Block 38

#07-16 & #08-16



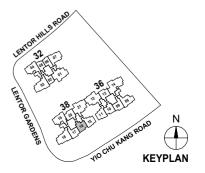


WALL NOT ALLOWED TO BE HACKED OR ALTERED (INCLUDING BY WAY OF DRILLING) WALL THICKNESS IS 100MM-200MM (EXCLUDING FINISHES)

SERVICES VOID SPACE (EXCLUDED FROM STRATA AREA)

RC LEDGE REINFORCED CONCRETE LEDGE (EXCLUDED FROM STRATA AREA)

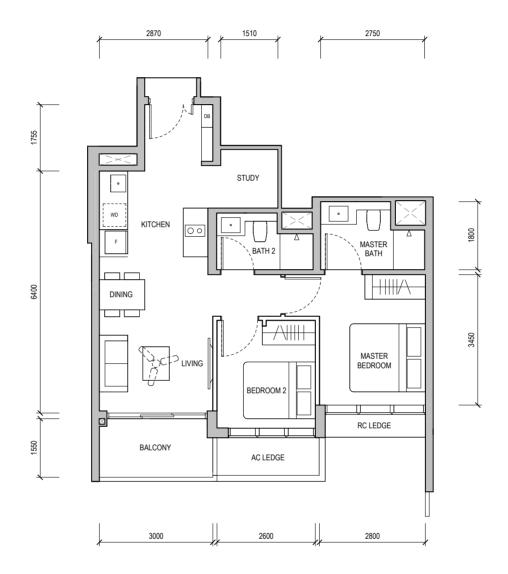
DB DISTRIBUTION BOARD WD WASHER CUM DRYER W&D WASHER AND DRYER F FRIDGE




TYPE B4S

68 sqm / 732 sqft

Block 38 #09-16 & #15-16





WALL NOT ALLOWED TO BE HACKED OR ALTERED (INCLUDING BY WAY OF DRILLING)
WALL THICKNESS IS 100MM-200MM (EXCLUDING FINISHES)

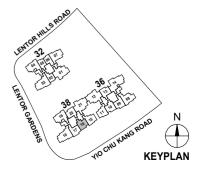
REINFORCED CONCRETE LEDGE (EXCLUDED FROM STRATA AREA)

SERVICES VOID SPACE (EXCLUDED FROM STRATA AREA)

DB DISTRIBUTION BOARD WD WASHER CUM DRYER W&D WASHER AND DRYER F FRIDGE WC WATER CLOSET

RC LEDGE

AREA INCLUDES AIR-CON (AC) LEDGE, BALCONY AND PRIVATE ENCLOSED SPACE (PES) WHERE APPLICABLE. PLEASE REFER TO THE KEYPLAN FOR ORIENTATION. ALL PLANS ARE SUBJECT TO CHANGE AS MAY BE REQUIRED OR APPROVED BY THE RELEVANT AUTHORITIES. FLOOR PLAN MEASUREMENTS ARE APPROXIMATE AND ARE SUBJECT TO FINAL SURVEY. CEILING FAN IS PROVIDED BY DEFAULT UNLESS OPTED OUT BY PURCHASER. THE BALCONY AND PES SHALL NOT BE ENCLOSED UNLESS WITH THE APPROVED BALCONY SCREEN.

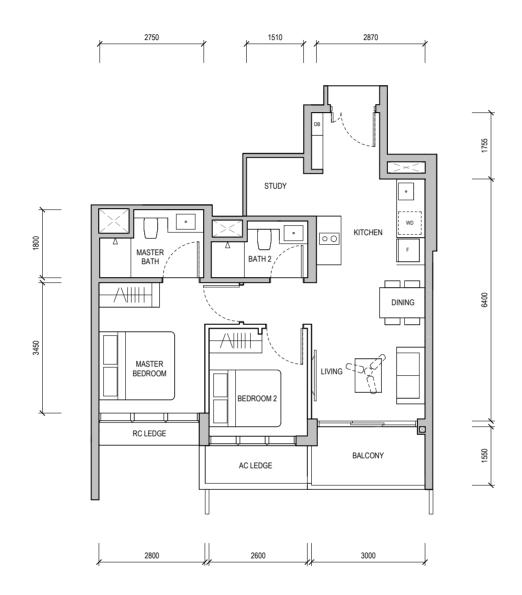


TYPE B4S

68 sqm / 732 sqft

Block 36

#09-10 & #15-10






WALL NOT ALLOWED TO BE HACKED OR ALTERED (INCLUDING BY WAY OF DRILLING) WALL THICKNESS IS 100MM-200MM (EXCLUDING FINISHES)

RC LEDGE

SERVICES VOID SPACE (EXCLUDED FROM STRATA AREA) REINFORCED CONCRETE LEDGE (EXCLUDED FROM STRATA AREA)

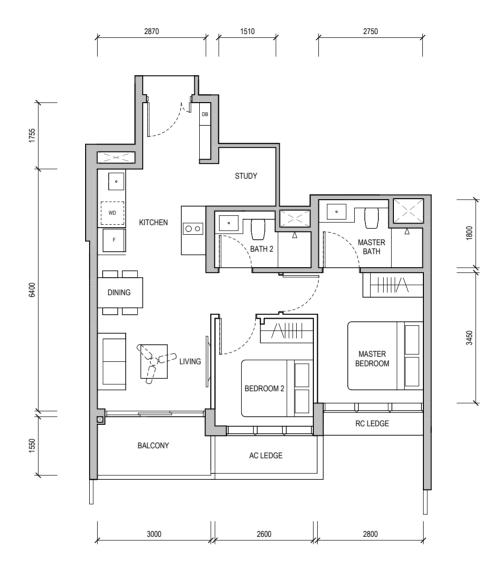
DB DISTRIBUTION BOARD WD WASHER CUM DRYER W&D WASHER AND DRYER F FRIDGE




TYPE B4S

68 sqm / 732 sqft

Block 38 #10-16





WALL NOT ALLOWED TO BE HACKED OR ALTERED (INCLUDING BY WAY OF DRILLING) WALL THICKNESS IS 100MM-200MM (EXCLUDING FINISHES)

SERVICES VOID SPACE (EXCLUDED FROM STRATA AREA)

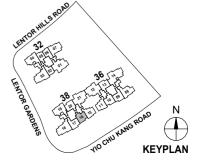
REINFORCED CONCRETE LEDGE (EXCLUDED FROM STRATA AREA)

DB DISTRIBUTION BOARD

WD WASHER CUM DRYER

W&D WASHER AND DRYER F FRIDGE

WC WATER CLOSET

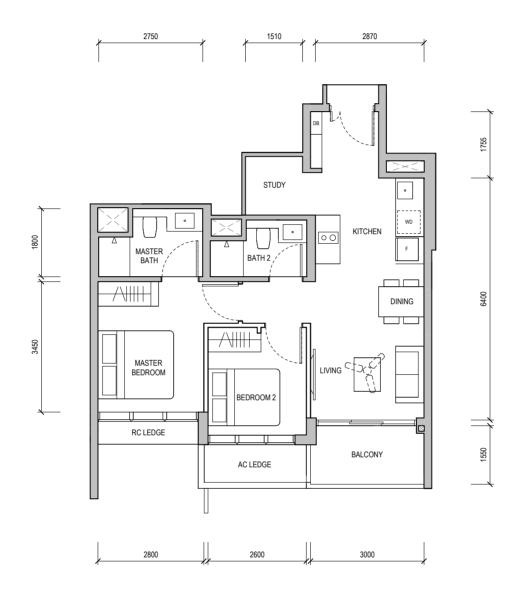


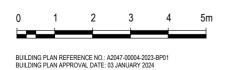
TYPE B4S

68 sqm / 732 sqft

Block 36

#10-10 & #16-10





WALL NOT ALLOWED TO BE HACKED OR ALTERED (INCLUDING BY WAY OF DRILLING) WALL THICKNESS IS 100MM-200MM (EXCLUDING FINISHES)

SERVICES VOID SPACE (EXCLUDED FROM STRATA AREA)

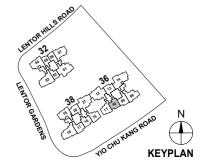
REINFORCED CONCRETE LEDGE (EXCLUDED FROM STRATA AREA)

DB DISTRIBUTION BOARD

WD WASHER CUM DRYER

W&D WASHER AND DRYER F FRIDGE

WC WATER CLOSET

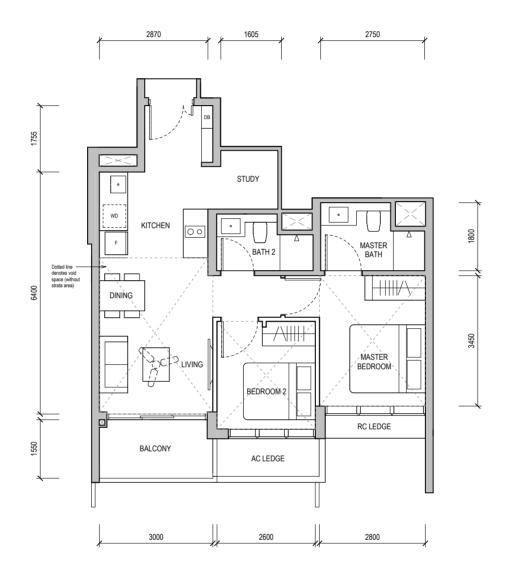


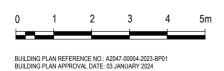
2-BEDROOM + STUDY

TYPE B4S

68 sqm / 732 sqft

Block 38 #17-16





WALL NOT ALLOWED TO BE HACKED OR ALTERED (INCLUDING BY WAY OF DRILLING)
WALL THICKNESS IS 100MM-200MM (EXCLUDING FINISHES)

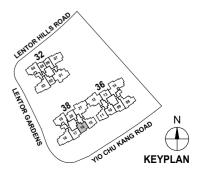
REINFORCED CONCRETE LEDGE (EXCLUDED FROM STRATA AREA)

SERVICES VOID SPACE (EXCLUDED FROM STRATA AREA)

DB DISTRIBUTION BOARD WD WASHER CUM DRYER W&D WASHER AND DRYER F FRIDGE WC WATER CLOSET

RC LEDGE

AREA INCLUDES AIR-CON (AC) LEDGE, BALCONY AND PRIVATE ENCLOSED SPACE (PES) WHERE APPLICABLE, PLEASE REFER TO THE KEYPLAN FOR ORIENTATION, ALL PLANS ARE SUBJECT TO CHANGE AS MAY BE REQUIRED OR APPROVED BY THE RELEVANT AUTHORITIES. FLOOR PLAN MEASUREMENTS ARE APPROXIMATE AND ARE SUBJECT TO FINAL SURVEY. CEILING FAN IS PROVIDED BY DEFAULT UNLESS OPTED OUT BY PURCHASER. THE BALCONY AND PES SHALL NOT BE ENCLOSED UNLESS WITH THE APPROVED BALCONY SCREEN.

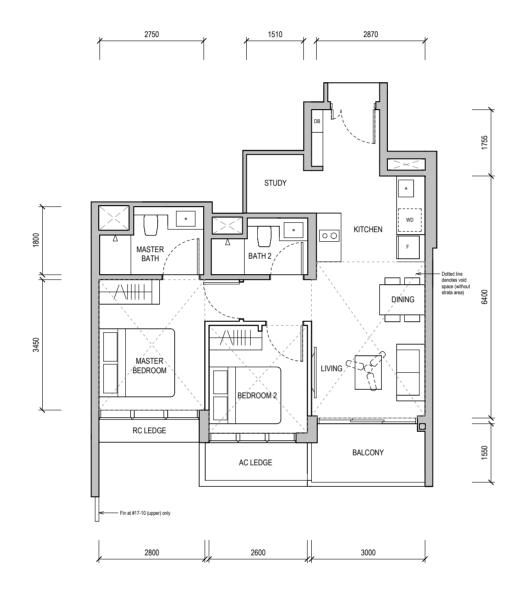



2-BEDROOM + STUDY

TYPE B4S

68 sqm / 732 sqft

Block 36 #17-10



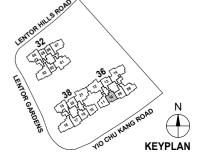


WALL NOT ALLOWED TO BE HACKED OR ALTERED (INCLUDING BY WAY OF DRILLING) WALL THICKNESS IS 100MM-200MM (EXCLUDING FINISHES)

REINFORCED CONCRETE LEDGE (EXCLUDED FROM STRATA AREA)

SERVICES VOID SPACE (EXCLUDED FROM STRATA AREA)

DB DISTRIBUTION BOARD WD WASHER CUM DRYER W&D WASHER AND DRYER F FRIDGE WC WATER CLOSET

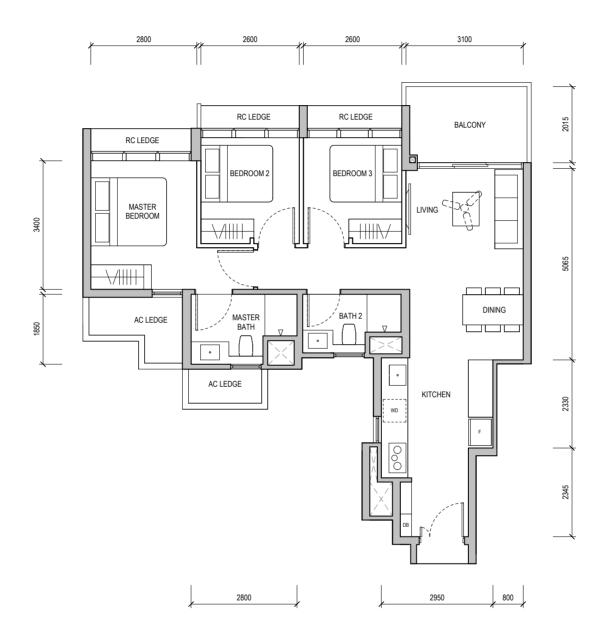


TYPE C3

87 sqm / 936 sqft

Block 38

#02-19, #03-19 & #11-19





WALL NOT ALL WALL THICKNI

WALL NOT ALLOWED TO BE HACKED OR ALTERED (INCLUDING BY WAY OF DRILLING) WALL THICKNESS IS 100MM-200MM (EXCLUDING FINISHES)

RC LEDGE

SERVICES VOID SPACE (EXCLUDED FROM STRATA AREA)

REINFORCED CONCRETE LEDGE (EXCLUDED FROM STRATA AREA)

DB DISTRIBUTION BOARD WD WASHER CUM DRYER W&D WASHER AND DRYER F FRIDGE

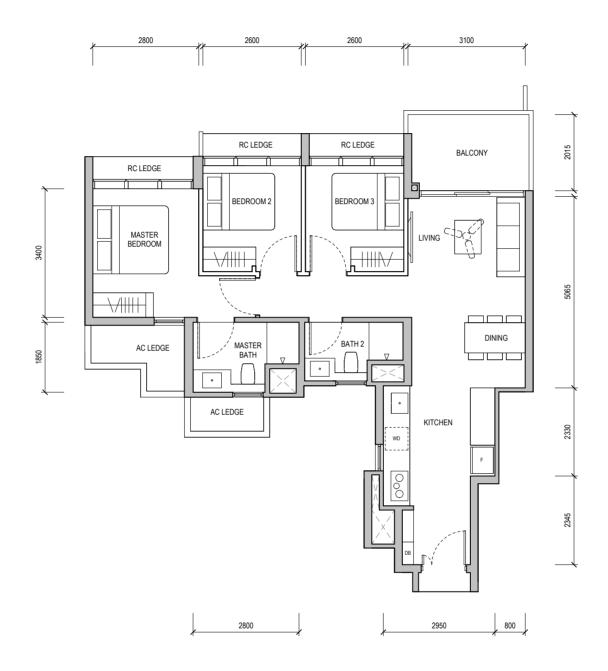
FRIDGE WC WATER CLOSET

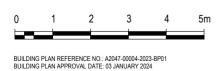
TYPE C3

87 sqm / 936 sqft

Block 38

#04-19, #05-19, #12-19 & #13-19





WALL NOT ALLOWED TO BE HACKED OR ALTERED (INCLUDING BY WAY OF DRILLING)
WALL THICKNESS IS 100MM-200MM (EXCLUDING FINISHES)

SERVICES VOID SPACE (EXCLUDED FROM STRATA AREA)

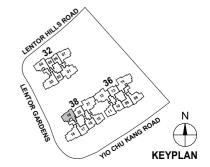
RC LEDGE REINFORCED CONCRETE LEDGE (EXCLUDED FROM STRATA AREA)

DB DISTRIBUTION BOARD

WD WASHER CUM DRYER

W&D WASHER AND DRYER F FRIDGE

F FRIDGE WC WATER CLOSET



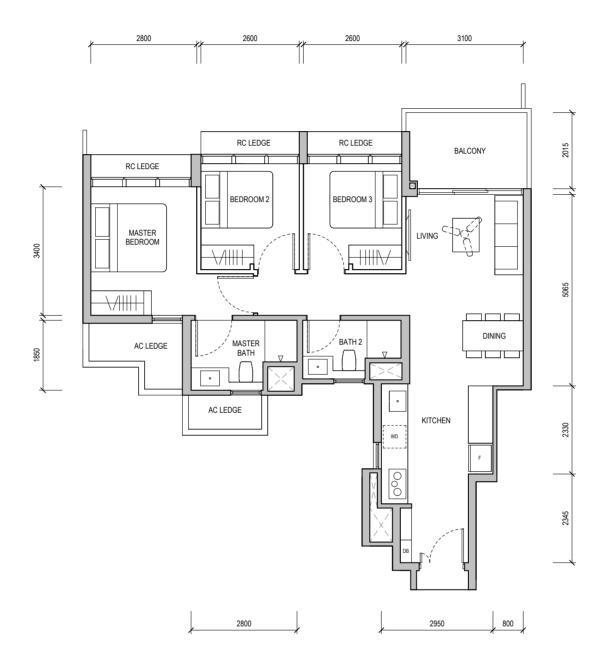
AREA INCLUDES AIR-CON (AC) LEDGE, BALCONY AND PRIVATE ENCLOSED SPACE (PES) WHERE APPLICABLE: PLEASE REFER TO THE KEYPLAN FOR ORIENTATION. ALL PLANS ARE SUBJECT TO CHANGE AS MAY BE REQUIRED OR APPROVED BY THE RELEVANT AUTHORITIES. FLOOR PLAN MEASUREMENTS ARE APPROXIMATE AND ARE SUBJECT TO FINAL SURVEY. CEILING FAN IS PROVIDED BY DEFAULT UNLESS OPTED OUT BY PURCHASER. THE BALCONY AND PES SHALL NOT BE ENCLOSED UNLESS WITH THE APPROVED BALCONY SCREEN.

TYPE C3

87 sqm / 936 sqft

Block 38

#06-19 to #08-19



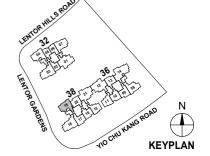


WALL NOT ALLOWED TO BE HACKED OR ALTERED (INCLUDING BY WAY OF DRILLING)
WALL THICKNESS IS 100MM-200MM (EXCLUDING FINISHES)

REINFORCED CONCRETE LEDGE (EXCLUDED FROM STRATA AREA)

SERVICES VOID SPACE (EXCLUDED FROM STRATA AREA)

DB DISTRIBUTION BOARD WD WASHER CUM DRYER W&D WASHER AND DRYER F FRIDGE WC WATER CLOSET

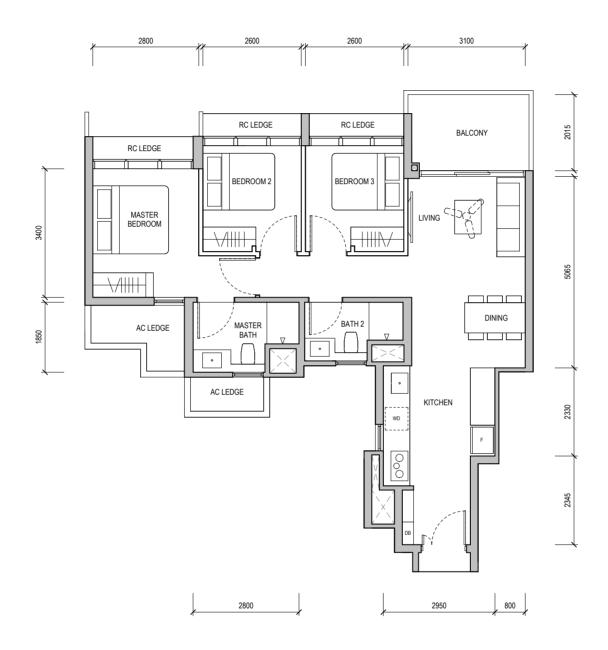


TYPE C3

87 sqm / 936 sqft

Block 38

#09-19, #10-19, #15-19 & #16-19



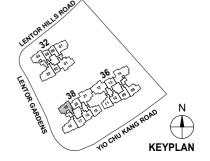


WALL NOT ALLOWED TO BE HACKED OR ALTERED (INCLUDING BY WAY OF DRILLING) WALL THICKNESS IS 100MM-200MM (EXCLUDING FINISHES)

REINFORCED CONCRETE LEDGE (EXCLUDED FROM STRATA AREA)

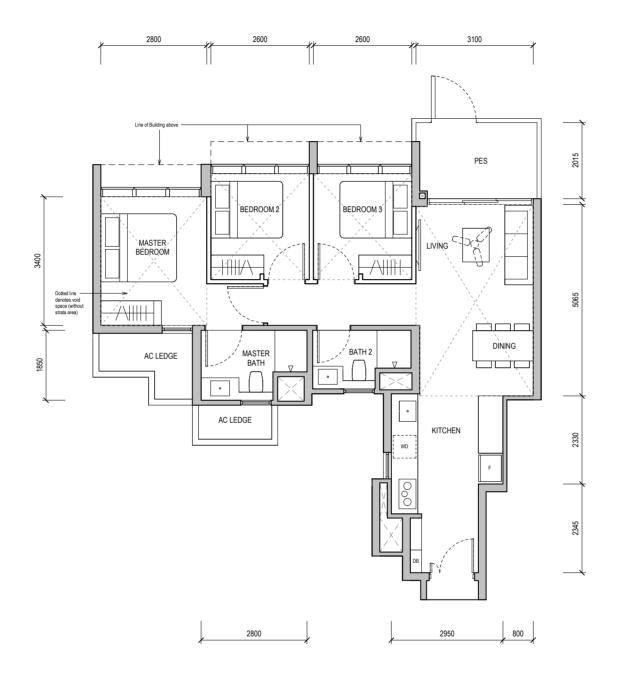
SERVICES VOID SPACE (EXCLUDED FROM STRATA AREA)

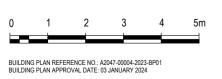
DB DISTRIBUTION BOARD WD WASHER CUM DRYER W&D WASHER AND DRYER F FRIDGE WC WATER CLOSET



TYPE C3 (PES) 87 sqm / 936 sqft

Block 38 #01-19





WALL NOT ALLOWED TO BE HACKED OR ALTERED (INCLUDING BY WAY OF DRILLING) WALL THICKNESS IS 100MM-200MM (EXCLUDING FINISHES)

SERVICES VOID SPACE (EXCLUDED FROM STRATA AREA)

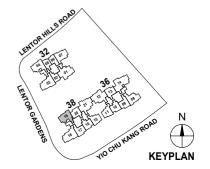
REINFORCED CONCRETE LEDGE (EXCLUDED FROM STRATA AREA)

DB DISTRIBUTION BOARD WD WASHER CUM DRYER W&D WASHER AND DRYER F FRIDGE

WC WATER CLOSET

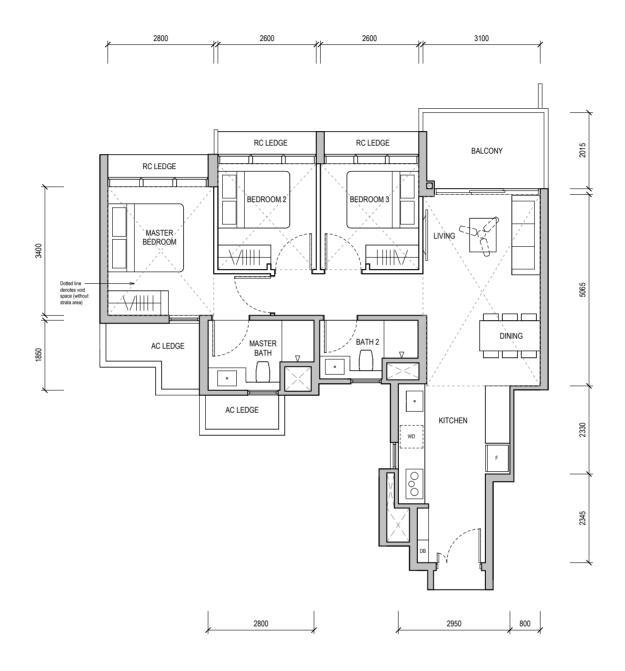
RC LEDGE

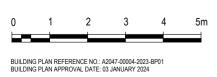
AREA INCLUDES AIR-CON (AC) LEDGE, BALCONY AND PRIVATE ENCLOSED SPACE (PES) WHERE APPLICABLE: PLEASE REFER TO THE KEYPLAN FOR ORIENTATION. ALL PLANS ARE SUBJECT TO CHANGE AS MAY BE REQUIRED OR APPROVED BY THE RELEVANT AUTHORITIES. FLOOR PLAN MEASUREMENTS ARE APPROXIMATE AND ARE SUBJECT TO FINAL SURVEY. CEILING FAN IS PROVIDED BY DEFAULT UNLESS OPTED OUT BY PURCHASER. THE BALCONY AND PES SHALL NOT BE ENCLOSED UNLESS WITH THE APPROVED BALCONY SCREEN.



TYPE C3 87 sqm / 936 sqft

Block 38 #17-19



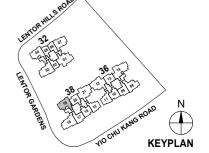


WALL NOT ALLOWED TO BE HACKED OR ALTERED (INCLUDING BY WAY OF DRILLING)
WALL THICKNESS IS 100MM-200MM (EXCLUDING FINISHES)

SERVICES VOID SPACE (EXCLUDED FROM STRATA AREA)

REINFORCED CONCRETE LEDGE (EXCLUDED FROM STRATA AREA)

DB DISTRIBUTION BOARD WD WASHER CUM DRYER W&D WASHER AND DRYER F FRIDGE WC WATER CLOSET

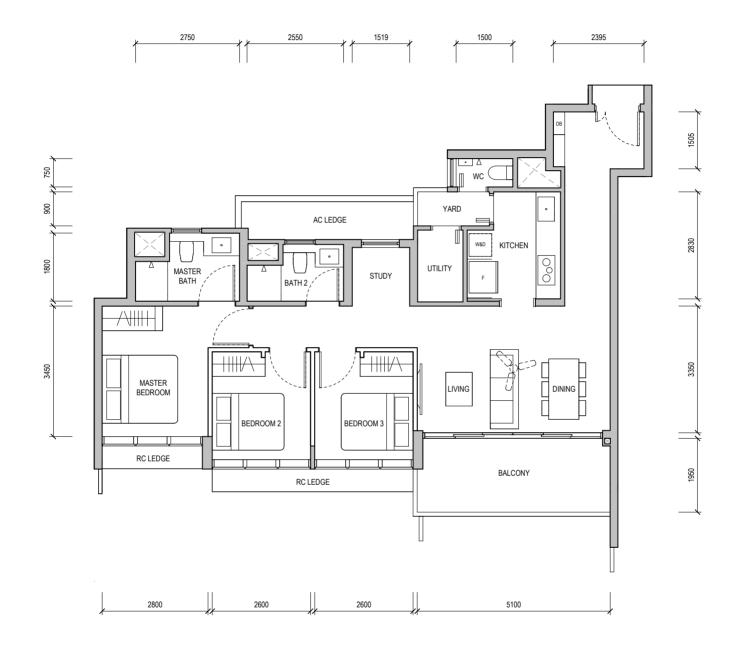



TYPE C5P

104 sqm / 1,119 sqft

Block 38

#03-18, #04-18 & #11-18 to #13-18





WALL NOT ALLOWED TO BE HACKED OR ALTERED (INCLUDING BY WAY OF DRILLING)
WALL THICKNESS IS 100MM-200MM (EXCLUDING FINISHES)

SERVICES VOID SPACE (EXCLUDED FROM STRATA AREA)

REINFORCED CONCRETE LEDGE (EXCLUDED FROM STRATA AREA)

DB DISTRIBUTION BOARD

WD WASHER CUM DRYER

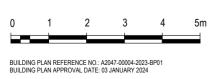
W&D WASHER AND DRYER F FRIDGE

FRIDGE WC WATER CLOSET

TYPE C5P 104 sqm / 1,119 sqft

Block 38 #05-18







WALL NOT ALLOWED TO BE HACKED OR ALTERED (INCLUDING BY WAY OF DRILLING) WALL THICKNESS IS 100MM-200MM (EXCLUDING FINISHES)



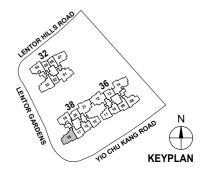
SERVICES VOID SPACE (EXCLUDED FROM STRATA AREA)

REINFORCED CONCRETE LEDGE (EXCLUDED FROM STRATA AREA)

DB DISTRIBUTION BOARD

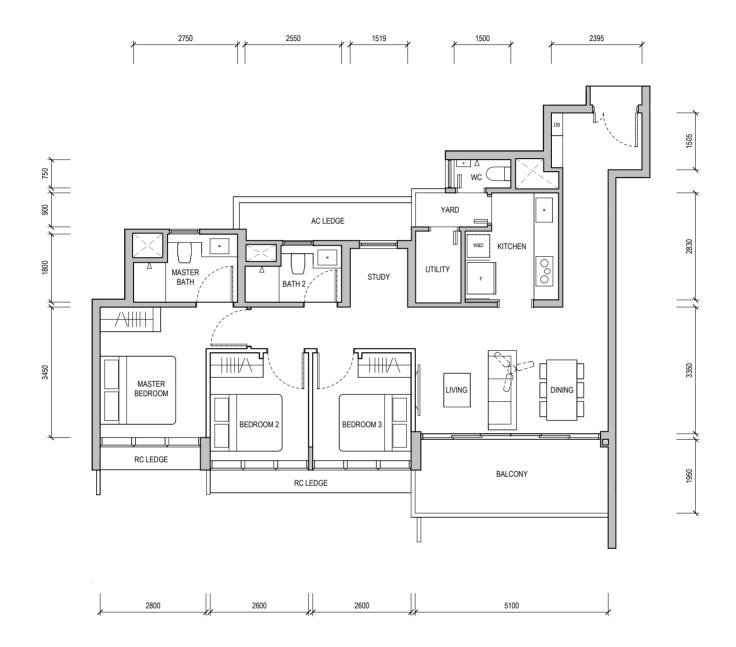
WD WASHER CUM DRYER

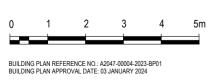
W&D WASHER AND DRYER F FRIDGE



TYPE C5P 104 sqm / 1,119 sqft

Block 38 #06-18







WALL NOT ALLOWED TO BE HACKED OR ALTERED (INCLUDING BY WAY OF DRILLING) WALL THICKNESS IS 100MM-200MM (EXCLUDING FINISHES)



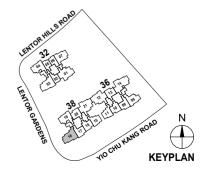
SERVICES VOID SPACE (EXCLUDED FROM STRATA AREA)

REINFORCED CONCRETE LEDGE (EXCLUDED FROM STRATA AREA)

DB DISTRIBUTION BOARD

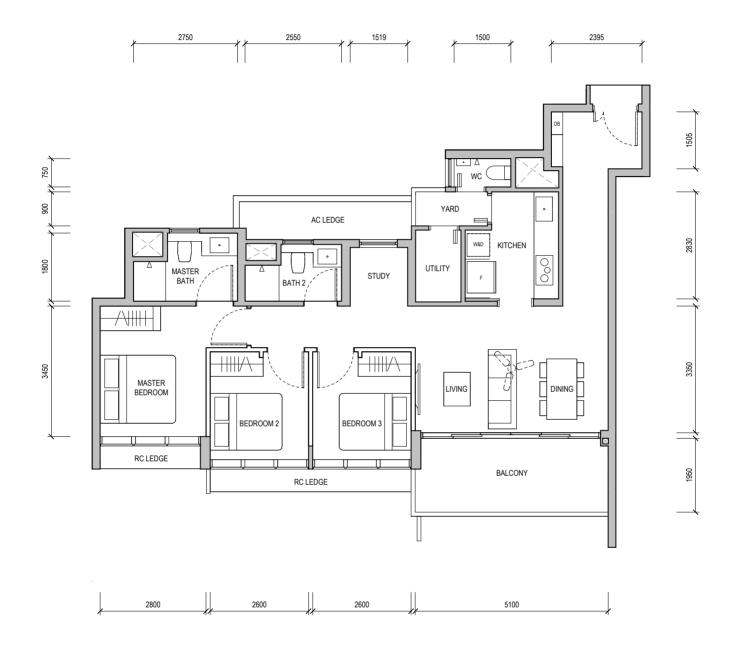
WD WASHER CUM DRYER

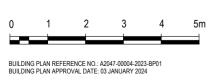
W&D WASHER AND DRYER F FRIDGE



TYPE C5P 104 sqm / 1,119 sqft

Block 38 #07-18





WALL NOT ALLOWED TO BE HACKED OR ALTERED (INCLUDING BY WAY OF DRILLING) WALL THICKNESS IS 100MM-200MM (EXCLUDING FINISHES)



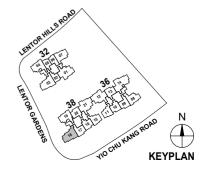
SERVICES VOID SPACE (EXCLUDED FROM STRATA AREA)

REINFORCED CONCRETE LEDGE (EXCLUDED FROM STRATA AREA)

DB DISTRIBUTION BOARD

WD WASHER CUM DRYER

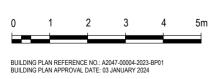
W&D WASHER AND DRYER F FRIDGE



TYPE C5P 104 sqm / 1,119 sqft

Block 38 #08-18





WALL NOT ALLOWED TO BE HACKED OR ALTERED (INCLUDING BY WAY OF DRILLING) WALL THICKNESS IS 100MM-200MM (EXCLUDING FINISHES)

RC LEDGE

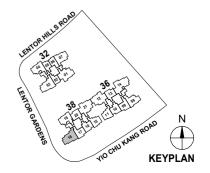
SERVICES VOID SPACE (EXCLUDED FROM STRATA AREA)

REINFORCED CONCRETE LEDGE (EXCLUDED FROM STRATA AREA)

DB DISTRIBUTION BOARD

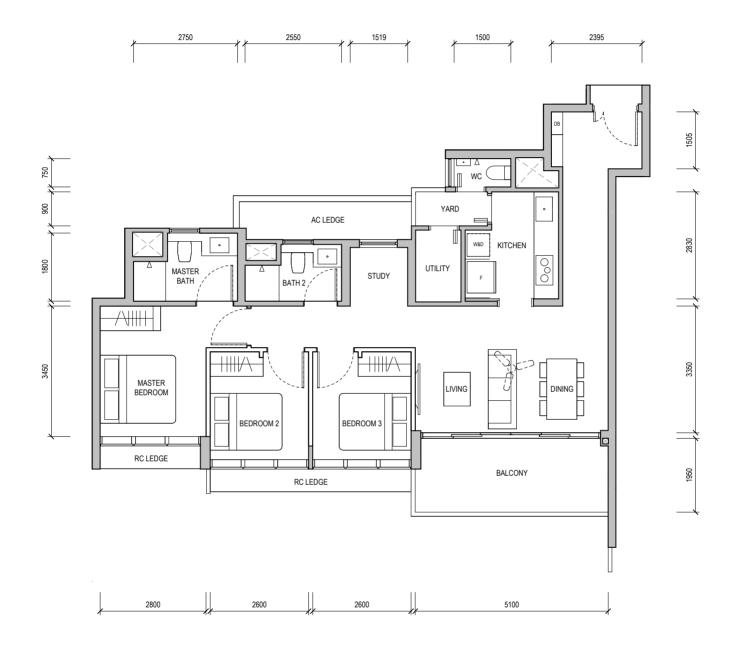
WD WASHER CUM DRYER

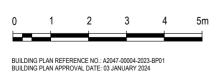
W&D WASHER AND DRYER F FRIDGE



TYPE C5P 104 sqm / 1,119 sqft

Block 38 #09-18 & #15-18





WALL NOT ALLOWED TO BE HACKED OR ALTERED (INCLUDING BY WAY OF DRILLING)
WALL THICKNESS IS 100MM-200MM (EXCLUDING FINISHES)

REINFORCED CONCRETE LEDGE (EXCLUDED FROM STRATA AREA)

SERVICES VOID SPACE (EXCLUDED FROM STRATA AREA)

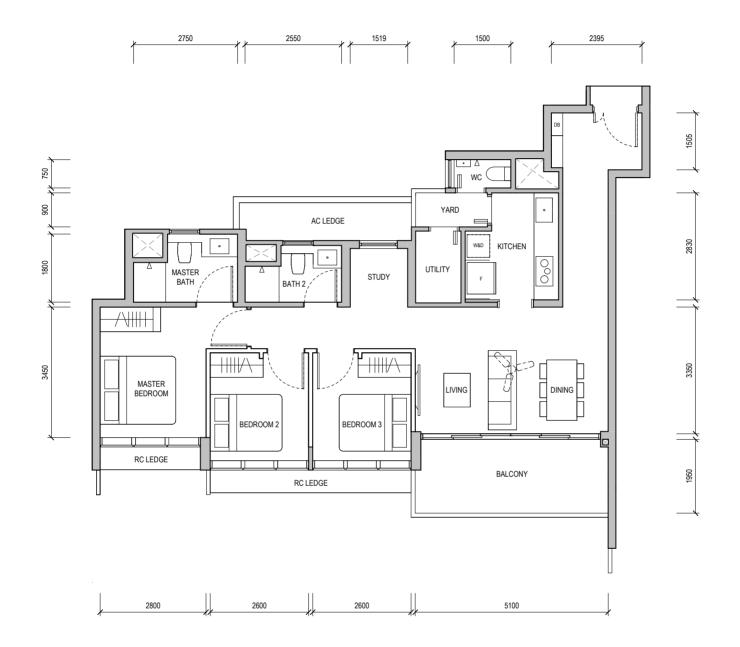
DB DISTRIBUTION BOARD WD WASHER CUM DRYER W&D WASHER AND DRYER F FRIDGE WC WATER CLOSET

LEMINO ROAD TO THE THE ROAD TO THE ROAD TO

KEYPLAN

TYPE C5P 104 sqm / 1,119 sqft

Block 38 #10-18





WD WASHER CUM DRYER

DB DISTRIBUTION BOARD

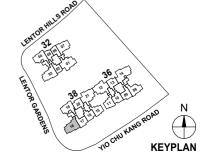
WALL NOT ALLOWED TO BE HACKED OR ALTERED (INCLUDING BY WAY OF DRILLING)
WALL THICKNESS IS 100MM-200MM (EXCLUDING FINISHES)

REINFORCED CONCRETE LEDGE (EXCLUDED FROM STRATA AREA)

SERVICES VOID SPACE (EXCLUDED FROM STRATA AREA)

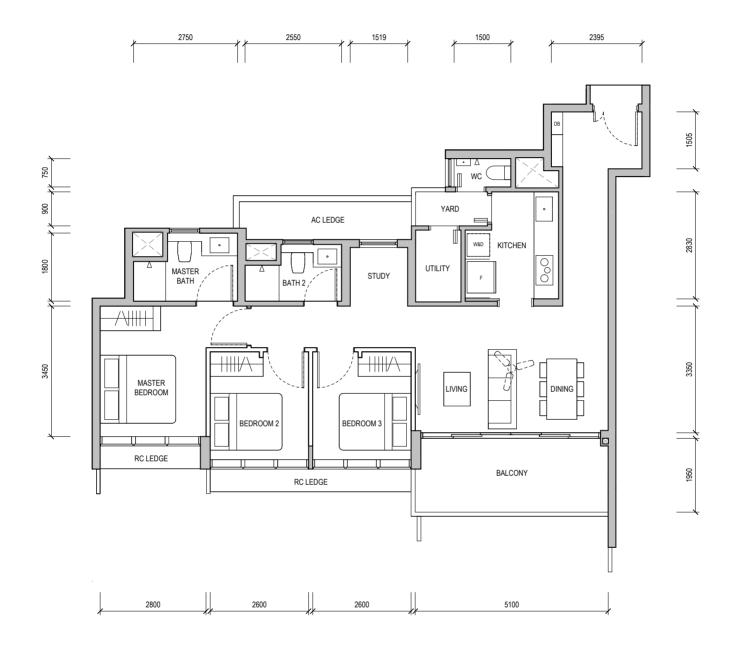
W&D WASHER AND DRYER F FRIDGE WC WATER CLOSET

AREA INCLUDES AIR-CON (AC) LEDGE, BALCONY AND PRIVATE ENCLOSED SPACE (PES) WHERE APPLICABLE: PLEASE REFER TO THE KEYPLAN FOR ORIENTATION. ALL PLANS ARE SUBJECT TO CHANGE AS MAY BE REQUIRED OR APPROVED BY THE RELEVANT AUTHORITIES. FLOOR PLAN MEASUREMENTS ARE APPROXIMATE AND ARE SUBJECT TO FINAL SURVEY. CEILING FAN IS PROVIDED BY DEFAULT UNLESS OPTED OUT BY PURCHASER. THE BALCONY AND PES SHALL NOT BE ENCLOSED UNLESS WITH THE APPROVED BALCONY SCREEN.



TYPE C5P 104 sqm / 1,119 sqft

Block 38 #16-18





WALL NOT ALLOWED TO BE HACKED OR ALTERED (INCLUDING BY WAY OF DRILLING)
WALL THICKNESS IS 100MM-200MM (EXCLUDING FINISHES)

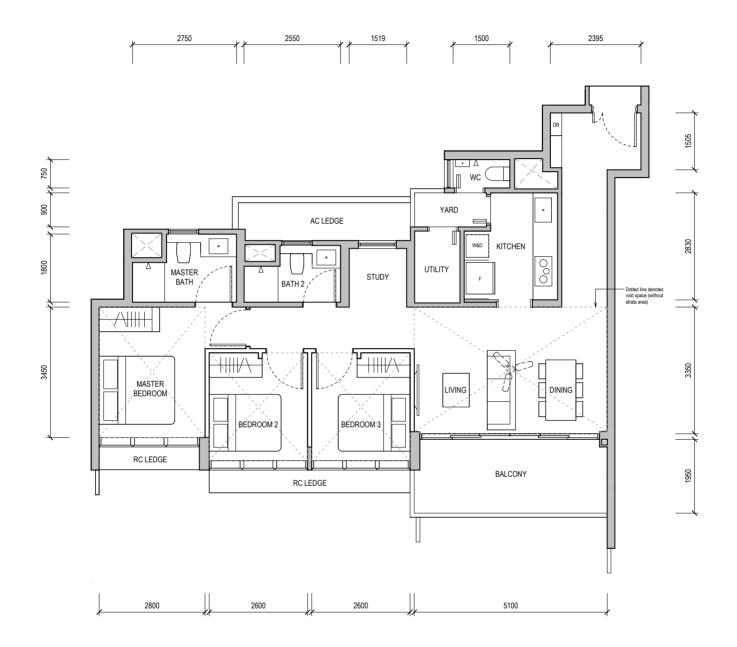
REINFORCED CONCRETE LEDGE (EXCLUDED FROM STRATA AREA)

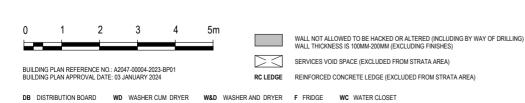
SERVICES VOID SPACE (EXCLUDED FROM STRATA AREA)

DB DISTRIBUTION BOARD WD WASHER CUM DRYER W&D WASHER AND DRYER F FRIDGE WC WATER CLOSET

TYPE C5P 104 sqm / 1,119 sqft

Block 38 #17-18





ENTORMUS 38 TO CHU KANG ROAD N

KEYPLAN

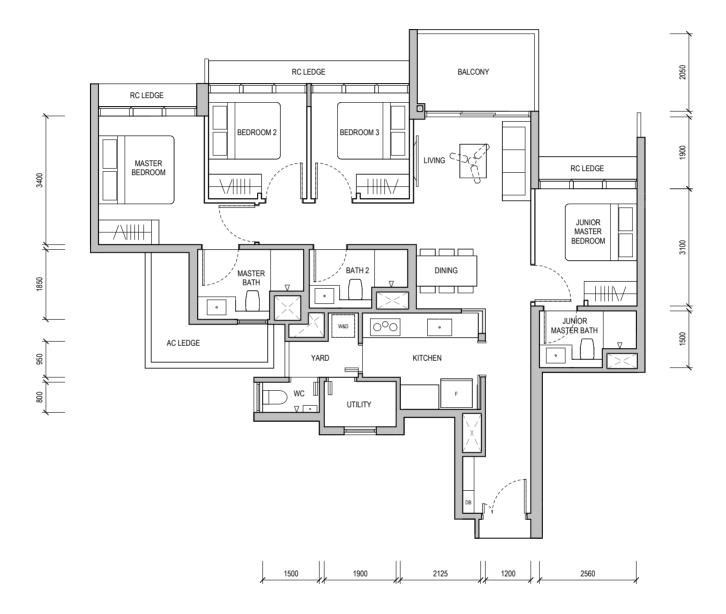
AREA INCLUDES AIR-CON (AC) LEDGE, BALCONY AND PRIVATE ENCLOSED SPACE (PES) WHERE APPLICABLE: PLEASE REFER TO THE KEYPLAN FOR ORIENTATION. ALL PLANS ARE SUBJECT TO CHANGE AS MAY BE REQUIRED OR APPROVED BY THE RELEVANT AUTHORITIES. FLOOR PLAN MEASUREMENTS ARE APPROXIMATE AND ARE SUBJECT TO FINAL SURVEY. CEILING FAN IS PROVIDED BY DEFAULT UNLESS OPTED OUT BY PURCHASER. THE BALCONY AND PES SHALL NOT BE ENCLOSED UNLESS WITH THE APPROVED BALCONY SCREEN.

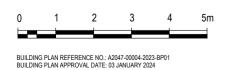
TYPE D1

112 sqm / 1,206 sqft

Block 36 #02-12





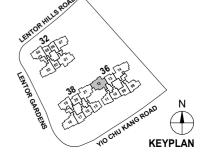


WALL NOT ALLOWED TO BE HACKED OR ALTERED (INCLUDING BY WAY OF DRILLING)
WALL THICKNESS IS 100MM-200MM (EXCLUDING FINISHES)

REINFORCED CONCRETE LEDGE (EXCLUDED FROM STRATA AREA)

SERVICES VOID SPACE (EXCLUDED FROM STRATA AREA)

DB DISTRIBUTION BOARD WD WASHER CUM DRYER W&D WASHER AND DRYER F FRIDGE WC WATER CLOSET

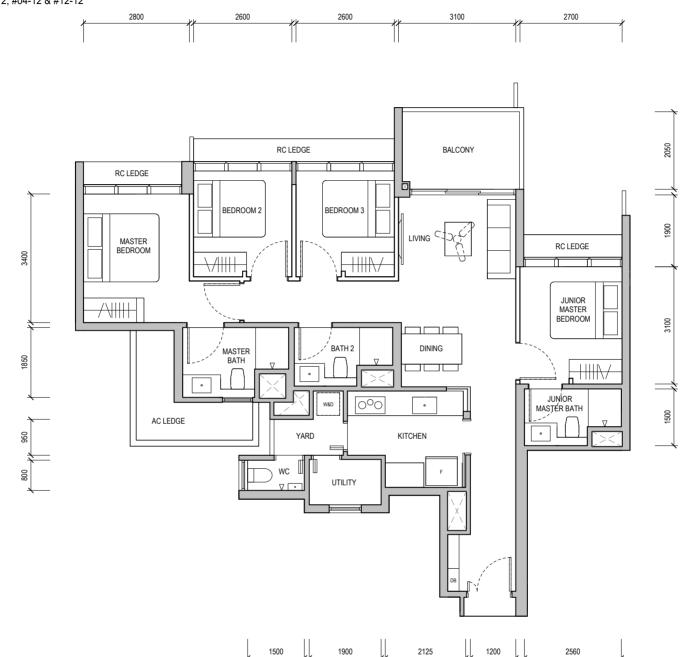


TYPE D1

112 sqm / 1,206 sqft

Block 36

#03-12, #04-12 & #12-12



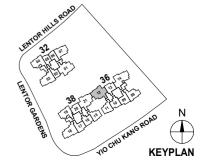


WALL NOT ALLOWED TO BE HACKED OR ALTERED (INCLUDING BY WAY OF DRILLING)
WALL THICKNESS IS 100MM-200MM (EXCLUDING FINISHES)

REINFORCED CONCRETE LEDGE (EXCLUDED FROM STRATA AREA)

SERVICES VOID SPACE (EXCLUDED FROM STRATA AREA)

DB DISTRIBUTION BOARD WD WASHER CUM DRYER W&D WASHER AND DRYER F FRIDGE WC WATER CLOSET

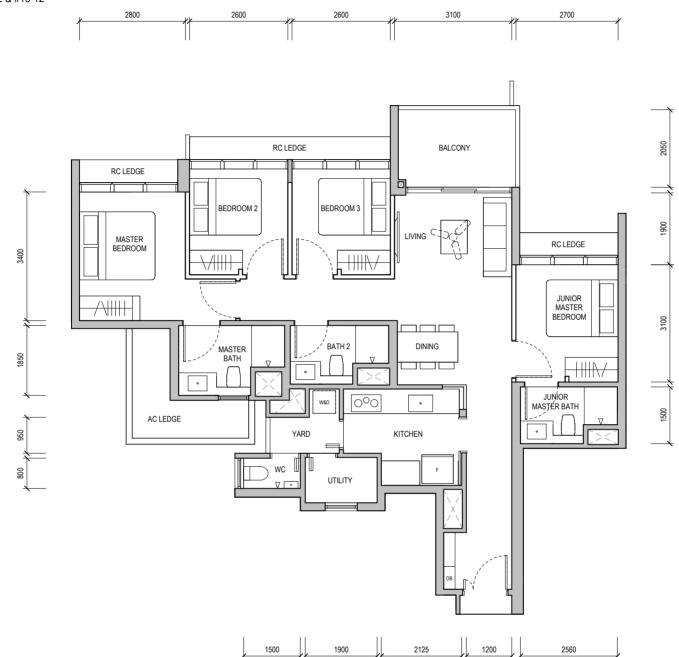



TYPE D1

112 sqm / 1,206 sqft

Block 36

#05-12 & #13-12



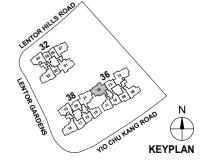


WALL NOT ALLOWED TO BE HACKED OR ALTERED (INCLUDING BY WAY OF DRILLING) WALL THICKNESS IS 100MM-200MM (EXCLUDING FINISHES)

SERVICES VOID SPACE (EXCLUDED FROM STRATA AREA)

RC LEDGE REINFORCED CONCRETE LEDGE (EXCLUDED FROM STRATA AREA)

DB DISTRIBUTION BOARD WD WASHER CUM DRYER W&D WASHER AND DRYER F FRIDGE WC WATER CLOSET

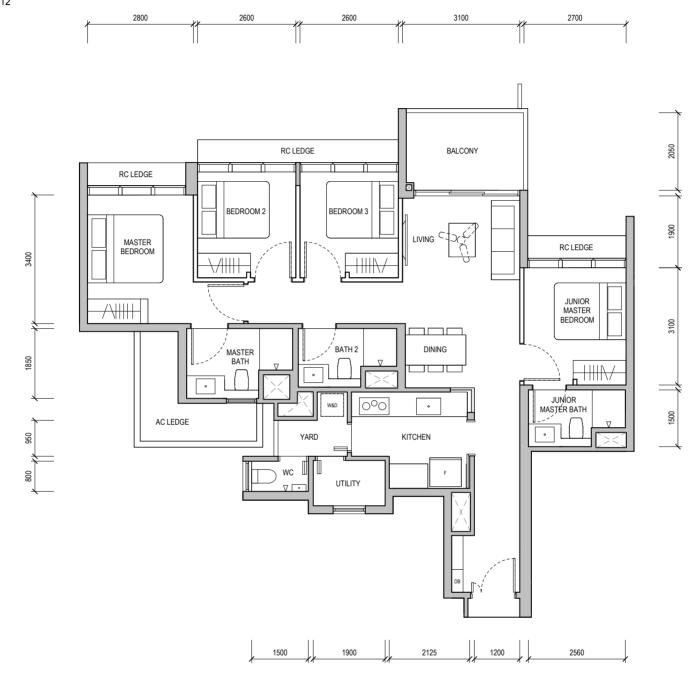



TYPE D1

112 sqm / 1,206 sqft

Block 36

#06-12





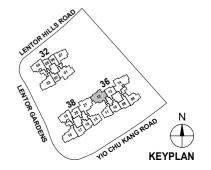
WALL NOT ALLOWED TO BE HACKED OR ALTERED (INCLUDING BY WAY OF DRILLING) WALL THICKNESS IS 100MM-200MM (EXCLUDING FINISHES)

REINFORCED CONCRETE LEDGE (EXCLUDED FROM STRATA AREA)

SERVICES VOID SPACE (EXCLUDED FROM STRATA AREA)

DB DISTRIBUTION BOARD W&D WASHER AND DRYER F FRIDGE WD WASHER CUM DRYER

WC WATER CLOSET

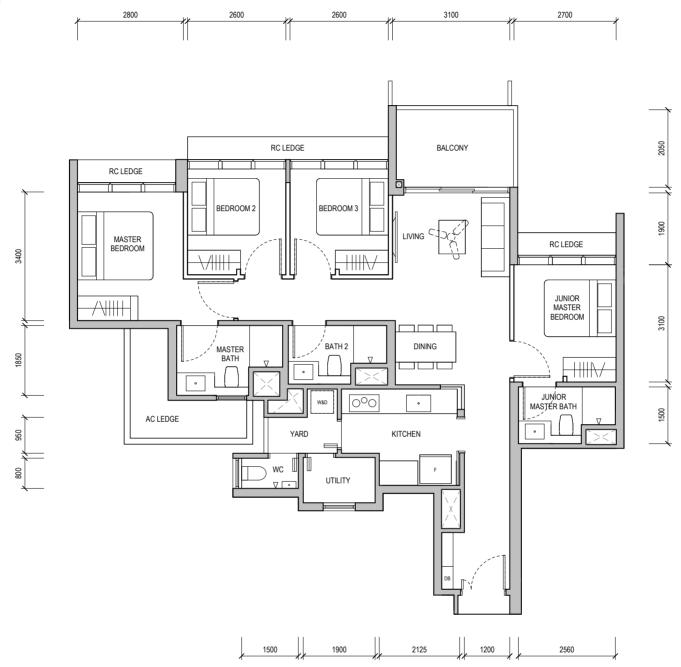


TYPE D1

112 sqm / 1,206 sqft

Block 36

#07-12





WALL NOT ALLOWED TO BE HACKED OR ALTERED (INCLUDING BY WAY OF DRILLING) WALL THICKNESS IS 100MM-200MM (EXCLUDING FINISHES)



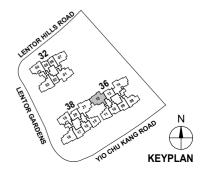
SERVICES VOID SPACE (EXCLUDED FROM STRATA AREA)

REINFORCED CONCRETE LEDGE (EXCLUDED FROM STRATA AREA)

DB DISTRIBUTION BOARD

WD WASHER CUM DRYER

W&D WASHER AND DRYER F FRIDGE

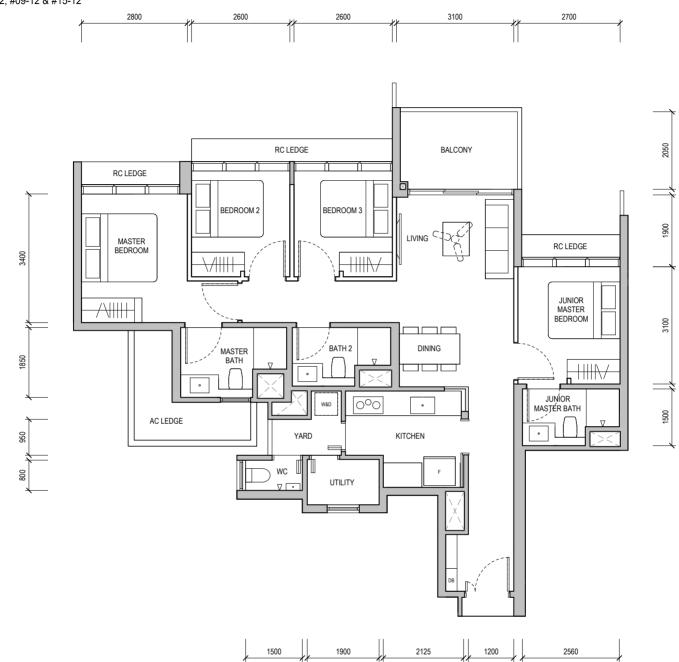


TYPE D1

112 sqm / 1,206 sqft

Block 36

#08-12, #09-12 & #15-12



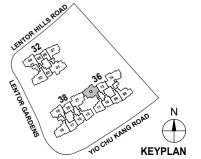


WALL NOT ALLOWED TO BE HACKED OR ALTERED (INCLUDING BY WAY OF DRILLING) WALL THICKNESS IS 100MM-200MM (EXCLUDING FINISHES)

REINFORCED CONCRETE LEDGE (EXCLUDED FROM STRATA AREA)

SERVICES VOID SPACE (EXCLUDED FROM STRATA AREA)

DB DISTRIBUTION BOARD WD WASHER CUM DRYER W&D WASHER AND DRYER F FRIDGE WC WATER CLOSET

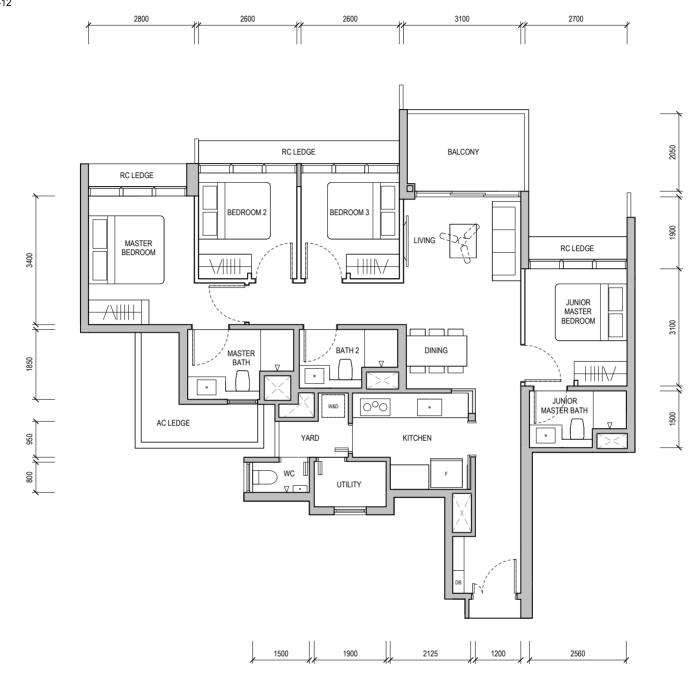



TYPE D1

112 sqm / 1,206 sqft

Block 36

#10-12





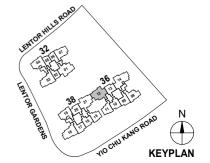
WALL NOT ALLOWED TO BE HACKED OR ALTERED (INCLUDING BY WAY OF DRILLING) WALL THICKNESS IS 100MM-200MM (EXCLUDING FINISHES)

REINFORCED CONCRETE LEDGE (EXCLUDED FROM STRATA AREA)

SERVICES VOID SPACE (EXCLUDED FROM STRATA AREA)

DB DISTRIBUTION BOARD W&D WASHER AND DRYER F FRIDGE WD WASHER CUM DRYER

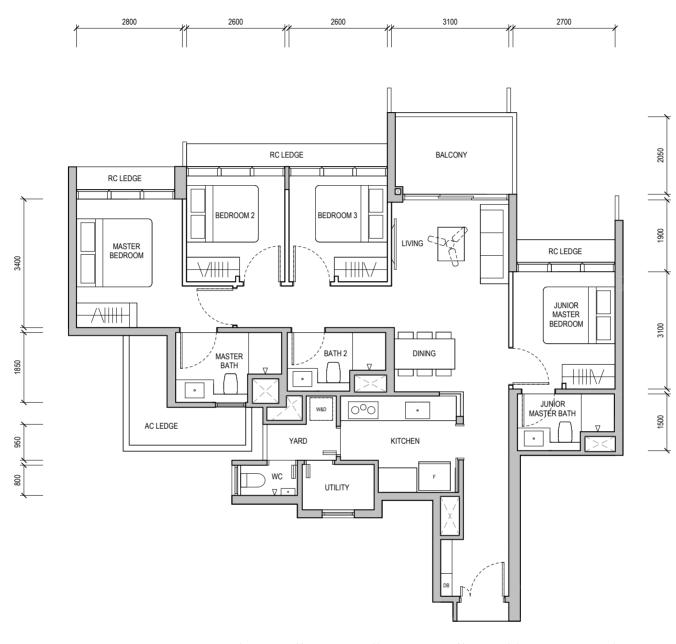
WC WATER CLOSET

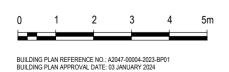


TYPE D1

112 sqm / 1,206 sqft

Block 36 #11-12





WALL NOT ALLOWED TO BE HACKED OR ALTERED (INCLUDING BY WAY OF DRILLING)
WALL THICKNESS IS 100MM-200MM (EXCLUDING FINISHES)

REINFORCED CONCRETE LEDGE (EXCLUDED FROM STRATA AREA)

1900

2125

1200

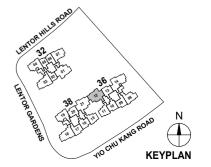
2560

SERVICES VOID SPACE (EXCLUDED FROM STRATA AREA)

DB DISTRIBUTION BOARD WD WASHER CUM DRYER W&D WASHER AND DRYER F FRIDGE WC WATER CLOSE

W&D WASHER AND DRYER F FRIDGE WC WATER CLOSET

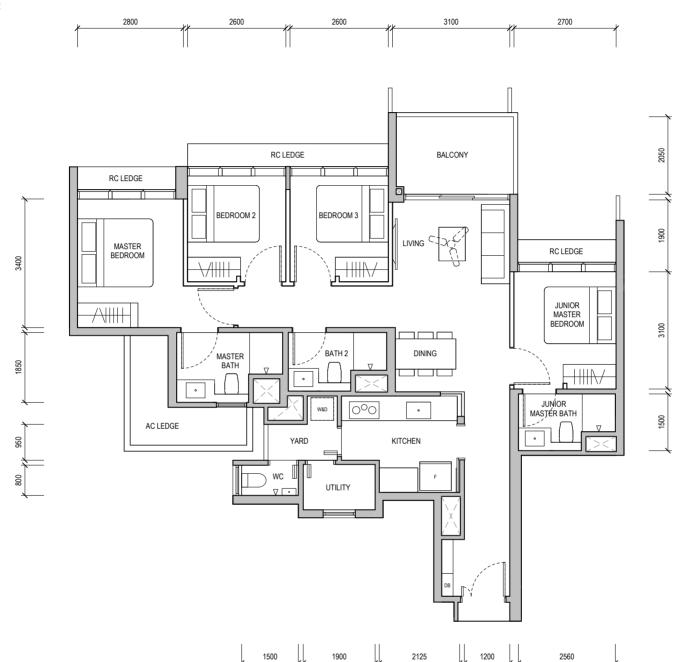
1500




TYPE D1

112 sqm / 1,206 sqft

Block 36 #16-12



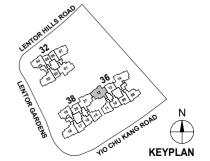


WALL NOT ALLOWED TO BE HACKED OR ALTERED (INCLUDING BY WAY OF DRILLING)
WALL THICKNESS IS 100MM-200MM (EXCLUDING FINISHES)

SERVICES VOID SPACE (EXCLUDED FROM STRATA AREA)

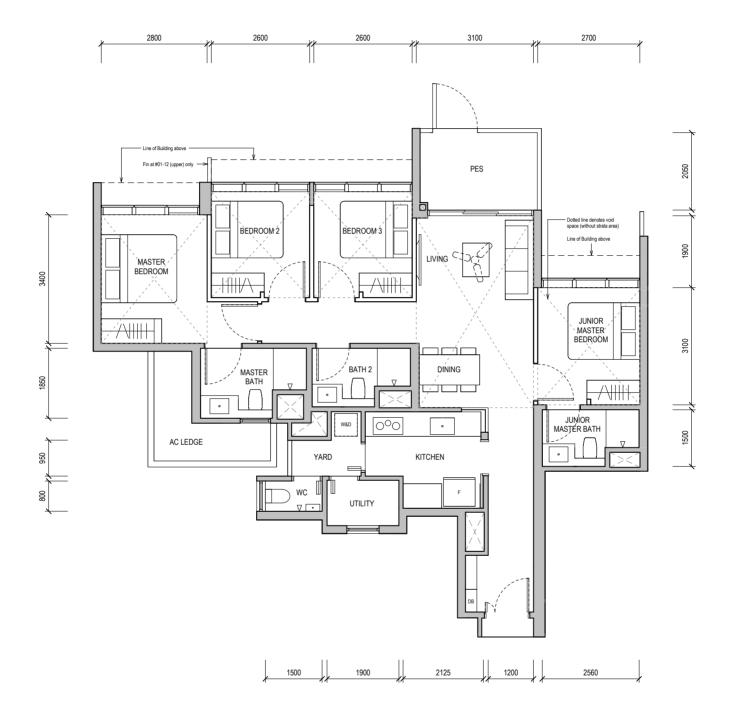
REINFORCED CONCRETE LEDGE (EXCLUDED FROM STRATA AREA)

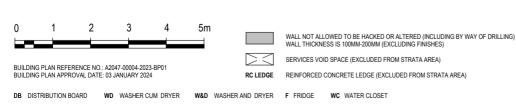
DB DISTRIBUTION BOARD WD WASHER CUM DRYER W&D WASHER AND DRYER F FRIDGE WC WATER CLOSET

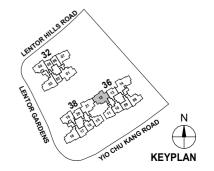


TYPE D1 (PES) 112 sqm / 1,206 sqft

Block 36 #01-12





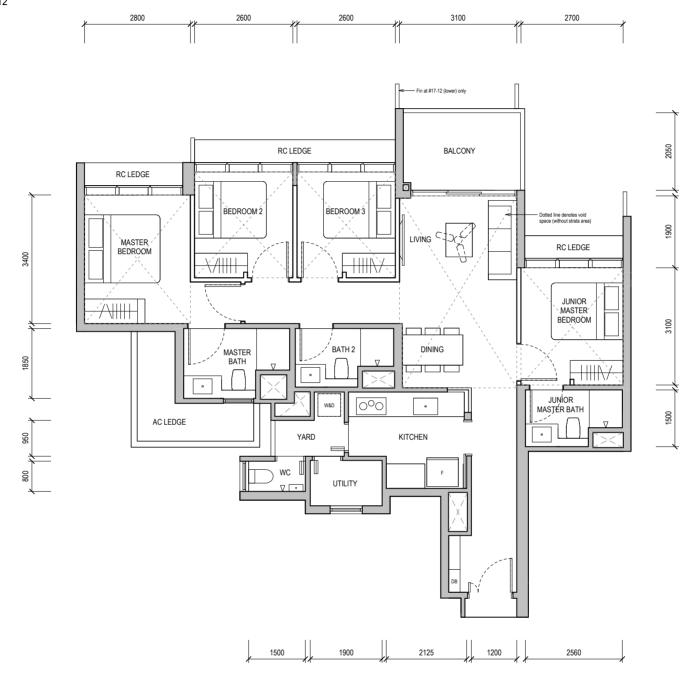



TYPE D1

112 sqm / 1,206 sqft

Block 36

#17-12





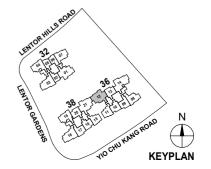
WALL NOT ALLOWED TO BE HACKED OR ALTERED (INCLUDING BY WAY OF DRILLING) WALL THICKNESS IS 100MM-200MM (EXCLUDING FINISHES)

SERVICES VOID SPACE (EXCLUDED FROM STRATA AREA)

REINFORCED CONCRETE LEDGE (EXCLUDED FROM STRATA AREA)

DB DISTRIBUTION BOARD W&D WASHER AND DRYER F FRIDGE WD WASHER CUM DRYER

WC WATER CLOSET

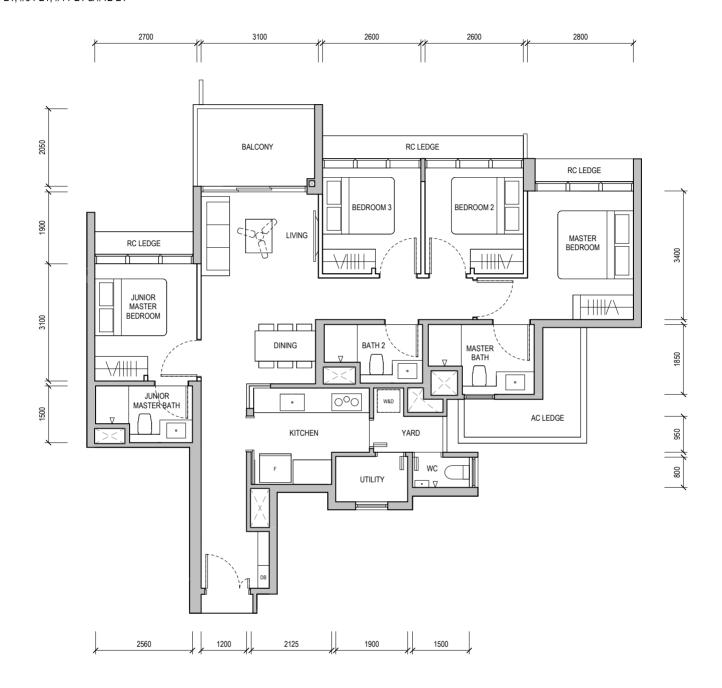


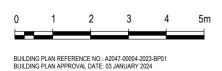
TYPE D1

112 sqm / 1,206 sqft

Block 38

#03-21, #04-21, #11-21 & #12-21



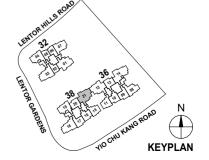


WALL NOT ALLOWED TO BE HACKED OR ALTERED (INCLUDING BY WAY OF DRILLING) WALL THICKNESS IS 100MM-200MM (EXCLUDING FINISHES)

SERVICES VOID SPACE (EXCLUDED FROM STRATA AREA)

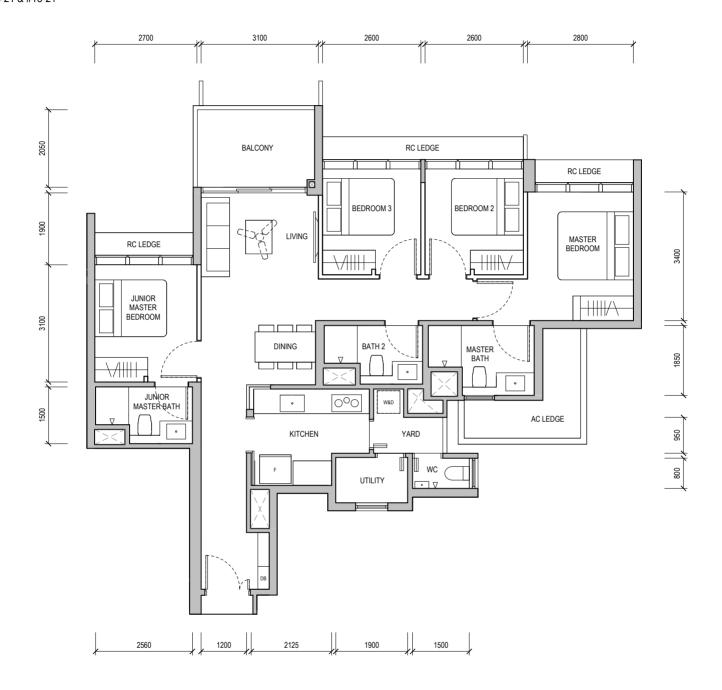
REINFORCED CONCRETE LEDGE (EXCLUDED FROM STRATA AREA)

DB DISTRIBUTION BOARD WD WASHER CUM DRYER W&D WASHER AND DRYER F FRIDGE WC WATER CLOSET



TYPE D1 112 sqm / 1,206 sqft

Block 38 #05-21 & #13-21



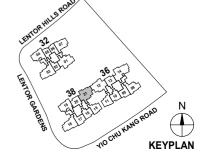


WALL NOT ALLOWED TO BE HACKED OR ALTERED (INCLUDING BY WAY OF DRILLING) WALL THICKNESS IS 100MM-200MM (EXCLUDING FINISHES)

SERVICES VOID SPACE (EXCLUDED FROM STRATA AREA)

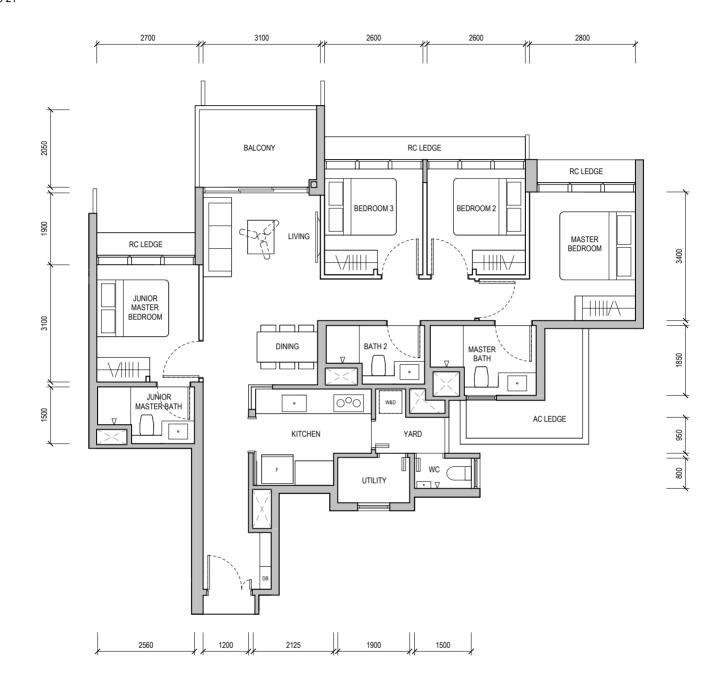
REINFORCED CONCRETE LEDGE (EXCLUDED FROM STRATA AREA)


DB DISTRIBUTION BOARD WD WASHER CUM DRYER W&D WASHER AND DRYER F FRIDGE WC WATER CLOSET



TYPE D1 112 sqm / 1,206 sqft

Block 38 #06-21



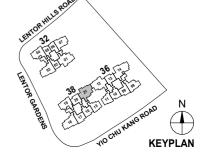


WALL NOT ALLOWED TO BE HACKED OR ALTERED (INCLUDING BY WAY OF DRILLING)
WALL THICKNESS IS 100MM-200MM (EXCLUDING FINISHES)

SERVICES VOID SPACE (EXCLUDED FROM STRATA AREA)

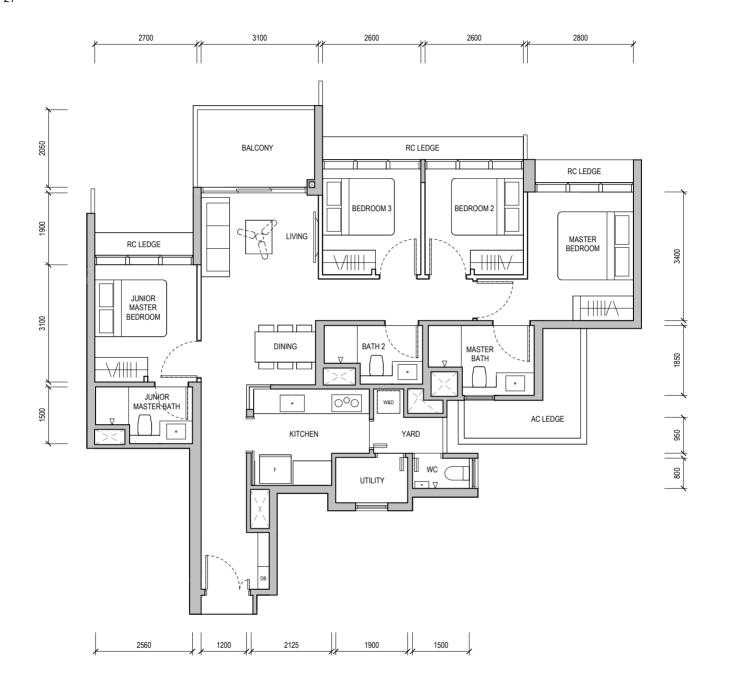
REINFORCED CONCRETE LEDGE (EXCLUDED FROM STRATA AREA)

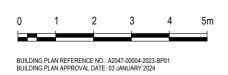
DB DISTRIBUTION BOARD WD WASHER CUM DRYER W&D WASHER AND DRYER F FRIDGE WC WATER CLOSET



TYPE D1 112 sqm / 1,206 sqft

Block 38 #07-21



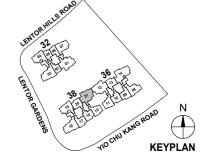


WALL NOT ALLOWED TO BE HACKED OR ALTERED (INCLUDING BY WAY OF DRILLING)
WALL THICKNESS IS 100MM-200MM (EXCLUDING FINISHES)

REINFORCED CONCRETE LEDGE (EXCLUDED FROM STRATA AREA)

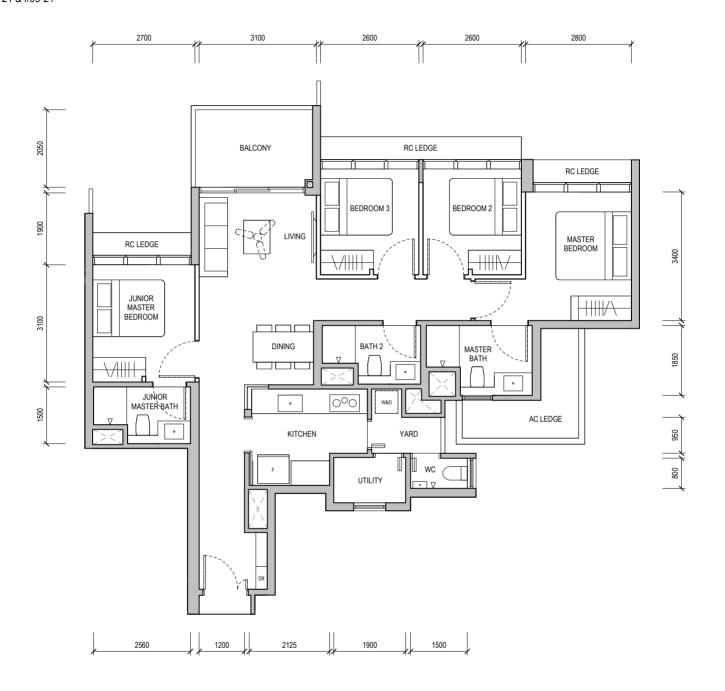
SERVICES VOID SPACE (EXCLUDED FROM STRATA AREA)

DB DISTRIBUTION BOARD WD WASHER CUM DRYER W&D WASHER AND DRYER F FRIDGE WC WATER CLOSET



TYPE D1 112 sqm / 1,206 sqft

Block 38 #08-21 & #09-21





WALI

WALL NOT ALLOWED TO BE HACKED OR ALTERED (INCLUDING BY WAY OF DRILLING) WALL THICKNESS IS 100MM-200MM (EXCLUDING FINISHES)



SERVICES VOID SPACE (EXCLUDED FROM STRATA AREA)

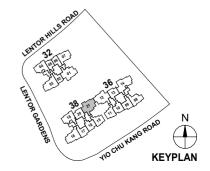
REINFORCED CONCRETE LEDGE (EXCLUDED FROM STRATA AREA)

DB DISTRIBUTION BOARD

WD WASHER CUM DRYER

W&D WASHER AND DRYER F FRIDGE

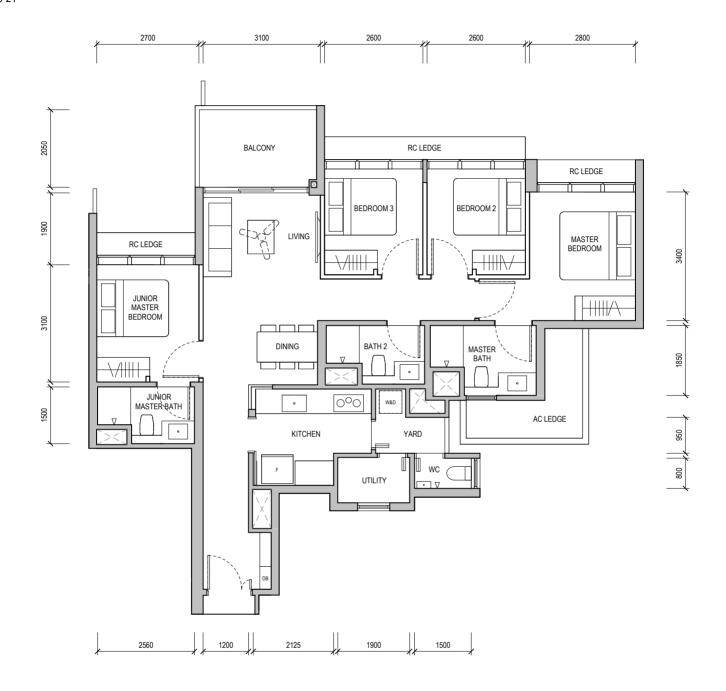
FRIDGE WC WATER CLOSET




AREA INCLUDES AIR-CON (AC) LEDGE, BALCONY AND PRIVATE ENCLOSED SPACE (PES) WHERE APPLICABLE: PLEASE REFER TO THE KEYPLAN FOR ORIENTATION. ALL PLANS ARE SUBJECT TO CHANGE AS MAY BE REQUIRED OR APPROVED BY THE RELEVANT AUTHORITIES. FLOOR PLAN MEASUREMENTS ARE APPROXIMATE AND ARE SUBJECT TO FINAL SURVEY. CEILING FAN IS PROVIDED BY DEFAULT UNLESS OPTED OUT BY PURCHASER. THE BALCONY AND PES SHALL NOT BE ENCLOSED UNLESS WITH THE APPROVED BALCONY SCREEN.

TYPE D1 112 sqm / 1,206 sqft

Block 38 #10-21



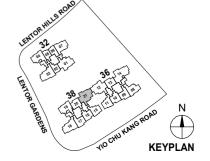


WALL NOT ALLOWED TO BE HACKED OR ALTERED (INCLUDING BY WAY OF DRILLING) WALL THICKNESS IS 100MM-200MM (EXCLUDING FINISHES)

SERVICES VOID SPACE (EXCLUDED FROM STRATA AREA)

RC LEDGE REINFORCED CONCRETE LEDGE (EXCLUDED FROM STRATA AREA)

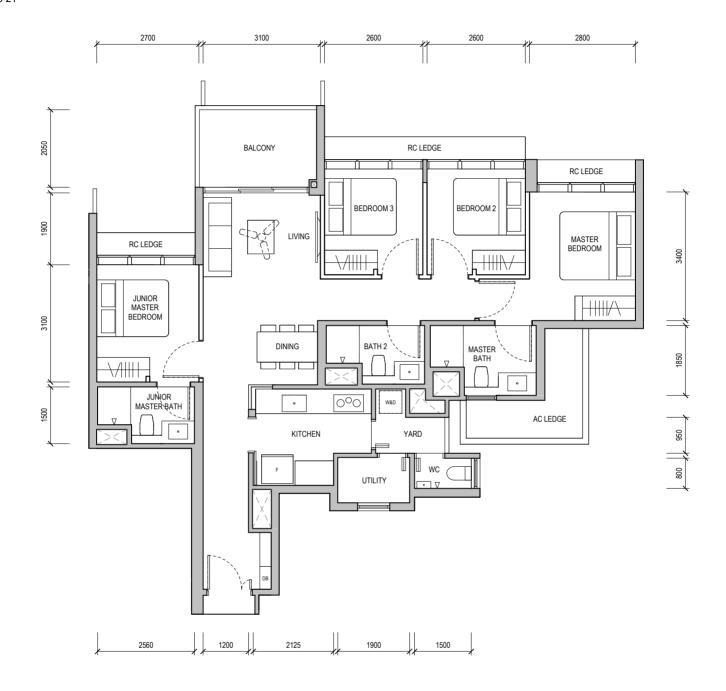
DB DISTRIBUTION BOARD WD WASHER CUM DRYER W&D WASHER AND DRYER F FRIDGE WC WATER CLOSET




TYPE D1

Block 38 #15-21

112 sqm / 1,206 sqft



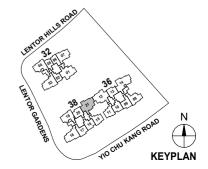


WALL NOT ALLOWED TO BE HACKED OR ALTERED (INCLUDING BY WAY OF DRILLING) WALL THICKNESS IS 100MM-200MM (EXCLUDING FINISHES)

REINFORCED CONCRETE LEDGE (EXCLUDED FROM STRATA AREA) RC LEDGE

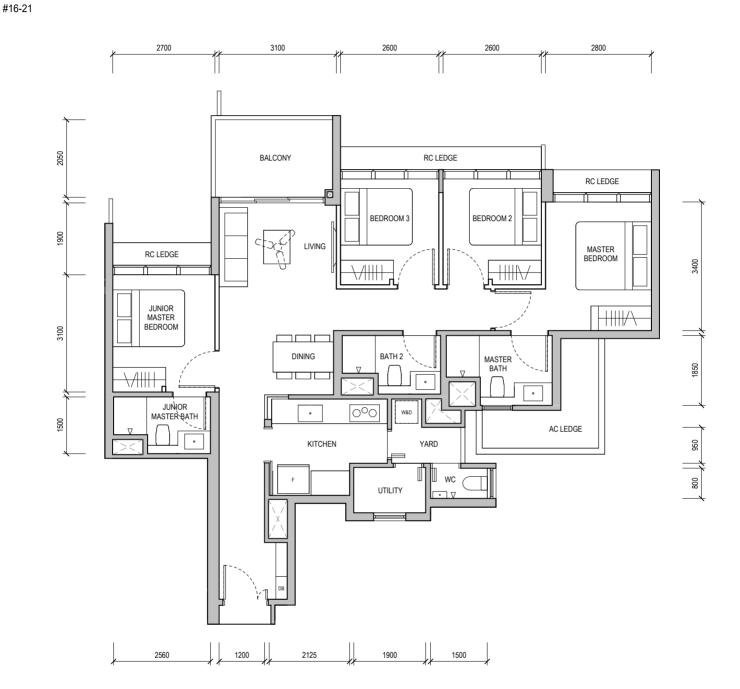
SERVICES VOID SPACE (EXCLUDED FROM STRATA AREA)

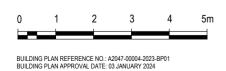
DB DISTRIBUTION BOARD WD WASHER CUM DRYER W&D WASHER AND DRYER F FRIDGE



TYPE D1 112 sqm / 1,206 sqft

Block 38






WALL NOT ALLOWED TO BE HACKED OR ALTERED (INCLUDING BY WAY OF DRILLING) WALL THICKNESS IS 100MM-200MM (EXCLUDING FINISHES)

SERVICES VOID SPACE (EXCLUDED FROM STRATA AREA)

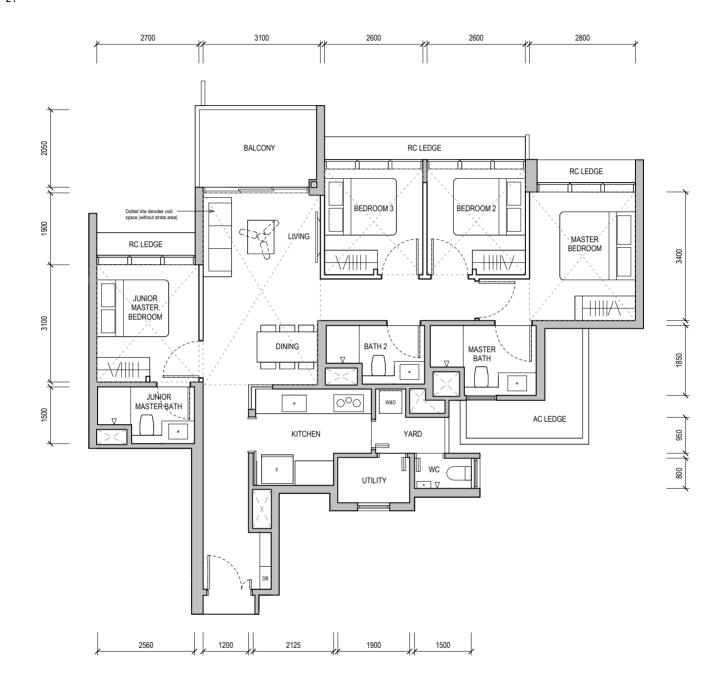
RC LEDGE REINFORCED CONCRETE LEDGE (EXCLUDED FROM STRATA AREA)

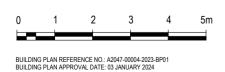
DB DISTRIBUTION BOARD WD WASHER CUM DRYER W&D WASHER AND DRYER F FRIDGE WC WATER CLOSET



TYPE D1 112 sqm / 1,206 sqft

Block 38 #17-21





WALL NOT ALLOWED TO BE HACKED OR ALTERED (INCLUDING BY WAY OF DRILLING) WALL THICKNESS IS 100MM-200MM (EXCLUDING FINISHES)



SERVICES VOID SPACE (EXCLUDED FROM STRATA AREA)

REINFORCED CONCRETE LEDGE (EXCLUDED FROM STRATA AREA)

DB DISTRIBUTION BOARD

WD WASHER CUM DRYER

W&D WASHER AND DRYER F FRIDGE

